


ACCURANGE® CURRENT TRANSFORMERS

CLC-S High accuracy current transformer



The CLC-S current transformer is primarily used for high current metering on low voltage systems and delivers savings through high accuracy and reduced inventory.

Product features

- · 600 volt, indoor or outdoor
- 10 kV BIL, 60 Hertz
- 0.15% accuracy from 1% nominal current through rating factor
- · Available with window or primary bar

Application

The CLC-S is primarily used for high current metering on low voltage systems and is available in single or dual ratios. This current transformer can be used with uninsulated bus bar or cable up to 600 volts, or with insulated primary conductors at higher voltages. For example, a single 2000:5 ratio unit with a rating factor of 2.5 will meter at 0.15% accuracy from 20 A - 5000 A for extended range metering.

Extended range metering

AccuRange current transformers deliver high accuracy and stable performance over a wide load swing, making them a great fit for variable load applications. Accuracy is guaranteed to be 0.15% from 1% of nominal current through rating factor. These units deliver savings through improved accuracy metering and reduced inventory.

Construction and insulation

The ring-type core and fully distributed winding are assembled to a glass-filled polypropylene window liner. The insulating material is permanently molded to the core and coil assembly, resulting in a compact unit with improved mechanical, thermal, and dielectric characteristics.

Primary

A large 5.5" (140 mm) window allows for multiple primary conductors. Optional Micarta® window plates are available to change the window opening to a cruciform configuration for direct bus bar sleeve mounting. Primary bar assemblies are available for converting the CLC to a bar-type unit.

Secondary terminals and cover

The CLC-S is supplied with embedded compression-type secondary terminals, a short circuit device, and a clear, rectangular snap-on cover suitable for locking with a meter seal. This clear plastic cover allows a visual check of connections and is keyed to ensure the shorting clip is across the terminals when no wires are connected. This safety feature avoids dangerous voltages across the secondary terminals if the primary is energized. Terminals accomodate #14-6 wire and can also serve as a post-type connector by looping wire under the screw head.

Mounting

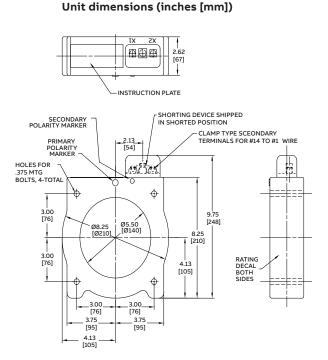
An optional one-piece base or set of four mounting feet are available and constructed of corrosion-resistant aluminum. The CLC-S may also be secured to a wall panel or bracket by using mounting holes in the transformer body.

Test reports

Test reports are stored electronically and can be e-mailed in various formats at the time of shipment.

Standards

This unit meets or exceeds all requirements of IEEE C57.13-2016 and can be tested to other standards as requested.

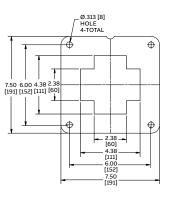


Primary ampere rating	Rating factor		Metering	
	30° C	55° C	accuracy	Style number
1500	3.0	2.5	0.15S B-0.9	923A533G02
2000	2.5	1.75	0.15S B-0.9	923A533G01

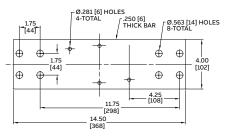
Approximate weight: 11 lbs.

Style number	
9628A05G20	
9628A05G21	
9628A05G22	
9628A05G26	

Optional accessories (inches [mm])

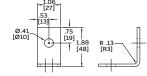


Window plate

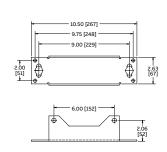


Bar assembly





Four-piece mounting feet



One-piece base

ABB Inc. 3022 NC 43 North Pinetops, NC 27864 Phone: +1 252 827 3212

We reserve the right to make technical changes or modify the contents of this document without prior notice. With regard to purchase orders, the agreed particulars shall prevail. ABB does not accept any responsibility whatsoever for potential errors or possible lack of information in this document. We reserve all rights in this document and in the subject matter and illustrations contained therein. Any reproduction, disclosure to third parties or utilization of its contents – in whole or in parts – is forbidden without prior written consent of ABB Inc. Copyright© 2019 ABB All rights reserved