MEDMASTER™

Behavioral Healthcare Luminaires

MMAC SERIES - LED

PRODUCT FEATURES:

- » Surface, recessed grid or recessed flange mount 1'×4', 2'×2', 2'×4'
- » Center diffuser provides direct/indirect ambient lighting
- » Heavy-duty one-piece TIG and spot welded housing
- » Doorframe with Polycarbonate lens secured with Torx[®] fasteners for security
- » Ligature resistant construction

SPECIFICATIONS

HOUSING: Die-formed prime grade material as specified – see Ordering Information. TIG and spot welded construction.

DOOR: One-piece die-formed prime grade material as specified – see Ordering Information. Doorframe supported to housing with two aircraft cables. Corners continuously seam welded and smooth with no post grinding (TIG).

PROJECT INFORMATION

Job Name

Fixture Type

Catalog Number.

Approved by

FINISH: TGIC polyester powder coat - 5-stage pre-treatment. Salt spray test: 1,000 hours; Reflectance: 92%. Optional antimicrobial finish.

OPTICS: Extruded high-efficiency frosted DR acrylic inner diffuser. Clear impact-resistant polycarbonate outer lens as specified—see Ordering Information.

GASKET: Closed cell silicone gasket seals door to housing.

FASTENERS: Torx® head with center pin hardened security screws. Fully recessed.

ELECTRICAL: Available 3000K, 3500K, 4000K and 5000K color temperatures, 82 CRI. 120-277VAC, or 347VAC 50/60Hz electrical input with serviceable high power factor electronic, constant-current driver (<20% THD, >0.95 PF). Standard 0-10V dimming with 1-100% range and dim-to-dark capabilities (non dim-to-dark with 347V); 330μA maximum source current. Optional LVC and LVCD provides a low-voltage patient interface, controlling the lamp source and optional night light with (LVCD) and without (LVC) dimming control.

SENSOR & CONTROLS: Optional sensor available with compatible third party controls. To see the full list of compatible controls, click here.

INSTALLATION: <u>SURFACE MOUNT</u>: Four .312" diameter holes. <u>GRID MOUNT</u>: Designed for 1" and 1.5" grid. (Housing includes hanging brackets to secure housing with wire to super structure). <u>FLANGE MOUNT</u>; Yoke mounting hardware & brackets included. Install Frame and Plaster Frames both positively locates yoke brackets within ceiling opening assures alignment of fixture. Install frame has no need for drywall backing; backing is supplied on the frame brackets.

WARRANTY: Limited five (5) year warranty.

LISTINGS: Luminaire is certified to UL Standards by Intertek Testing Laboratory for Wet Locations and non-IC recessed installations. ETL certified IP65 per IEC 60598. NSF2 Splash/Non-Food Zone. Ligature resistant construction.











ORDERING INFORMATION (Ex: MMAC24-F-0/0-9-FA-90L40K-DCC-DV-FS) Model Mounting Door/Housing Driver Type Voltage Outer Lens Diffuser Type Lamp Type Options Accessory Diffuser Type **Driver Type** Model DCC 0-10V Dimming Constant Current MMAC14 1'×4 Frosted Acrylic MMAC22 2'×2' CAP[▲] Clear Acrylic with Perforated Insert MMAC24 2'x4 Input Voltage 120-277VAC, 50/60Hz **Lamp Type** DV **Mounting Options** 347 347VAC, 60Hz 45L30K 45 Watt 3000K LED Flange 45L35K 45 Watt 3500K LED Surface Options 45L40K 45 Watt 4000K LED Antimicrobial Finish on exposed surfaces G Grid (1" and 1.5") AMF 45L50K 45 Watt 5000K LED IFI* 10W LED Emergency Battery Pack (n/a in combination with LVC or LVCD on 2x2 fixture) **Door/Housing Material** 14-Ga CRS (Painted) NIW^ 2700K White LED Night Light **45L30K** 45 Watt 3000K LED 16-Ga CRS (Painted) NLA^ Amber LED Night Light 18-Ga CRS (Painted) (n/a as Door Material) 45L35K 45 Watt 3500K LED Fuse & Holder FS IVC* Low Voltage Controller (Click here for specifications) 18-Ga SS (Brushed) (n/a as Door Material) 45L40K 45 Watt 4000K LED В 18-Ga SS (Painted) (n/a as Door Material) 45L50K 45 Watt 5000K LED LVCD* Low Voltage Controller with Dimming (Click here for specifications) 14-Ga SS (Painted) T-Bar Clips (Grid Mount only) TC 4 16-Ga SS (Painted) 14-Ga SS (Brushed) 45L30K 45 Watt 3000K LED Accessory 16-Ga SS (Brushed) 45L35K 45 Watt 3500K LED Install Frame (Flange only; add .375 to each Ceiling Cutout dimension) IF 45L40K 45 Watt 4000K LED 45L50K 45 Watt 5000K LED Outer Lens Type .187" Clear Polycarbonate 67L30K 67 Watt 3000K LED * n/a with 347V .250" Clear Polycarbonate 67L35K 67 Watt 3500K LED ^ n/a with 1x4 size or 347V .375" Clear Polycarbonate 67L40K 67 Watt 4000K LED ▲ Selection results in significant reduction in lighting performance 67L50K 67 Watt 5000K LED 90L30K 90 Watt 3000K LED 90L35K 90 Watt 3500K LED ACCESSORIES ORDERED SEPARATELY 90L40K 90 Watt 4000K LED Low Voltage Wall Switch (Click here for Specifications) 90L50K 90 Watt 5000K LED



MEDMASTER™

Behavioral Healthcare Luminaires

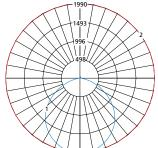
MMAC SERIES - LED

PERFORMANCE

Model	Optic		Lamp	Initial Delivered Lumens, By Lamp Color				Efficacy	Input Power	Estd. L70 LED Life
	Diffuser Type	Outer Lens	Power	30K	35K	40K	50K	(lm/W)	(W)	(hrs)
MMAC14	FA	7	45L	3,921	4,042	4,180	4,466	80 - 91	49	80,000
		9	45L	3,928	4,049	4,187	4,474	80 - 91	49	80,000
		В	45L	3,749	3,865	3,997	4,270	77 - 87	49	80,000
MMAC22	FA	7	45L	4,007	4,131	4,272	4,564	82 - 93	49	80,000
		9	45L	4,014	4,138	4,280	4,572	82 - 93	49	80,000
		В	45L	3,832	3,950	4,085	4,364	78 - 89	49	80,000
MMAC24	FA	7	45L	5,027	5,182	5,359	5,726	103 - 117	49	80,000
			67L	7,648	7,884	8,153	8,711	106 - 121	72	80,000
			90L	9,827	10,131	10,477	11,193	102 - 116	97	80,000
		9	45L	5,036	5,192	5,369	5,736	103 - 117	49	80,000
			67L	7,662	7,899	8,168	8,727	106 - 121	72	80,000
			90L	9,845	10,150	10,496	11,214	102 - 116	97	80,000
		В	45L	4,807	4,956	5,125	5,476	98 - 112	49	80,000
			67L	7,314	7,540	7,797	8,330	102 - 116	72	80,000
			90L	9,398	9,688	10,019	10,704	97 - 111	97	80,000

Displayed information is for type 'FA' diffuser. Apply 0.52 derating factor to provided output values for 'CAP' diffuser option. Photometry tested to the IESNA LM-79-08 standard by an ILAC/ISO17025 accredited laboratory. For photometric data, please go to www.kenall.com

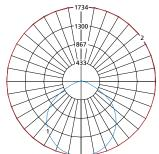
Model: MMAC14-x-y-z-9-FA-45L40K-DCC-120



 $Maximum\ Candela = 1990\ Located\ At\ Horizontal\ Angle = 75, Vertical\ Angle = 2.5$

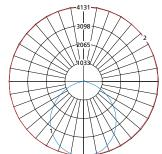
- 1 Vertical Plane Through Horizontal Angles (75-255) (Through Max. Cd.)
 2 Horizontal Cone Through Vertical Angle (2.5) (Through Max. Cd.)

Model: MMAC22-x-y-z-9-FA-45L40K-DCC-120



- 1 Vertical Plane Through Horizontal Angles (90-270) (Through Max. Cd.)
 2 Horizontal Cone Through Vertical Angle (2.5) (Through Max. Cd.)

Model: MMAC24-x-y-z-9-FA-90L40K-DCC-120



 $Maximum\ Candela = 4131\ Located\ At\ Horizontal\ Angle = 75, Vertical\ Angle = 2.5$

- 1 Vertical Plane Through Horizontal Angles (75-255) (Through Max. Cd.)
 2 Horizontal Cone Through Vertical Angle (2.5) (Through Max. Cd.)

MEDMASTER™

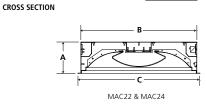
Behavioral Healthcare Luminaires

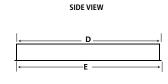
MMAC SERIES - LED

PERFORMANCE

GRID DIMENSIONAL DATA (IN INCHES) В D 1×4 10.60 11.75 46.60 47.75 5.56 6.10 22.60 23.75 22.60 6.10 23.75 46.60 47.75

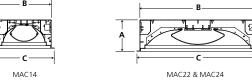




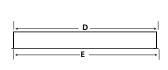


FLANGE MOUNT

GRID MOUNT

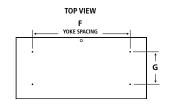


CROSS SECTION



SIDE VIEW

FLANGE DIMENSIONAL DATA (IN INCHES)											
				•	<u> </u>	F	G_				
1×4	5.56	10.60	11.75	46.60	47.75	30.00	5.25				
Recommended Ceiling Cutout: 10.88" × 46.88"											
2×2	6.10	22.60	23.75	22.60	23.75	12.00	12.00				
Recommended Ceiling Cutout: 22.88" × 22.88"											
2×4 Recommende					<u>47.75</u> 3"	30.00	12.00				



SURFACE MOUNT

