

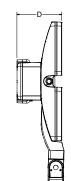


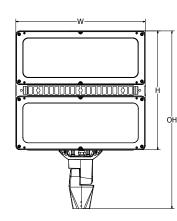




Specifications

(@45°): 4.2 ft2 EPA: (0.39 m^2) 8.5" Depth: (21.6 cm) 24.5" Width: (62.2 cm) 22.5" Height: (57.2 cm) Overall 33.7" Height: (85.6 cm) Weight: 82 lbs (IS mount) (37.2 kg)





Catalog Numbe

Notes

Туре

Introduction

The HLF LED Flood family offers maximum versatility for high output floodlighting design and renovation applications. HLF precision optics offer vast design capabilities while delivering significant energy savings and long life. The HLF2 delivers 50,000 to 106,000 lumens allowing it to replace 1000W and 1500W HID floodlights.

The HLF features an adjustable integral slipfitter that allows the luminaire to be mounted on a 2-3/8" OD tenon. Integral cover/wire box serves as an approved splice compartment allowing for fast, easy mounting and wiring without opening the electrical compartment. A steel yoke mount with water-tight SO cord is also available. All configurations are made in North America allowing for quick delivery.

Ordering Information

EXAMPLE: HLF2 LED P6 40K WFL MVOLT IS DDBXD

HLF2 LED					
Series	Performance package	Color temperature	Distribution	Voltage	Mounting
HLF2 LED	P1 P2 P3 P4 P5 P6	30K 3000 K 40K 4000 K 50K 5000 K	WFL Wide flood (7x7) MFL Medium flood (6x6) MNFL Medium narrow flood (68°) NFL Narrow flood (43°) SP Spot (29°) NSP Narrow Spot (18°)	MVOLT ¹ 120 ² 208 ² 240 ² 277 ² 347 ² 480 ²	Shipped included IS Integral slipfitter (fits 2-3/8" O.D. tenon) YKC64 Yoke with 4ft, 16-3 SO cord

Option				Finish (required)				
Shipp	Shipped installed		Shipped Separately (requires some field assembly) ⁶		Dark bronze			
PER7	Seven-wire receptacle only (controls ordered separate) ^{3,4}	UBV FV	Upper/bottom visor (universal) Full visor	DBLXD DNAXD	Black Natural aluminum			
SF	Single fuse (120, 277, 347V) ²	WG	Wire guard	DWHXD	White			
DF	Double fuse (208, 240, 480V) ²	VG	Vandal guard (polycarbonate)					
DMG	0-10V lead wires extended (no controls) ⁵		······					
CCE	Coastal Construction							



Ordering Information

Accessories

FTS CG6 (FINISH) U	Slipfitter for 2-3/8" to 2-7/8" OD tenons; mates with yoke mount (specify finish)
HLF2WG (FINISH) U	HLF2 wire guard (specificy finish) ⁵
HLF2FV (FINISH) U	HLF2 full visor (specificy finish) ⁵
HLF2UBV (FINISH) U	HLF2 upper/bottom visor (specificy finish) 5
HLF2VG (FINISH) U	HLF2 vandal guard (clear polycarbonate, specifiy finish for mounting brackets) ⁵
DSHORT SBK U	Shorting cap 7
DLL127F 1.5 JU	Photocell – SSL twist-lock (120-277V) 7
DLL347F 1.5 CUL JU	Photocell – SSL twist-lock (347V) 7
DLL480F 1.5 CUL JU	Photocell – SSL twist-lock (480V) 7

Mountings/External Shields/Accessories

NOTES

- 1. MVOLT driver operates on any line voltage from 120-277V.
- 2. Single fuse (SF) requires 120, 277 or 347 voltage option. Double fuse (DF) requires 208, 240 or 480 voltage option.
- 3. For units with a photocontrol receptacle, the mounting must be restricted to \pm 45° from horizontal aim per ANSI C136.10-2010.
- Compatible with standard twist-lock photocells for dusk to dawn operation or advanced control nodes that provide 0-10V dimming signals. Wire 4/Wire 5 wired to 4. dimming leads on driver. Wire6/Wire7 capped inside luminaire.
- 5. Not available with option PER7.
- Can be ordered separately as an accessory. Requires in-field assembly. Guards and 6.
- Visos limited to one accessory type installed on lens frame at any given time.
 Requires luminaire to be specified with PER7 option. Ordered and shipped as a separate line item from Acuity Brands Controls.

Accessories

Mountings



IS - Adjustable Slipfitter

(fits 2-3/8" O.D. tenon)



YKC64 - Yoke 4ft, 16-3 SO cord

Accessories/Optics

Accessories



WG - Wire Guard



Performance Data

Lumen Ambient Temperature (LAT) Multipliers

Use these factors to determine relative lumen output for average ambient temperatures from $0-40^{\circ}$ C (32-104°F).

Ambient Te	Lumen Multiplier					
0°C	32°F	1.05				
5°C	41°F	1.04				
10°C	50°F	1.03				
15°C	59°F	1.02				
20°C	68°F	1.01				
25°C	77°F	1.00				
30°C	86°F	0.99				
35°C	95°F	0.98				
40°C	104°F	0.97				

Electrical Load

		Current (A)								
Peformance Package	System Watts (W)	120V	208V	240V	277V	347V	480V			
P1	327	2.72	1.57	1.36	1.18	0.94	0.68			
P2	405	3.37	1.95	1.69	1.46	1.17	0.84			
P3	494	4.12	2.38	2.06	1.78	1.42	1.03			
P4	560	4.67	2.69	2.33	2.02	1.61	1.17			
P5	650	5.41	3.12	2.71	2.34	1.87	1.35			
P6	769	6.41	3.70	3.20	2.77	2.22	1.60			



Internal Reflectors

(WFL, MFL)





UBV Visor **Bottom Mounted**

FV - Full Visor

VG- Vandal Guard



Optics



Hybrid silicone optics (MNFL, NFL, SP, NSP)

Accessory

Reported LED Lumen Maintenance

Data references the extrapolated performance projections for the platforms noted in a 25°C ambient and hours of LED testing (tested per IESNA LM-80-08 and reported per IESNA M-21-11). To calculate LLF, use the lumen maintenance factor that corresponds to the luminaire performance package below. For other lumen maintenance values, contact factory.

puckage below. For other famer maintenance values, contact factory.										
Optic Type	Performance Package	TM-21 Percent Lumen Maintenance at 60,000 hrs								
	P1 / P2	90%								
	P3 88	88%								
WFL, MFL	P4 / P5	90%								
	P6	87%								
	P1	89%								
MNFL, NFL, SP, NSP	P2 / P3	87%								
	P4	85%								

EPA Table

*Includes luminaire and integral mounting *Includes luminaire and integral mountains arm. Other tenons, arms, brackets or other

accessories are not i	accessories are not included in this EPA o										
Tilt	EPA (ft ²)										
0°	2.4										
15°	2.5										
30°	2.9										
45°	4.2										
60°	4.6										
90°	5.4										

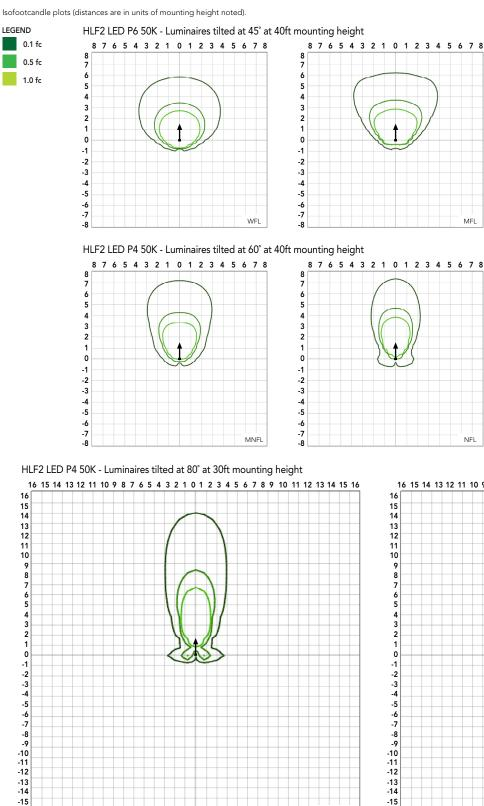


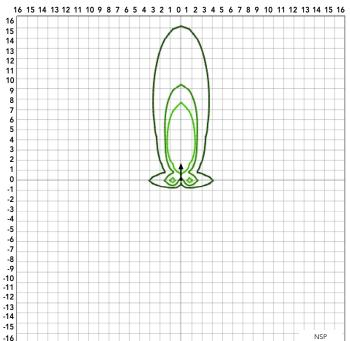
One Lithonia Way • Conyers, Georgia 30012 • Phone: 1-800-705-SERV (7378) • www.lithonia.com © 2014-2024 Acuity Brands Lighting, Inc. All rights reserved.



Photometric Diagrams

To see complete photometric reports or download .ies files for this product, visit Lithonia Lighting's HLF Size 2 homepage.







-16

SP

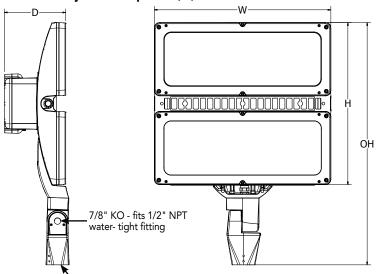
Lumen Output Lumen values are from photometric tests performed in accordance with IESNA LM-79-08. Data is considered to be representative of the configurations shown, within the tolerances allowed. Contact factory for performance data on any configurations not shown here.

Performance Package System Wa		Distribution	NEMA Type	EMA Type		Beam Angle		30K (3000K, 70 CRI)			40K (4000K, 70 CRI)			50K (5000K, 70 CRI)		
гаскауе		Туре		°H	°۷	°H	°۷	Lumens	LPW	Max Cd	Lumens	LPW	Max Cd	Lumens	LPW	Max Cd
		WFL	7 X 7	143	144	103	106	45,470	139	17,747	46,317	142	18,077	47,158	144	18,405
		MFL	6 X 6	116	124	95	100	47,238	145	19,548	48,118	147	19,912	48,991	150	20,273
P1	327	MNFL	5 X 5	93	91	67	68	46,667	144	38,878	47,532	146	39,598	48,397	149	40,319
r i	527	NFL	4 X 4	65	61	43	37	47,496	146	94,863	48,376	149	96,621	49,257	152	98,379
		SP	4 X 4	49	47	29	28	46,997	145	168,559	47,868	148	171,682	48,739	150	174,806
		NSP	3 X 3	38	38	19	18	46,735	144	273,131	47,601	147	278,192	48,467	149	283,252
		WFL	7 X 7	143	144	103	106	54,981	136	21,459	56,006	138	21,859	57,022	141	22,255
		MFL	6 X 6	116	124	95	100	57,119	141	23,637	58,183	144	24,077	59,238	146	24,514
P2	405	MNFL	5 X 5	93	91	67	68	55,422	137	46,171	56,449	140	47,027	57,476	142	47,882
٢Z	405	NFL	4 X 4	65	61	43	37	56,407	140	112,660	57,452	142	114,747	58,497	145	116,835
		SP	4 X 4	49	47	29	28	55,814	138	200,181	56,848	141	203,890	57,882	143	207,599
		NSP	3 X 3	38	38	19	18	55,503	137	324,370	56,531	140	330,381	57,560	142	336,391
	494	WFL	7 X 7	143	144	103	106	64,603	131	25,214	65,806	133	25,684	67,000	136	26,149
		MFL	6 X 6	116	124	95	100	67,114	136	27,773	68,364	138	28,291	69,604	141	28,804
P3		MNFL	5 X 5	93	91	67	68	64,681	132	53,885	65,879	134	54,883	67,078	137	55,882
P3	494	NFL	4 X 4	65	61	43	37	65,830	134	131,481	67,050	137	133,917	68,270	139	136,353
		SP	4 X 4	49	47	29	28	65,138	133	233,623	66,345	135	237,952	67,552	138	242,281
		NSP	3 X 3	38	38	19	18	64,775	132	378,560	65,976	135	385,574	67,176	137	392,589
		WFL	7 X 7	143	144	103	106	76,489	137	29,853	77,915	139	30,409	79,328	142	30,961
		MFL	6 X 6	116	124	95	100	79,463	142	32,883	80,943	145	33,496	82,412	147	34,104
P4	5(0	MNFL	5 X 5	93	91	67	68	70,712	128	58,910	72,023	130	60,001	73,333	132	61,093
P4	560	NFL	4 X 4	65	61	43	37	71,969	130	143,741	73,302	132	146,405	74,636	135	149,068
		SP	4 X 4	49	47	29	28	71,212	128	255,409	72,532	131	260,142	73,851	133	264,874
		NSP	3 X 3	38	38	19	18	70,816	128	413,861	72,128	130	421,530	73,440	132	429,198
Р5	650	WFL	7 X 7	143	144	103	106	86,974	134	33,945	88,594	136	34,578	90,202	139	35,205
ro	650	MFL	6 X 6	116	124	95	100	90,355	139	37,391	92,038	142	38,087	93,708	144	38,778
P6	769	WFL	7 X 7	143	144	103	106	98,481	128	38,436	100,316	131	39,152	102,136	133	39,863
ro	709	MFL	6 X 6	116	124	95	100	102,309	133	42,338	104,216	136	43,127	106,106	138	43,909



Dimensions

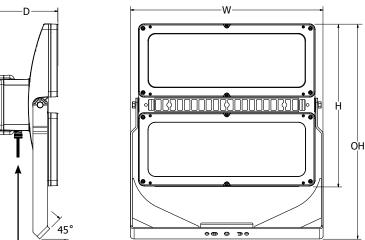
HLF2 with Adjustable Slipfitter (IS)



(IS) mount slipfitter mounts onto 2 3/8" OD tenon

Width: 24.5" (62.2 cm) Depth: 8.5" (21.6 cm) Height: 22.5" (57.2 cm) main body Overall: 33.7" (85.6 cm) with arm Weight: 82 lbs

HLF2 with Yoke (YKC64)

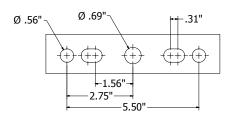


Note: Standard cord is 16-3 wire, 4 ft cord. Other lengths can be specified. Ex: YKC64

YK = Yoke Mount C6 = 16 gage, 3 wire cord 4 = 4 feet (5 = 5ft, 6 = 6ft, etc.)

Width: 26.8" (68.1 cm) Depth: 8.5" (21.6 cm) Height: 22.5" (57.2 cm) main body Overall: 29.9" (75.9 cm) with arm Weight: 85 lbs







Accessories including bullhorns, cross arms and other adapters are available. For the complete line of accessories available, visit the accessories tab at Lithonia's Outdoor Poles and Arms product page. Click here to visit Accessories.

FEATURES & SPECIFICATIONS

INTENDED USE

The contemporary design of the HLF LED High Lumen Floodlight embodies high performance LED technology with precision optics offering maximum versatility in designing for high output lighting applications. The HLF2 delivers 50,000 to 106,000 lumens. It is ideal for commercial applications including new construction or replacing 1000W, (2) 1000W or 1500W HID floodlights. HLF may be used for lighting large signage, monuments, large building facades large yards, recreational sports fields and many other commercial applications.

CONSTRUCTION

The HLF LED floodlight features rugged die-cast aluminum construction with integral heat sink fins that optimize thermal management through conductive and convective cooling. A diecast isolated driver compartment protects LED drivers that are mounted in direct contact with the casting away from the LED heat source, to promote low operating temperature and long life. Integral adjustable slipfitter mounts on a 2 3/8° OD tenon. The adjustable slipfitter has an integral junction box for easy installation. The heat sink, housing, lens frame and driver compartment preseled against moisture and environmental contaminants to IP66. HLF2 is 1.5G vibration rated per ANSI C136.31.

FINISH

Exterior parts are protected by a zinc-infused Super Durable TGIC thermoset powder coat finish that provides superior resistance to corrosion and weathering. A tightly controlled multi-stage process ensures superior adhesion as well as a minimum finish thickness of 3 mils. The result is a high-quality finish that is warrantied not to crack or peel.

COASTAL CONSTRUCTION (CCE)

Optional corrosion resistant construction is engineered with added corrosion protection in materials and/or pre-treatment of base material under super durable paint. Provides additional corrosion protection for applications near coastal areas. Finish is salt spray tested to over 5,000 hours per ASTM B117 with scribe rating of 10. Additional lead-times may apply.

OPTICS

HLF features both specular aluminum and silicone based "hybrid" type optics that are engineered for superior field-to-beam ratios, uniformity, and spacing. Six photometric distributions are available including wide pattern distributions Wide Flood, Medium Flood, and narrow pattern distributions Medium Narrow Flood, Narrow Flood, Spot and Narrow Spot. Optional visors minimize uplight and reduce light trespass.

ELECTRICAL

Light engines consist of chip-on-board (COB) LEDs directly coupled to the housing to maximize heat dissipation and promote long life. LED lumen maintenance is >L87/60,000 hours for WFL/MFL optics and >L85/60,000 hours for Hybrid optics. CCT's of 3000K, 4000K, and 5000K (minimum 70 CRI) are available. Class 1, continuous dimming 0-10V drivers. 90% and THD <20%. Serviceable IOkV surge protection device meets a minimum Category C low operation (per ANSI/ IEEE C62.41.2).

CONTROLS

HLF features an optional NEMA twist-lock 7-pin photocell receptacle that is compatible with standard twist-lock photocells for dusk to dawn operation or advanced control nodes that provide 0-10V dimming signals. Standard wiring will be per following: Wire 1/2/3 as normal (hot input, switch leg and neutral). Wire 4/Wire 5 wired to dimming leads on driver. Wire6/Wire7 capped inside luminaire.

INSTALLATION

The die-cast integral "IS" mount features an adjustable slipfitter that mounts on a 2 3/8" OD tenon and features a 0° to185° full range tilt adjustment in 5° increments. The slipfitter has an integral junction box and offers easy installation, wiring and precision distribution pattern aiming. A steel yoke "YK" mount (die-formed 1/4" thick plate steel) is available and includes a water tight cord grip and cord. HLF features a glass lens enclosure that is protected to IP66 and is rated for lighting aimed up above 90°. Suitable for mounting within 4 feet of ground.

LISTINGS

CSA Certified to meet U.S. and Canadian standards. Suitable for wet locations. Rated for -40°C minimum ambient.

DesignLights Consortium® (DLC) qualified product. Not all versions of this product may be DLC DLC qualified. Please check the DLC Qualified Products List at <u>www.designlights.org/QPL</u> to confirm which versions are qualified.

WARRANTY

5-year limited warranty. This is the only warranty provided and no other statements in this specification sheet create any warranty of any kind. All other express and implied warranties are disclaimed. Complete warranty terms located at: www.acuitybrands.com/support/warranty/terms-and-conditions

Note: Actual performance may differ as a result of end-user environment and application. All values are design or typical values, measured under laboratory conditions at 25 °C. Specifications subject to change without notice.



One Lithonia Way • Conyers, Georgia 30012 • Phone: 1-800-705-SERV (7378) • www.lithonia.com © 2014-2024 Acuity Brands Lighting, Inc. All rights reserved.