

PART SPECIFICATION FOR APPROVAL

CUSTOMER	Aruba Networks, Inc.
MODEL	SDI30-12-U-P209-C1
DESCRIPTION	ac-dc power supply
DATE	04/17/2018
# OF PAGES	10

rev.	description	date
1.0	initial release	09/24/2015
1.01~ 1.08	see page 10 for full revision history	
1.09	changed font on individual packaging label	12/16/2016
1.10	added dimensions to dc plug overmold	04/19/2017
1.11	updated BSMI safety mark	07/06/2017
1.12	updated NOM safety mark	04/17/2018

The revision history provided is for informational purposes only and is believed to be accurate.

Please sign below.	
approved by	
	(please print)
signature	

Specification sign-off verifies that you have reviewed the entire specification and tested this product and that it meets your requirements. This specification reflects the part as it is to be ordered. Orders will not be processed until the specification approval page has been signed and returned to CUI Inc. This specification is confidential and is not to be distributed without prior approval from CUI Inc.

MODEL	output voltage	output current	output power	ripple and noise¹	efficiency level ²
	typ (Vdc)	max (A)	max (W)	max (mVp-p)	
SDI30-12-U-P209-C1	12	2.5	30	120	VI

Notes:

- 1. At full load, 100 \sim 240 Vac input, 20 MHz bandwidth oscilloscope, each output terminated with 47 μ F and 0.1 μ F capacitors. 2. ErP Tier 2 compliant.

INPUT

parameter	conditions/description	min	typ	max	units
voltage		90		264	Vac
frequency		47		63	Hz
current				1.0	А
leakage current				3.5	mA
no load power consumption	Level VI			0.1	W
	ErP Tier 2			0.075	W

OUTPUT

parameter	conditions/description	min	typ	max	units
load regulation			±5		%

PROTECTIONS

parameter	conditions/description	min	typ	max	units
over voltage protection				16	Vdc
over current protection				4	Α
short circuit protection	output shut down and auto restart				

SAFETY & COMPLIANCE

parameter	conditions/description	min	typ	max	units
isolation voltage	input to output at 10 mA for 1 minute		1,500		Vac
insulation resistance	input to output at 500 Vdc	100			MΩ
safety approvals	UL/cUL (North America), GS (Europe), PSE (Japan), BSMI (Taiwan), CCC (China), PSB (Singapore), RCM (Australia), SASO (Arabia), SABS (South Africa), UkrSEPRO (Ukraine), EAC (Russia), NOM (Mexico), KC (Korea)				
EMI/EMC	FCC Part 15 Class B, CE				
surge	L-N: 4 kV/2 Ω; L-PE: 4 kV/2 Ω; N-PE: 4 kV/2 Ω	2			
RoHS	2011/65/EU				

ENVIRONMENTAL

parameter	conditions/description	min	typ	max	units
operating temperature		0		40	°C
storage temperature		-10		70	°C
operating humidity	non-condensing	20		80	%
storage humidity	non-condensing	10		90	%

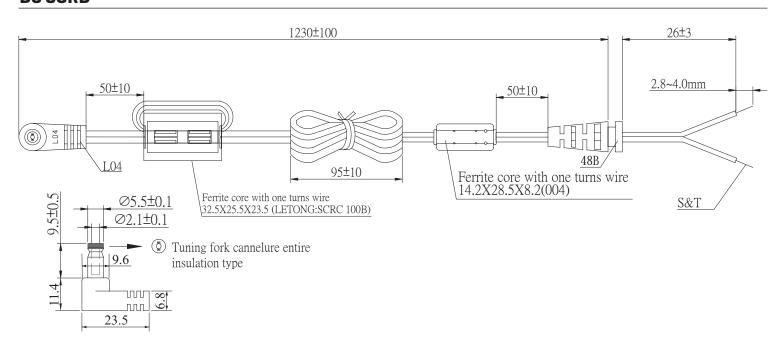
LABEL



material: metalized polyester color: silver on black base

remarks: YYWW X YY=production year WW=production week X=production location

DC CORD

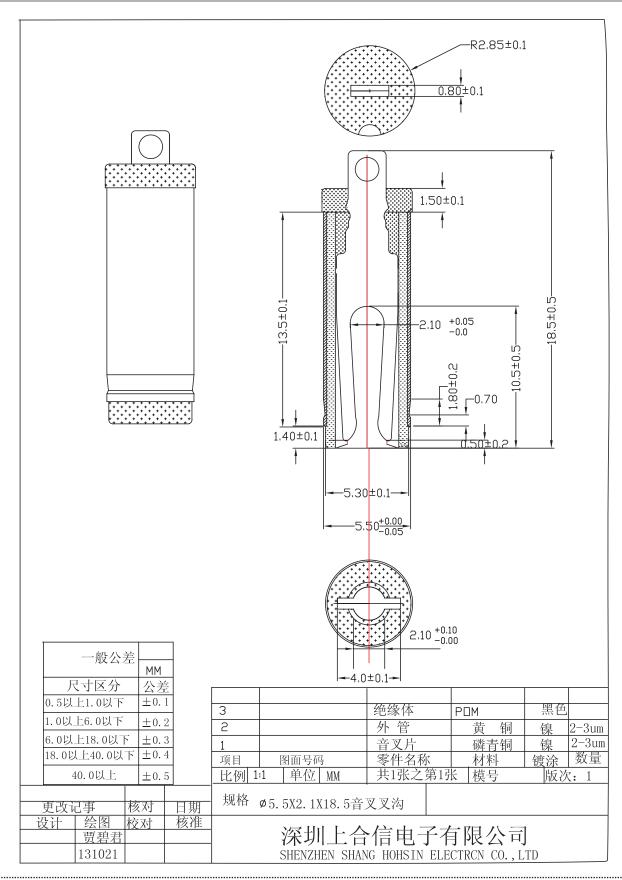


#16AWGX2C UL2468

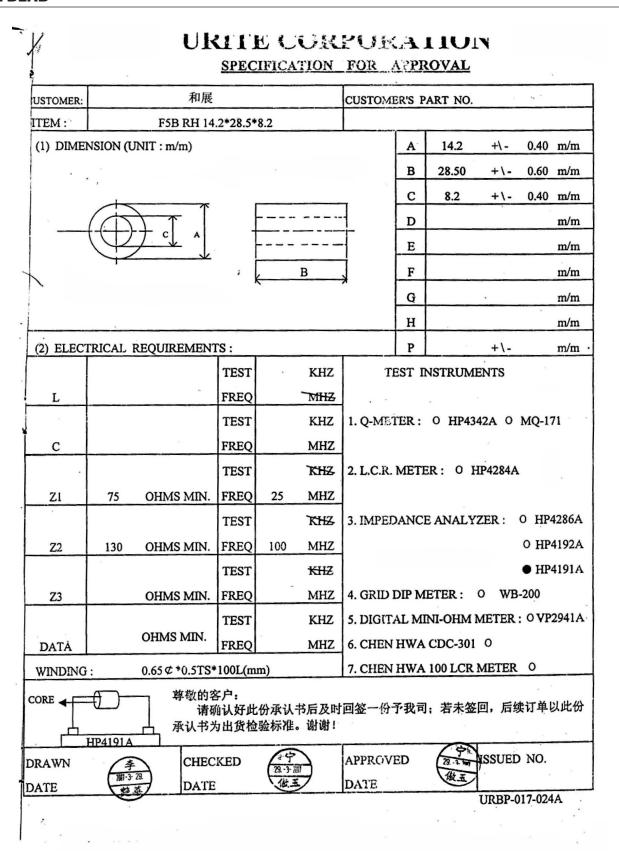
WORDING ON WIRE (-), NO WORDING ON WIRE (+).

OD: Ø2.6*5.2

DC PLUG



FERRITE BEAD



FERRITE BEAD (CONTINUED)

承 認 書 SPECIFICATION FOR APPROVAL

客户名稱 CUSTOMER	和展電子	日 期 DATE				2016.05.10
規 格 ITEM	SCRC 100B	編 SER	扁 號 IAL NO .	NO:16005010406		
1. 形狀尺寸暉原	立麾米): DIMENSION(unit/mm):		A	25.5 ± 1.0 mm		
SHAPE & I	DIMENSION(unit/mm):		В	23.5 ± 1.0 mm		
	#6(6 ID)		С	10 ± 1.0mm		
<u> </u>	ΦC(Core ID)		D	32.5 ± 1.0 mm		
В			E			
<u>+</u> L			F			
	A ' D '		G			
			Н			

電氣性能檢測項目: 2. 电积性比较级。 ELECTRICAL REQUIREMENTS:

				TEST FREQ		KHZ MHZ
□Q				TEST FREQ		KHZ MHZ
D 7	Z1= 80	0Ω MIN 25	KHZ MHZ	Z2=240s	Ω MIN	<u>Қ</u> НZ 100 МНZ
$\square Z$	Z3=		KHZ MHZ	Z4=	/	KHZ MHZ
	d.度 EMP	$^{\circ}$		㬎 度 MIDITY		%
	緩組 WINDING Ф0.65x0.5TSx100L(mm)					

測試儀器

TEST INSTRUMENTS

1. Q-METER:

CHP 4342A OMQ-172

- 2. L.C.R . METER:
- OHP 4284A

VP2941A

3. IMPEDANCE ANALYZER:

[™]HP 4192A [®] AG4396B

- 4. L-METER: TH 2775B
- 5. D'GITAL MINI-OHM METER:

外 觀:

3. グト 触に THE LIMIT OF BREAKAGE:

項 目 Item	標準值 Standard Value
一處缺陷的面積 Area of a breakage	≤1 mm ²
總缺陷面積 All area of the breakage	≤2mm ²
缺陷深度 The depth of the breakage	≤0.4mm
毛刺長度 The length of burr	≤0.2mm

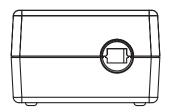
包 裝:

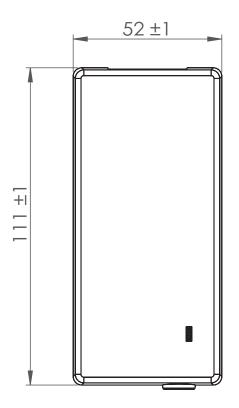
4. PACKAGING:

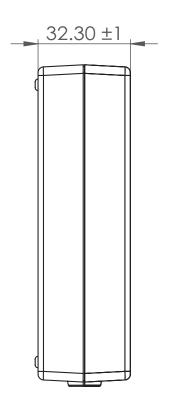
内包裝采用泡塑盒,外包裝采用紙箱,每箱産品外面都蓋上合格章(包括品名、數量、批號、檢驗員)。 Inner packing adopts foam plastics box, outer packing adopts carton and each carton should have a qualified chapter label outside(include the variety, quantity, batch number and inspector).

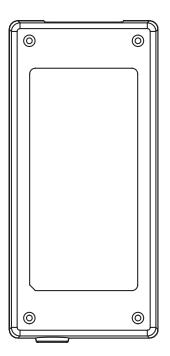
MECHANICAL DRAWING

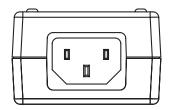
input plug	IEC320/C14
case size	111 L x 52 W x 32.3 H mm tolerance: ±1 mm



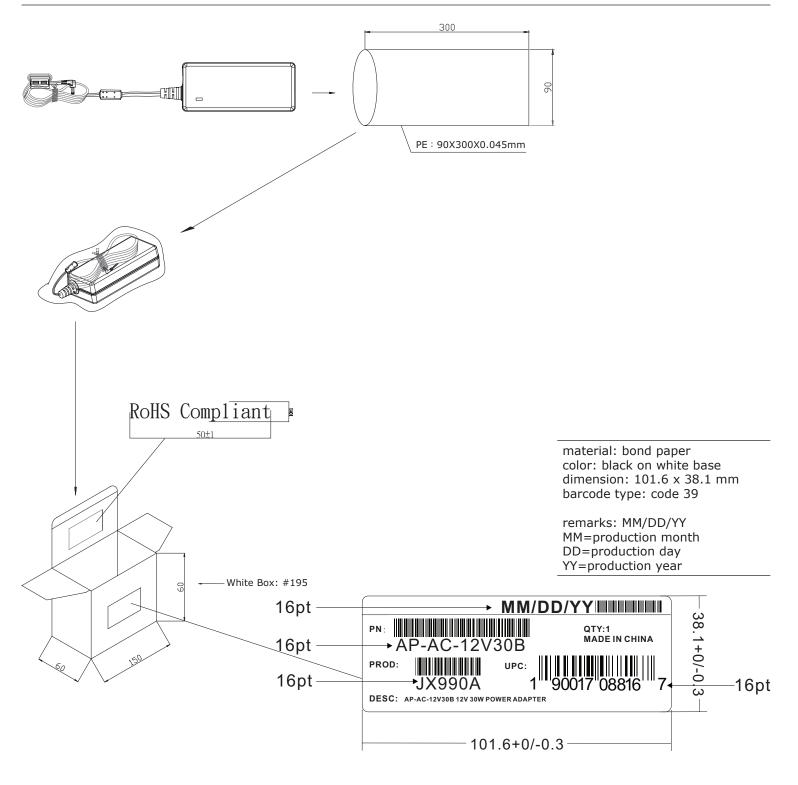








IND PACKAGING

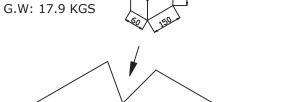


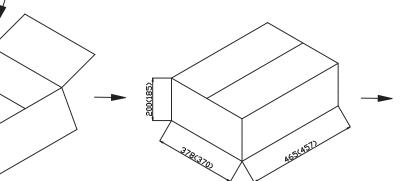
PACKAGING

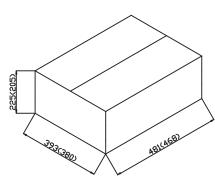
External Carton Material: A=B (6 mm) tolerance +7/-0 mm Internal Carton Material: B3B (3 mm) Carton Size: 481 x 393 x 225 mm

QTY: 54 pcs (18 x 3)

N.W: 15.1 KGS G.W: 17.1 KGS G.W: 17.9 KGS







MM/DD/YY QTY:54 MADE IN CHINA PN: PROD: DESC: AP-AC-12V30B 12V 30W POWER ADAPTER

material: bond paper color: black on white base dimension: 101.6 x 152.4 mm

barcode type: code 39

101.6+0/-0.2

152.4+0/-0.2

REVISION HISTORY

rev.	description	date
1.0	initial release	09/24/2015
1.01	changed to right angle plug	10/15/2015
1.02	updated plug drawing	11/11/2015
1.03	changed part number	11/25/2015
1.04	added dc plug and ferrite bead drawings	04/13/2016
1.05	added ferrite bead	05/10/2016
1.06	added safety approvals, updated dc cord drawing	05/13/2016
1.07	removed Brazil and Argentina safety approvals	06/16/2016
1.08	updated safety label, added packaging labels	08/03/2016
1.09	changed font on individual packaging label	12/16/2016
1.10	added dimensions to dc plug overmold	04/19/2017
1.11	updated BSMI safety mark	07/06/2017
1.12	updated NOM safety mark	04/17/2018

The revision history provided is for informational purposes only and is believed to be accurate.



Headquarters 20050 SW 112th Ave. Tualatin, OR 97062 800.275.4899

Fax 503.612.2383 cui.com techsupport@cui.com

This device complies with part 15 of the FCC Rules. Operation is subject to the following two conditions:

- (1) This device may not cause harmful interference, and
- (2) this device must accept any interference received, including interference that may cause undesired operation.

CUI offers a one (1) year limited warranty. Complete warranty information is listed on our website.

CUI reserves the right to make changes to the product at any time without notice. Information provided by CUI is believed to be accurate and reliable. However, no responsibility is assumed by CUI for its use, nor for any infringements of patents or other rights of third parties which may result from its use.

CUI products are not authorized or warranted for use as critical components in equipment that requires an extremely high level of reliability. A critical component is any component of a life support device or system whose failure to perform can be reasonably expected to cause the failure of the life support device or system, or to affect its safety or effectiveness.