

5 0 5 3

FLORIDA STATE

FOOTBALL

MDIONZHI

FSU RETURNS TO ACC CHAMPIONSHIP GAME



#4 FLORIDA STATE SEMINOLES | 12-0, 8-0 ACC

#15 LOUISVILLE CARDINALS | 10-2, 7-1 ACC

Saturday, December 2, 2023 • 8:00 p.m. • Charlotte, N.C. Bank of America Stadium (74,867)

NOTES TO KNOW

- » Florida State is 12-0 for the fourth time in program history, joining the 1999, 2013 and 2014 teams, and completed a perfect regular season for the seventh time. FSU is one of five remaining undefeated FBS teams in 2023.
- » FSU is making its sixth ACC Championship Game appearance and first since 2014. The Seminoles are 4-1 all-time in the conference title game and have won three ACC Championship Game appearances in a row. Florida State's wins and appearances are both the 2nd-highest totals in the ACC since the championship game debuted in 2005.
- » The Seminoles are No. 4 in this week's Associated Press poll. It is the 13th consecutive week FSU has been ranked in the top-5, the program's longest streak since 2013-14 when Florida State was in the top-5 for 27 consecutive polls.
- » The win at Florida completed an unbeaten season on the road for the 11th time in program history and extended the Seminoles' overall winning streak to 18 games, the longest active streak in the ACC and 3rd-longest active streak in the country. During its streak, which is also the 2nd-longest in program history and 3rd-longest ever by an ACC program, Florida State has outscored its opponents 718-310.
- » FSU has held every opponent this season to fewer than 30 points. The 12-game streak is the longest active in the ACC and the 3rd-longest active streak in the country. The last time Florida State held 12 straight opponents to fewer than 30 points was a 12-game streak in 2015, which also covered every game of the regular season.
- » The Seminoles boast one of the nation's best pass defenses, leading the country in opponent completion percentage (47.6) and pass breakups (67). FSU's defense also ranks 2nd nationally in total passes defended (76), 4th in fewest passing touchdowns allowed (8) and 5th in opponent passing efficiency (100.32).
- » Florida State (47.6%) is the only team in the nation forcing more incompletions than completions allowed. The last time a P5 team held its opponents below 50 percent completions in a season was 2018, when Michigan and LSU posted marks of 49.5 and 49.7 percent, respectively, and the last time FSU held its opponents below 50 percent completions for a season was 2012.
- » FSU leads the ACC in both scoring offense (38.8, 10th nationally) and scoring defense (16.8, 11th), and is the only team in the ACC and one of four nationally ranked in the top-12 in both categories.
- » Florida State is one of five teams in the country ranked in the top-30 in both pass defense (175.3, 10th) and passing offense (276.5, 26th).
- » The Seminoles rank 5th nationally in 3rd-down defense (28.5%) and pass efficiency defense (100.32) and are 7th in the country in sacks per game (3.17).
- » Florida State's offense leads the ACC in fewest turnovers (5, 1st nationally), fewest interceptions thrown (2, 2nd), turnover margin per game (+0.92), touchdowns scored (60, 9th), passing efficiency (155.64, 21st), yards per completion (13.71, 21st) and red zone offense (89.8%, 26th).
- » FSU leads the ACC and ranks 3rd in the country with a kickoff return average of 27.08 yards, and their net punting average of 43.54 yards per punt is 4th nationally.
- » Florida State's defense has faced 59 plays inside their 10-yard line this season and allowed just 15 touchdowns. In the 45-24 win over No. 5 LSU, the Seminoles faced 10 snaps inside their own 5-yard line and allowed only two scores. On LSU's first drive of the game, the Tigers had six plays inside the five-yard line, including four snaps from the 1-yard line, and the FSU defense forced a turnover on downs with a 13-yard sack on 4th-and-1.

NUMBERS TO KNOW

FSU's 22 wins and 88.0 win % since the start of 2022 are 1st in the ACC and 5th in the country

7

FSU's 7 wins over bowl-eligible P5 teams are tied for the most in the country

Florida State held Florida to -15 total yards in the 4th quarter of last week's win

4

FSU is tied for the national lead with 4 wins in games it trailed by 10+ points

2023 SCHEDULE

Date	Opponent	Time/Result
Sept. 3	vs. #5 LSU^	W, 45-24
Sept. 9	Southern Miss	W, 66-13
Sept. 16	at Boston College*	W, 31-29
Sept. 23	at Clemson*	W, 31-24 (OT)
Oct. 7	Virginia Tech*	W, 39-17
Oct. 14	Syracuse*	W, 41-3
Oct. 21	#16 Duke*	W, 38-20
Oct. 28	at Wake Forest*	W, 41-16
Nov. 4	at Pitt*	W, 24-7
Nov. 11	Miami*	W, 27-20
Nov. 18	North Alabama	W, 58-13
Nov. 25	at Florida	W, 24-15
<u>Dec. 2</u>	vs. #15 Louisville\$	8:00 p.m. (ABC)

^-Orlando, Fla.; *-ACC Game;

\$-ACC Championship Game (Charlotte, N.C.)

AP Rankings Listed

MEDIA INFORMATION

TV: ABC

Play-by-Play: Joe Tessitore Analyst: Jesse Palmer Reporter: Katie George



RADIO: SEMINOLE SPORTS NETWORK

Play-by-Play: Jeff Culhane Analyst: William Floyd Sideline: Tom Block



NATIONAL RADIO: ESPN (SiriusXM: 80)

Play-by-Play: Marc Kestecher Analyst: Kelly Stoufer Sideline: Ian Fitzsimmons



SiriusXM RADIO

FSU Broadcast: CH. 82/SXM App

DIRECT LINKS

Watch: ESPN | Listen: Seminole Sports Network

TEAM INFORMATION

FLORIDA STATE

Head Coach: Mike Norvell (Central Arkansas, '05, '07)
FSU Record: 30-16 (4th season)

Overall Record: 68-31 (8th season)

LOUISVILLE

Head Coach: Jeff Brohm (Louisville, '94) UL Record: 10-2 (1st season) Overall Record: 76-46 (10th season)

SERIES HISTORY

Florida State leads the all-time series 17-6 and has won three of the last five matchups. This will be the first neutral-site contest in series history.



MONDAY, NOVEMBER 27

11:30 a.m. Mike Norvell Press Conference 11:50 a.m. Alex Atkins Press Conference 12:05 p.m. Adam Fuller Press Conference 12:20 p.m. John Papuchis Press Conference

TUESDAY, NOVEMBER 28

9:05 a.m.	Stretch (practice open to media)
11:30 a.m.	Mike Norvell
Req	uested student-athletes, assistant
	coaches available after practice

WEDNESDAY, NOVEMBER 29

9:05 a.m.	Stretch (practice open to media)
11:30 a.m.	Mike Norvell
Req	uested student-athletes, assistant
	coaches available after practice

FRIDAY, DECEMBER 1

3:15 p.m.	Mike Norvell Press Conference
3:45 p.m.	FSU at Bank of America Stadium
	(photo/video only)

SATURDAY, DECEMBER 2

e	8:00 p.m. on ABC	Game 13
m		Florida State vs. Louisville
y)	Post-Game	Mike Norvel
		Requested student-athletes

PUBLIC RELATIONS STAFF

Derek Satterfield	Senior Associate Director
Email	dsatterfield@fsu.edu
Phone	(850) 645-7683 (0); (850) 228-7204 (C)
Steven McCartney	Assistant Director
Email	smccartney@fsu.edu
	(850) 644-3920 (0); (850) 322-6711 (C)
Christa Salerno	Assistant Director
Email	csalerno@fsu.edu
Phone	(850) 644-5653 (0); (850) 228-3486 (C)
Leo Georgi	Creative Video Content Producer
Email	lgeorgi@fsu.edu
	Associate AD
Email	rlwilson@fsu.edu
Phone	(850) 644-5678 (0); (850) 545-7507 (C)

NOLEFAN.ORG

Research and historical data assistance provided by Bob Perrone via <u>nolefan.</u> org.

INTERVIEWS

Media interviews with all FSU players and coaches MUST be arranged through the Public Relations Office. Email Derek Satterfield (dsatterfielda fsu.edu) to arrange interviews with head coach Mike Norvell, assistant coaches, staff and all student-athletes. Please give as much advance notice as possible when requesting interviews.

Interviews will be conducted in-person when possible, and virtual options will remain for additional availabilities.

Players' phone numbers will not be given to the media. Players should not be called directly or contacted through social media sites to arrange interviews or ask questions.

HEAD COACH MIKE NORVELL

FSU head coach Mike Norvell will meet with the media weekly during the season. Contact the Public Relations Office or refer to the weekly release for exact times for the press conferences which will begin during the week of the first game and run throughout the season.

All interview requests for Coach Norvell are coordinated through the FSU Public Relations Office by emailing Derek Satterfield (dsatterfield@fsu.edu).

CREDENTIAL REQUESTS

All requests for working press, radio, television, photography or scouting credentials should be directed to our online credentialing site located here: https://noles.co/3KncfOR. Requests must be submitted no later than the Tuesday before the game. PHOTOS WILL BE REQUIRED AND MUST BE UPLOADED AT THE TIME YOU REQUEST CREDENTIALS. PHOTO MUST BE IN COLOR AND PROVIDE A CLEAR VIEW OF THE FACE. For the 2023 season, all credentials will be granted on a single-game basis. Any credential questions can be answered by Christa Salerno (csalerno@fsu.edu).

INTERNET ACCESS

Internet access is available in the ninth level press box and additional media work spaces. Access will be granted through the FSUMedia network. The password will be available on all seat cards and will also be posted throughout the press box.

SOCIAL MEDIA

Florida State will utilize social media outlets as another way of passing information to our fans and those who cover our programs. FSU Football's X account @FSUFootball and Instagram feed @FSUFootball provide updated information and behind-the-scenes news as does the Noles' Facebook page-facebook.com/FSUFootball.











FSUFootball Seminoles

VIDEO SERVICES

Florida State's Public Relations Office has the ability to assist networks and television stations by providing video services through Seminole Productions, Inc. (SPI). Please call Kirby Kander at (850) 644-8036 to arrange for these services. For more information on Seminole Productions, visit seminoleproductions.fsu.edu.

XOS VIDEO SERVICES

The Florida State Public Relations Office has partnered with XOS Digital in order to provide over-the-air television stations with instantaneous access to video content. The partnership involves the use of the company's Digital Media Xchange Server that will allow television stations to pull down video content year round. The data transfer speed is much faster than a traditional FTP service allowing very large files to be downloaded in just minutes.

The password-protected video FTP site will be hosting weekly press conferences with head coach Mike Norvell.

If you have an interest in creating an account that gives you access to the video weekly, please email Leo Georgi (<u>lgeorgi@fsu.edu</u>). If you are looking for access just for a particular game week, please email prior to that game to set up a quest account.

RADIO-TV

Florida State will host both home and visiting radio in booths in the press box. Network television will be working from a mid-field booth on the eighth level (one below working press). Both home and visiting radio will broadcast from booths at the south end of the ninth level.

DIGITAL MEDIA

The Digital Media Department is responsible for presenting the Seminoles online. Digital media is located on the second floor of the Moore Athletics Center and manages FSU's official site <u>Seminoles.com</u>, the official social media platforms for the Seminoles, online stores, auctions, apps, promotional and championship sites.

SEMINOLES.COM ALSO PROVIDES:

- Live game audio featuring "The Voice of the Seminoles" Jeff Culhane, William Floyd and Tom Block
- · Live weekly and post-game press conference coverage
- · Live in-game stats
- · Video content aimed at engaging and informing Seminole fans
- Roster, schedules, media guides, game notes and more

TELEPHONES

Telephone service should be secured directly through the Florida State University Office of Telecommunications at (850) 644-4357. The Telecommunications Office can provide both lines and phones. Orders can also be placed online at www.its.fsu.edu. Please make sure to request phone lines at least three days prior to the game.

COLLEGE PRESSBOX

collegepressbox.com is the official media website for Division I football. Access and download game notes, quotes, statistics, media guides, headshots, logos and more for all FBS schools, conferences, postseason games, awards and the College Football Playoff. For access, please register for an account at collegepressbox.com/register.

SEMINOLE RADIO NETWORK

Tallahassee	FM	94.9 WTNT
DeFuniak Springs	AM	1460 WZEP
Ft. Walton Beach	AM	1400 WFDM
Jacksonville	AM	690 WOKV
Lakeland	AM	1430 WLKF
Lake City	AM	1340 WDSR
Lake City	FM	95.5 WDSR
Live Oak	FM	106.1 WJZS
Marianna	FM	100.9 WJAQ
Melbourne	FM	105.5 WIXC
Melbourne	AM	1060 WIXC
Miami/West Palm Beach	AM	850 WFTL
Orlando	AM	660 WDYZ
Panama City	FM	94.5 WFLF
Pensacola	AM	1620 WNRP
Pensacola	FM	92.3 WNRP
		1590 WPSL
Tampa	AM	1010 WHFS
Tampa	FM	92.1 WHFS
Bainbridge, Ga	FM	101.9 WBGE

2023 QUICK FACTS

President	Richard McCullough
Location	Tallahassee, Fla.
Enrollment	44,597
Founded	1851
Symbol	Seminoles
Colors	Garnet and Gold
Conference	ACC (Atlantic Division)
All-Time Record	592-280-17 (.675)
Seasons	77_
Bowl Appearances	49_
Stadium	Bobby Bowden Field at Doak S. Campbell Stadium
Stadium Capacity	79,560
Surface	Natural Grass
Director of Athletics	Michael Alford
Faculty Athletics Representa	tive Dr. Mike Brady
Head Coach	Mike Norvell
Record at FSU	30-16 (4th season)
Overall Record	68-31 (8th season)
Offense	Multiple
Defense	4-3
Letterwinners Returning/Los	t 41/22
Starters Returning/Lost	15/7_
Football Contact	Derek Satterfield
Office Phone	(850) 645-7683
Email	dsatterfield@fsu.edu
Website	Seminoles.com







13 JORDAN TRAVIS

r-SR • QB • 6-1 • 212 | West Palm Beach, Fla. • The Benjamin School | JTravForHeisman.com

FSU CAREER RANKS

	Touchdown Responsibility (97)
,	Total Offense (10,554)
•	QB Rushing Yards (1,910)
	QB Rushing TDs (31)

Passing Touchdowns (65) Tied with Jameis Winston

Passing Yards (8.644) 1,196 behind No. 1 Chris Weinke

Wins (28) 4 behind No. 1 Chris Weinke

Completions (633) 3 11 behind No. 2 Drew Weatherford

Completion Percentage (62.5) 3 3.5 behind No. 2 Jameis Winston

Rushing Touchdowns (31) 6 behind No. 3 Warrick Dunn

2023 HIGHLIGHTS

- Broke FSU's career touchdown responsibility record at Clemson, passing 2000 Heisman Trophy winner Chris Weinke...record-breaking TD was game-winning pass in OT
- Broke FSU's total offense record on go-ahead rushing TD vs. No. 16 Duke
- Only player in ACC and one of three nationally with 20 passing TDs and 2 or fewer INTs
- One of 13 players nationally with 20 passing TDs and 7 rushing TDs
- Had at least one touchdown pass in 22 consecutive games (2022-23), FSU's longest stretch since 2013 Heisman Trophy winner Jameis Winston's 27-game streak in 2013-14
- Had FSU-record streak of 16 consecutive games accounting for multiple TDs
- Tied his FSU record by accounting for at least one rushing and one passing touchdown in four straight games, matching his record originally set in 2020
- Tied single-game career-best with 27 completions in 38-20 win vs. No. 16 Duke
- Had streak of 184 passes without INT, 5th-longest at FSU and 13th-longest in ACC history
- Leads nation in passer rating (202.99) and yards per attempt (11.0) against ranked opponents, and is 5th nationally in completion percentage (74.2) against ranked opponents
- Registered 99.9 ESPN QBR in 2nd half vs. No. 5 LSU, the highest rating in a half by any quarterback nationally vs. a ranked opponent since Jameis Winston in 2013
- Posted career-high four passing touchdowns in 45-24 win vs. No. 5 LSU

HE'S A GUY THAT, IF HE DOESN'T WIN THE HEISMAN TROPHY, SHOULD CERTAINLY BE IN NEW YORK FOR THE CEREMONY.

- Dave Clawson, Wake Forest head coach

CAREER HIGHLIGHTS

- Only player in FSU history with more than 50 passing TDs and 12 rushing TDs
- Only player in FSU history and only active player nationally with at least seven rushing touchdowns in four straight seasons
- Only player in FSU history with three different streaks of at least 120 passes without an INT (184, 2023; 126, 2023; 120, 2021)
- One of four active players with at least 8,000 passing yards and 1,900 rushing yards Only player in program history to rank Top 10 in career passing (3rd) and rushing (4th) TDs
- Only player in FSU history with three passing touchdowns and two rushing touchdowns in a game (at North Carolina, 2021)
- . Seven straight games played with rushing TD is longest stretch by QB in FSU history (2020-21)
- FSU-record six consecutive games accounting for at least three touchdowns (2022)
- PFF's highest-graded FBS quarterback and ACC's top offensive player in 2022 (91.7)
- Accounted for 32 touchdowns (24 passing, 7 rushing, 1 receiving) in 2022, 4th-most in a season in FSU history
- 4th player in FSU history with at least 3,000 total yards and 30 total touchdowns in a season (2022), joining Heisman Trophy winners Charlie Ward (1993), Chris Weinke (2000) and Jameis Winston (2013)
- 2nd player in FSU history with passing, rushing and receiving TD in the same game (2022 at Syracuse)...tied career high with five touchdowns accounted for against Orange
- Led ACC with 8.35 yards per play, 9.10 yards per pass attempt and 14.22 yards per completion in 2022...ranked Top 10 nationally in all three categories
- Named 2022 Cheez-It Bowl MVP after gaining FSU bowl-record 468 yards of total offense in 35-32 win vs. Oklahoma...was 27-of-38 passing for career-high 418 yards and two touchdowns and added 50 yards on seven rushes
- First player since Joe Burrow in Jan. 14, 2020 CFP National Championship Game with 400 $\,$ yards passing and 50 yards rushing in bowl game and fifth in records dating to 2000
- Total offense yardage was 9th-highest single-game output in program history Passing yards were 2nd-most in FSU bowl history and 18th on program's single-game list

ACC CAREER RANKS

QB Rushing TDs (31) 4 behind 3-way tie at No. 4

> Touchdown Responsibility (98) 4 behind No. 9

Passing Efficiency (150.62) 0.53 behind No. 10

QB Rushing Yards (1,950) 43 behind No. 10

> Total Offense Yards (10,665) 376 behind No. 12

2023 ACC RANKS

Fewest INTs (2) 2nd nationally (min. 200 atts.)

Passing Efficiency (154.5) 26th nationally

> Yards/Pass Attempt (8.51) 27th nationally

Passing Yards/Game (250.6) 32nd nationally

Points Resp./Game (14.7) 24th nationally

Yards/Completion (13.31) 25th nationally

Total Offense/Game (266.5) 3 35th nationally

Completion Percentage (63.9) 43rd nationally

Passing TDs (20) 41st nationally

2023 HONORS

Walter Camp Player of the Year semifinalist...Maxwell Award semifinalist...Davey O'Brien Award semifinalist...Jason Witten Man of the Year semifinalist...Johnny Unitas Golden Arm Award Top 10...Davey O'Brien QB Class of 2023...Davey O'Brien Award Midseason Watch List...Johnny Unitas Golden Arm Award Top 25... ACC Quarterback of the Week (Nov. 6)...Davey O'Brien Award Great 8 (Oct. 30)...Manning Award Star of the Week (Oct. 30)...Davey O'Brien Award National Quarterback of the Week (Oct. 24)...ACC Quarterback of the Week (Oct. 23)...Davey O'Brien Award Great 8 (Sept. 25)...Manning Award Star of the Week (Sept. 25)...ACC Quarterback of the Week (Sept. 5)...Davey O'Brien Award Great 8 (Sept. 5)...Manning Award Star of the Week (Sept. 5)...Maxwell Award Player of the Week (Sept. 5)...Good Works Team nominee...Maxwell Award Watch List...Walter Camp Award Watch List...Manning Award Watch List...Senior Bowl Watch List...CFN First-Team Preseason All-ACC...No. 8 on ESPN Preseason Top 100

2023 GAME-BY-GAME

				Passin	g		Rusi	hing			Total	
Date	Орр	gs	C-A-I	yds	td	lg	no.	yds	td	lg	yds	Result
9-3	vs. #5 LSU	*	23-31-1	342	4	44	7	38	1	13	380	W, 45-24
9-9	Southern Miss	*	15-29-0	175	5	34	6	50	0	11	195	W, 66-13
9-16	at Boston Coll	*	15-24-0	555	5	44	4	38	0	17	260	W, 31-29
9-23	at Clemson	*	21-37-0	289	5	41	6	-5	1	5	287	W, 31-24 (ot)
10-7	Virginia Tech	*	18-24-0	170	5	30	10	25	0	11	195	W, 39-17
10-14	Syracuse	*	23-37-0	284	l	58	7	-5	5	5	279	W, 41-3
10-21	#16 Duke	*	27-36-1	268	5	30	10	62	1	50	330	W, 38-20
10-28	at Wake Forest	*	22-35-0	359	3	80	7	29	1	14	388	W, 41-16
11-4	at Pitt	*	22-36-0	360	l	63	7	-15	l	5	345	W, 24-7
11-11	Miami	*	19-31-0	265	l	62	8	-30	0	7	235	W, 27-20
11-18	North Alabama	*	2-4-0	21	0	18	1	16	0	16	37	W, 58-13
		11	207-324-2	2,756	50	80	73	176	7	50	2,932	

				Passing				Rushing			Rec.		Total
Year	gp	gs	C-A-I	yds	td	lg	no.	yds	td	lg	no.	td	yds
2018	3	0	4-14-1	71	l	31	8	40	0	25	0	0	111
2019	4	0	6-11-0	79	0	63	23	558	3	66	1	0	307
5050	8	6	72-131-6	1,056	6	68	97	559	7	88	1	0	1,615
5051	10	8	122-194-6	1,539	15	75	134	530	7	53	0	0	2,069
5055	13	13	226-353-5	3,214	24	78	82	417	7	71	1	1	3,631
2023	11	11	207-324-2	2,756	50	80	73	176	7	50	0	0	2,932
at FSU	46	38	633-1013-19	8,644	65	80	409	1,910	31	88	3	1	10,554
TOTAL	49	38	637-1027-20	8,715	66	80	417	1,950	31	88	3	1	10,665







4 KEON COLEMAN

JR • WR/PR • 6-4 • 215 | Opelousas, La. • Opelousas Catholic

KEON BY THE NUMBERS

_	Players in FSU history with at
2	least 100 receiving and punt
	return yards in the same game

- Receiving TDs in opener vs. #5
 LSU, most in a debut in FSU
 history and most in ACC this year
- Receptions vs. #5 LSU and Syracuse, a career high.
- Receiving TDs most in the ACC,
 T9th nationally and T8th on
 FSU's single-season list

Single-game rank in FSU history with 247 All-Purpose Yards (vs. Syracuse - 140 rec., 107 punt ret.)

- Yards on his receiving touchdown against Syracuse, the longest catch of his career
- Yards on punt return vs.
 Syracuse, longest of career and
 18th-longest in FSU history
- Receiving yards vs. Syracuse, a season high. Coleman had 114 yards in the 1st half.

2023 HIGHLIGHTS

- » Biletnikoff Award semifinalist
- » Leads FSU with 46 catches, 639 receiving yards and 11 receiving touchdowns
- » Leads ACC and ranks 9th nationally in receiving TDs
- » Added punt return responsibilities for the first time in his career and ranks 2nd in the ACC and 10th nationally averaging 12.0 yards per return
- » Caught nine passes for 140 yards and a touchdown against Syracuse...added 107 punt return yards on six returns
- » Just the second player in FSU history joining Peter Warrick with at least 100 receiving yards and 100 punt return yards in a single game.
- » Coleman's 58-yard touchdown against the Orange was the longest of his career. His 72-yard punt return was the longest for FSU since 2018 and the 18th-longest in school history
- » Coleman's 72-yard punt return is the 14th-longest nationally in 2023. His 107 punt return yards are the 5th-most in a game this season
- » The 247 all-purpose yards are the 14th-most in FSU history
- » Coleman caught two touchdowns at Clemson including a 24-yard reception in overtime - to lead FSU past the Tigers, 31-24. It was FSU's first road overtime win in school history
- » Coleman began his FSU career with 9 catches, 122 yards and 3 touchdowns in the season opener against No. 5 LSU
- » Coleman's three touchdowns are the most in the ACC this season, the most for a Seminole since 2017, the most in an FSU season opener since 2013 and the most for a Seminole in their Florida State debut
- » Added 3 catches and 48 yards with a touchdown against Southern Miss
- » Has made a handful of highlight-reel plays this season: a hurdle over a diving Southern Miss defender, the game-winning touchdown at Clemson, his onehanded catch against Syracuse and his punt return against the Orange

KIEON COLEMAN IS AS GOOD AS MARVIN HARRISON JR.

- Booger McFarland, ESPN Analyst

2023 GAME-BY-GAME

			Receiving					Punt	Return	s		All Purpose	
Date	Орр	gs	no.	yds	avg	td	lg	no.	yds	avg	lg	yds	Result
9-3	vs. #5 LSU	*	9	155	13.6	3	41	-	-	-	-	122	W, 45-24
9-9	Southern Miss	*	3	48	16.0	1	34	3	21	7.0	19	69	W, 66-13
9-16	at Boston Coll	*	-	-	-	-	-	5	-4	-2.0	-	-2	W, 31-29
9-23	at Clemson	*	5	86	17.2	5	38	1	9	9.0	9	95	W, 31-24 (ot)
10-7	Virginia Tech	*	3	55	7.3	0	14	5	33	16.5	35	55	W, 39-17
10-14	Syracuse	*	9	140	15.6	1	58	6	107	17.8	72	247	W, 41-3
10-21	#16 Duke	*	5	54	27.0	0	30	3	8	2.7	7	62	W, 38-20
10-28	at Wake Forest	*	7	66	9.4	5	29	3	24	8.0	13	90	W, 41-16
11-4	at Pitt							DNP					W, 24-7
11-11	Miami	*	4	24	6.0	1	8	3	62	20.7	57	86	W, 27-20
11-18	North Alabama	*	3	53	17.7	1	24	1	6	6.0	6	59	W, 58-13
11-25	at Florida	*	1	24	24.0	0	15	1	34	34.0	34	78	W, 24-15
		11	46	639	13.9	11	58	25	300	12.0	72	941	

			F	Receivin	ıg			Pı	All Purpose			
Year	gp	gs	no.	yds	avg	td	lg	no.	yds	avg	lg	yds
2021 at MSU	10	0	7	50	7.1	1	26	_	-	-	-	50
2022 at MSU	12	12	58	798	13.8	7	51	-	-	-	-	798
5053	11	11	46	639	13.9	11	58	25	300	12.0	72	941
TOTAL	33	23	111	1,487	13.4	19	58	25	300	12.0	72	1,789









5 JARED VERSE

r-JR • DE • 6-4 • 260 | Dayton, Ohio • Central Columbia (Pa.)

JARED BY THE NUMBERS

Career-high 2.5 sacks at Florida...2+ sacks in 3 games in 2023

5th nationally among active players in TFL & sacks per game in FBS career 26.0

Career TFL at FSU, most among active Seminoles

16.0

Career sacks at FSU, most among active Seminoles

2023 HIGHLIGHTS

- Lombardi Award and Lott IMPACT Trophy semifinalist
- » Has 35 tackles, 9.5 TFL, 7.0 sacks, 1 blocked PAT, 1 forced fumble
- » Recovered a fumble and returned it 11 yards against Syracuse
- » Career-high three pass breakups this season
- » Career-high 2.5 sacks and 3.0 TFL at Florida...seven career games with 2.0 sacks, including five at Florida State
- » Added 1.5 tackles for loss at Boston College
- » Season-high six tackles at Florida...2.0 sacks came on same drive in 4th Qtr
- » Blocked PAT vs. North Alabama
- » Has started all 12 games in 2023 and 17 consecutive dating back to 2022
- » FSU's active career leader with 16.0 sacks, 26.5 tackles for loss, two fumble recoveries and two blocked kicks
- » Served as game captain 10 times, including nine straight
- » Was a preseason All-American and first-team All-ACC selection and on watch lists for the Bednarik, Walter Camp, Nagurski & Wuerffel Awards

2023 GAME-BY-GAME

			Tac	kles				Sack	s	Pass	Defense	Fumbles		Blocked
Date	Орр	gs	иа	а	tot	tfl	yds	no.	yds	pbu	qbh	fr-yds	ff	kicks
9-3	vs. #5 LSU	*	1	1	5	-	-			1	-	-	-	-
9-9	Southern Miss	*	0	1	1	0.5	1	0.5	1		4	-	-	-
9-16	at Boston Coll	*	5	5	4	1.5	5				-	-	-	-
9-23	at Clemson	*	3	1	4	0.5	5			1	-	-	-	-
10-7	Virginia Tech	*	5	1	3	2.0	13	2.0	13		-	-	-	-
10-14	Syracuse	*	0	1	1	-	-	-	-		1	1-11	-	-
10-21	#16 Duke	*	1	4	5	-	-				1	-	-	-
10-28	at Wake Forest	*	3	1	4	2.0	14	2.0	14		-	-	-	-
11-4	at Pitt	*	1	1	5	-	-	-	-	-	1	-	-	_
11-11	Miami	*	2	1	3	-	-	-	-	1	1	-	-	_
11-18	North Alabama	*	0	0	0	-	-	-	-	-	-	-	-	1
11-25	at Florida	*	3	3	6	3.0	14	2.5	14	-	2	-	l	_
		12	18	17	35	9.5	49	7.0	42	3	10	1-11	1	1

CAREER

				Tac	kles			Sacks	;	Pass	Defense	Fui	nbles	Blocked
Year	gp	gs	иа	а	tot	tfl	yds	no.	yds	pbu	qbh	ff	fr-yds	kicks
2020 at Albany	4	1	15	7	55	9.0	26	4.0	16		5	1	-	1
2021 at Albany	11	11	32	21	53	11.5	84	10.5	81	1	13	1	-	_
5055	12	9	55	26	48	17.0	91	9.0	72		3	-	1-10	1
2023	12	12	18	17	35	9.5	49	7.0	42	3	10	1	1-11	1
	39	33	87	71	158	47.0	250	30.5	211	4	28	3	2-21	3

8 RENARDO GREEN

r-SR • DB • 6-0 • 186 | Orlando, Fla. • Wekiva

RENARDO BY THE NUMBERS

6 Consec

Consecutive games FSU held opponents to 50 percent or below comp. pct.

||

Passes defended in 2023, most on the team

10

Pass breakups, 2nd in ACC

19

Career passes defended, most among active Seminoles

2023 HIGHLIGHTS

- » Thorpe Award semifinalist
- Recorded 43 tackles, 2.5 TFL and 10 pass breakups
- » PBU total 2nd in ACC
- Career-high three pass breakups at Wake Forest
- » Earned first career interception against No. 5 LSU, FSU's first of the season.
- » Named ACC co-Defensive Back of the Week in win at Clemson, with seven tackles, including a 2-vard TFL to start the fourth quarter
- » Biggest tackle was on 3rd-and-1 in overtime with Clemson attempting to tie the game, when he stopped the Tigers from gaining a yard before the Noles ended the game one play later
- » FSU defense is allowing just 47.6 percent of opponent passes to be caught, best in the country. The Noles held six straight opponents to 50 percent or under completion percentage for the first time since 1997
- » FSU held four straight opponents under 150 passing yards for the first time since 1999

2023 GAME-BY-GAME

			Tac	kles				Sack	S	Pass	Defense
Date	Орр	gs	ua	а	tot	tfl	yds	no.	yds	pbu	int
9-3	vs. #5 LSU	*	4	0	4	-	-	-	-	1	l
9-9	Southern Miss	*		-		-	-			1	-
9-16	at Boston Coll	*	3	5	5	0.5	4	0.5	4	1	-
9-23	at Clemson	*	7	0	7	1.0	2	-	-	-	-
10-7	Virginia Tech	*	5	0	2	-	-			1	-
10-14	Syracuse	*	1	0	1	-	-	-	-	1	-
10-21	#16 Duke	*	1	1	5	-	-	-	-	1	-
10-28	at Wake Forest	*	3	0	3	-	-			3	-
11-4	at Pitt	*	2	4	6	-	-	-	-	-	-
11-11	Miami	*	3	2	5	1.0	5	-	-	1	-
11-18	North Alabama	*	2	2	4	-	-	-	-	-	-
11-25	at Florida	*	4	0	4	-	-				-
		12	32	11	43	2.5	8	0.5	4	10	1

			Taci	kles				Sack	s	Pass	Defense	Fumbles	
Year	gp	gs	иа	а	tot	tfl	yds	no.	yds	pbu	int	ff	
2019	13		5	1	6	1.0	2	-		5	-	-	
5050	5	5	18	9	27	0.5	5	-	-	1	-	1	
2021	9	5	4	10	14	-	-	-	-	1	-	-	
5055	13	12	42	16	58	3.0	7	-	-	5	-	-	
2023	12	12	32	11	43	2.5	8	0.5	4	10	1	-	
	52	31	101	47	148	7.0	19	0.5	4	19	1	1	







29 ALEX MASTROMANNO

r-JR • P • 6-1 • 235 | Melbourne, Australia • Brighton Grammar

ALEX BY THE NUMBERS

Yards per punt in 2023, 13th nationally and No. 3 in ACC

17

Punts of 50+ yards

FSU net yards per punt in 2023, 4th nationally

22

Punts downed inside 20 yard line

2023 HIGHLIGHTS

- Ray Guy Award semifinalist
- 51 punts, 17 of 50+ yards and 22 downed inside 20-yard line
- Three touchbacks
- Tied career-high with 4 50-yard punts against Miami a 52-yarder downed at the Miami 2; a 55-yarder fair caught at the Miami 18; a 51-yarder out of bounds at the Miami 5; and a 51-yarder downed at the Miami 16. He also added punts of 44, 44 and 46 yards.
- Set career-high with 450-yard punts at Clemson a massive 59-yard punt; a 57-yard punt; a 52-yard punt; and a 51-yard punt that was downed at the 3-yard line.
- Three punts vs. No. 5 LSU with long of 51 and no returns. One was muffed and recovered by Azareye'h Thomas.
- 53-yard punt against Southern Miss 1 of just 2 punts in the game for FSU.
- » 59-vard punt and averaged 51.5 vards on four punts vs. Virginia Tech

2023 GAME-BY-GAME

						Puntin	g					
Date	Орр	no	yds	avg	long	blkd	tb	fc	<i>50</i> +	i20	net yds	
9-3	vs. #5 LSU	3	138	46.0	51	0	0	5	1	1	47.0	
9-9	Southern Miss	5	96	48.0	53	0	1	0	1	1	38.0	
9-16	at Boston Coll	4	178	44.5	52	0	1	5	1	1	39.5	
9-23	at Clemson	6	296	49.3	59	0	0	5	4	5	45.8	
10-7	Virginia Tech	4	206	51.5	59	0	0	3	5	5	49.5	
10-14	Syracuse	4	180	45.0	51	0	0	3	1	3	43.8	
10-21	#16 Duke	1	40	40.0	40	0	0	1	0	0	40.0	
10-28	at Wake Forest	5	219	43.8	54	0	0	5	1	5	41.4	
11-4	at Pitt	6	278	46.3	59	l	1	4	5	3	43.0	
11-11	Miami	7	343	49.0	55	0	0	3	4	5	46.7	
11-18	North Alabama	4	180	45.0	46	0	0	5	0	5	44.2	
11-25	at Florida	5	193	38.6	47	0	0	4	0	0	38.6	
		51	2.347	46.0	59	1	3	28	17	55	43.6	

CAREER

					Puntin	g				
Year	no	yds	avg	long	blkd	tb	fc	<i>50</i> +	i20	net yds
2020	35	1,523	43.5	54	0	l	16	4	7	41.0
2021	61	2,606	42.7	65	0	0	33	8	18	41.0
Year 2020 2021 2022 2023	34	1,422	41.8	53	0	3	9	5	14	37.9
2023	51	2,347	46.0	59	l	3	28	17	55	43.6
	181	7,898	43.6	65	1	7	86	34	61	41.2

38 RYAN FITZGERALD 6 r-JR • K • 6-3 • 205 | Coolidge, Ga. • Colquitt County

RYAN BY THE NUMBERS

II

Rank on FSU's career scoring list, with 286. Began the year 20th

48

Season-long field-goal distance vs. Syracuse and at Clemson

Ш

Made first 10 field goals of season, most to start year at FSU since 2014

PATs, most in the ACC by 15 and 4th-highest single-season total in FSU history

2023 HIGHLIGHTS

- Lou Groza Award semifinalist
- 15-of-16 on field goals with a long of 48
- Has converted all 57 extra point attempts, 15 more than the next-closest kicker in the ACC
- 72 made kicks is most in ACC and 7th nationally
- 10 straight made field goals to start the year were the most for a Seminole since Lou Groza Award winner Roberto Aguayo in 2014 (14-for-14)
- 48-yard field goals at Clemson and vs. Syracuse are tied for the 2ndlongest of his career. The kick at Clemson was Fitzgerald's longest made field goal away from Tallahassee
- Ranks 11th in FSU history with 286 career points, jumping from 20th place to begin the season. He leads FSU with a career-high 102 points this year
- First kicker in FSU history with multiple seasons of 57 made PAT (was 57-58 in 2022)...57 PAT is tied for 4th in a season at FSU
- Serves as FSU's kickoff man, averaging 64.0 yards with 50 touchbacks on 79 kickoffs. Opponents have returned just 13 kickoffs

2023 GAME-BY-GAME

							Kicking						Kickoffs	3
Date	Орр	fg	pct.	1-19	20-29	30-39	40-49	<i>50+</i>	lg	blk	PAT	no	yds	tb
9-3	vs. #5 LSU	l-l	100.0	-	-	1-1	-	-	33	-	6-6	8	502	4
9-9	Southern Miss	l-l	100.0	-	-	1-1	-	-	35	-	9-9	5	320	1
9-16	at Boston Coll	l-l	100.0	-	-	1-1	-	-	30	-	4-4	6	389	4
9-23	at Clemson	l-l	100.0	-	-	-	1-1	-	48	-	4-4	5	316	3
10-7	Virginia Tech	l-l	100.0	-	1-1	-	-	-	26	-	4-4	7	447	3
10-14	Syracuse	5-5	100.0	-	1-1	-	1-1	-	48	-	5-5	8	520	8
10-21	#16 Duke	l-l	100.0	-	-	1-1	-	-	32	-	5-5	7	449	3
10-28	at Wake Forest	2-3	66.7	-	0-1	1-1	1-1	-	46	-	5-5	8	518	5
11-4	at Pitt	l-l	100.0	-	-	1-1	-	-	32	-	3-3	5	312	3
11-11	Miami	5-5	100.0	-	1-1	1-1	-	-	33	-	3-3	5	318	3
11-18	North Alabama	l-l	100.0	-	1-1	-	-	-	23	-	6-6	9	585	8
11-25	at Florida	l-l	100.0	1-1	-	-	-	-	19	-	3-3	6	380	5
		15-16	93.8	1-1	4-5	7-7	3-3	-	48	-	57-57	79	5,056	50

			Kicking								Kickoffs			
Year	fg	pct.	1-19	20-29	30-39	40-49	<i>50+</i>	lg	blk	PAT	no	yds	tb	
5050	4-7	57.1	-	3-3	0-5	1-2	-	42	-	12-13	-	-	-	
2020 2021 2022	10-13	76.9	-	3-3	4-5	2-3	1-2	53	-	37-40	1	62	-	
5055	12-20	60.0	-	5-6	3-6	4-5	0-3	47	-	57-58	76	4,892	50	
2023	15-16	93.8	1-1	4-5	7-7	3-3	-	48	-	57-57	79	5,056	50	
	41-56	73.2	1-1	15-17	14-20	10-13	1-5	53	-	163-168	156	10,010	100	



UEAD COACUTAC CADEED





4th season at Florida State 8th season as Head Coach | 18th overall

Hometown: Irving, Texas Alma Mater: Central Arkansas, 2005, 2007 Family: wife Maria; daughter Mila

COACHING HISTORY

Year	School	Position
2020-PR	Florida State	Head Coach
2016-19	Memphis	Head Coach
2012-15	Arizona State	Offensive Coordinator/QB
2011	Pittsburgh	co-Off. Coord./WR/Dir. of Recruiting
2010	Tulsa Passing	Game Coord./WR/Dir. of Recruiting
2009	Tulsa	Passing Game Coord./WR
2007-08	Tulsa	Graduate Assistant
2006	Central Arkansa	s Graduate Assistant

HEAD COACHING CAREER

Year	Team	Record	Bowl							
IGAI	IGaili	NECUIU	DUVVI							
5053	Florida State	12-0								
5055	Florida State	10-3	Cheez-It							
2021	Florida State	5-7								
2020	Florida State	3-6								
2019	Memphis	12-1	Cotton*							
2018	Memphis	8-6	Birmingham							
2017	Memphis	10-3	Liberty							
2016	Memphis	8-5	Boca Raton							
8th season		68-31								
*did not coach bowl game										

MIKE NORVELL IS A CERTAIN COACH OF THE YEAR CANDIDATE...HE'S TURNED THAT PROGRAM AROUND.

- Urban Meyer, FOX Sports

- » 3rd coach to lead Florida State to multiple 10-win seasons. Responsible for the 25th and 26th 10-win seasons in program history, and in 2022 authored FSU's first 10-win season since 2016
- » FSU was the only team in the country to lead its conference in total offense and total defense in 2022
- » The 2022 team produced 15 all-conference honorees, FSU's most since 2015
- » Has coached 25 NFL Draft picks, eight All-Americans including six first-team selections - four conference Players of the Year, one conference Newcomer of the Year and 83 all-conference recognitions
- » Only coach in ACC history to defeat a top-5 team in his first season in the conference (31-28 win vs. No. 5 North Carolina on Oct. 17. 2020)
- » One of only three FBS head coaches to produce a top-7 rushing offense (4th, 2018) and a top-7 passing offense (7th, 2017) since 2016
- One of five FBS head coaches to oversee multiple top-4 total offenses (4th in 2017 and 2018) since 2016
- » 19 of Norvell's pupils have been selected in the last seven NFL Drafts, including first-round pick Jermaine Johnson II who was selected 26th overall by the New York Jets in 2022
- » Named Florida State's 11th full-time head football coach on Dec. 8, 2019
- » 71.7 winning percentage at Memphis is the highest in program history
- » Won the 2019 American Athletic Conference championship and a spot in the New Year's Six Cotton Bowl
- » Joined Nick Saban as the only two FBS head coaches to score at least 500 points every season from 2016-19
- » One of 16 head coaches in any conference to appear in three straight conference championship games (2017-19). He is also one of only eight to make three conference championship game appearances in their first four years as a head coach
- » Finalist for the Eddie Robinson and Bear Bryant Coach of the Year awards in 2019
- » In 2019, led Memphis to a school-record 12 wins and the program's first outright conference championship since 1969
- » In 2018, unanimous All-American Darrell Henderson broke the NCAA record with a career average of 8.22 yards per carry, and his 2018 average of 8.92 yards per carry was the highest for a season with a minimum of 200 carries in records dating back to 2000
- » In 2017, Anthony Miller earned consensus All-America honors after leading the NCAA with 18 touchdowns and ranking 3rd in the country with 96 receptions and 1,462 vards
- Four-year letterwinner at Central Arkansas who was inducted into the UCA Sports Hall of Fame in 2015. He broke the school record with 213 career receptions and his 2,611 receiving yards ranked 2nd

HEAD	I COACH	HING C	AREER
Opponent	Record	Streak	Last
Boston College	3-0	W3	W, 31-29 (2023)
Bowling Green	1-0	W1	W, 77-3 (2016)
Cincinnati	3-0	W3	W, 29-24 (2019)
Clemson	1-2	W1	W, 31-24 (2023)
Duke	2-0	M5	W, 38-20 (2023)
Duquesne	1-0	W1	W, 47-7 (2022)
East Carolina	2-0	M5	W, 59-41 (2018)
Florida	2-1	M5	W, 24-15 (2023)
Georgia State	1-0	Wl	W, 59-22 (2018)
Georgia Tech	1-1	Wl	W, 41-16 (2022)
Houston	4-0	W4	W, 45-27 (2019)
Iowa State	0-1	Ll	L, 20-21 (2017)
Jacksonville State	1-1	Ll	L, 17-20 (2021)
Kansas	1-0	W1	W, 43-7 (2016)
Louisiana	1-0	Wl	W, 49-17 (2022)
Louisville	1-2	W1	W, 35-31 (2022)
LSU	5-0	M5	W, 45-24 (2023)
Mercer	1-0	Wl	W, 66-14 (2018)
Miami	3-1	W3	W, 27-20 (2023)
Missouri	0-1	Ll	L, 33-65 (2018)
Navy	5-5	W1	W, 35-23 (2019)
North Alabama	1-0	W1	W, 58-13 (2023)
North Carolina	2-0	M5	W, 35-25 (2021)
NC State	0-3	L3	L, 17-19 (2022)
Notre Dame	0-2	L5	L, 38-41 (OT) (2021)
Oklahoma	1-0	Wl	W, 35-32 (2022)
Ole Miss	1-1	W1	W, 15-10 (2019)
Pitt	1-1	W1	W, 24-7 (2023)
SMU	4-0	W4	W, 54-48 (2019)
South Alabama	2-0	M5	W, 42-6 (2019)
South Florida	1-1	W1	W, 49-10 (2019)
SE Missouri State	1-0	W1	W, 35-17 (2016)
Southern	1-0	W1	W, 55-24 (2019)
Southern Illinois	1-0	W1	W, 44-31 (2017)
Southern Miss	1-0	W1	W, 66-13 (2023)
Syracuse	3-0	W3	W, 41-3 (2023)
Temple	1-1	Ll	L, 28-30 (2019)
Tulane	3-1	W1	W, 47-17 (2019)
Tulsa	3-1	W3	W, 42-41 (2019)
UCF	0-4	L4	L, 41-56 (2018)
UCLA	1-0	W1	W, 48-45 (2017)
UConn	2-0	W2	W, 55-14 (2018)
ULM	2-0	W2	W, 52-33 (2019)
UMass	1-0	W1	W, 59-3 (2021)
Virginia Tech	1-0	W1	W, 39-17 (2023)
Wake Forest	1-3	W1	W, 41-16 (2023)

2023 Opponent

Western Kentucky

ASSISTANT COACHES

L, 31-51 (2016)

Coach (Yrs at FSU)	Position
Alex Atkins (4)	Offensive Coordinator/OL
Adam Fuller (4)	Defensive Coordinator
John Papuchis (4)	Special Teams Coordinator/DE
Randy Shannon (3)	co-Defensive Coordinator/LB
Chris Thomsen (4)	Deputy Head Coach/TE
Odell Haggins (30)	Associate Head Coach/DT
Ron Dugans (5)	Wide Receivers
David Johnson (4)	Recruiting Coordinator/RB
Patrick Surtain Sr. (1)	Defensive Backs
Tony Tokarz (4)	Quarterbacks

Gameday Positions:

Booth: Shannon, Tokarz

Field: Atkins, Fuller, Papuchis, Thomsen, Haggins, Dugans, Johnson, Surtain



GM. 13 | ACC CHAMPIONSHIP GAME VS. LOUISVILLE Points per game as a head coach, 2nd-highest nationally *37.6* among coaches active each year from 2016-23 40 44 games scoring at least 40 points as a head coach 50 20 games scoring at least 50 points as a head coach 60 6 games scoring at least 60 points as a head coach 70 3 games scoring at least 70 points as a head coach Coached a 3,000-yard passer in seven of the last 10 3,000 seasons 26 individual 300-yard passing games in 99 games as a 300 head coach 1.000 Produced six 1,000-yard rushers in the last nine seasons 59 individual 100-yard rushing games in 99 games as a 100 head coach 43 individual 100-yard receiving games in 99 games as a 100 head coach 15 defensive touchdowns in seven-plus seasons as a head 15 coach 13 kickoff return touchdowns in seven-plus seasons as a 13 head coach 83 83 All-Conference performers coached

25 NFL Draft picks coached, including 18 selected in the

last six years

FSU's multi-year Academic Progress Rate of 972 released in

May 2023 is the highest in program history

44

Current Division I coaches who have served on his staff

The list of 44 current Division I coaches who have worked under Norvell includes five head coaches and 12 coordinators during the 2023 season:

Coach Chris Ball	Current Position Head Coach	School Northern Arizona
Kenny Dillingham	Head Coach	Arizona State
Will Hall	Head Coach	Southern Miss
Dan Lanning	Head Coach	Oregon
Ryan Silverfield	Head Coach	Memphis
Aman Anand	Special Teams Coordinator	Texas Southern
Alex Atkins	Offensive Coordinator	Florida State
Adam Fuller	Defensive Coordinator	Florida State
Brandon Harris	co-Defensive Coordinator	FAU
Kevin Johns	Offensive Coordinator	Duke
Pete Lembo	Special Teams Coordinator	South Carolina
Joe Lorig	Special Teams Coordinator	Oregon
Chris Marve	Defensive Coordinator	Virginia Tech
John Papuchis	Special Teams Coordinator	Florida State
Randy Shannon	co-Defensive Coordinator	Florida State
Scott Symons	Defensive Coordinator	SMU
Marcus Woodson	co-Defensive Coordinator	Arkansas

253

Seminole Scholars recognized since the program's implementation



Mike Norvell's commitment to academics has been visible on FSU's jerseys starting with the 2020 season with the addition of the 'Seminole Scholar' patch. The 2023 season features 69 players who have graduated, earned a 3.0 cumulative GPA or finished their previous semester with a 3.0 GPA.

25

972



TEAM	Rushing Attempts		Interceptions	
Points ———	59 vs. Houston	11/23/18	4 vs. Bowling Green	9/24/16
77 vs. Bowling Green 9/24		11/23/19	3 at Florida	11/27/21
70 vs. ECU 11/25		11/10/18	vs. Duke	12/12/20
at UConn 10/6		8/27/22	vs. Tulane vs. UConn	10/18/19 10/6/18
66 vs. Southern Miss 9/9/		10/3/20	at #12 UCF	12/2/17
vs. Mercer 9/1		12/22/18	vs. ECU	11/25/17
vs. SMU 11/18	<u>at Cincinnati</u>	11/18/16		
Points In A Quarter	Rushing Yards		Fumble Recoveries	- / /
35 vs. Bowling Green (1st) 9/24		9/14/18	4 vs. Kansas 3 at #7 UCF	9/17/16
28 vs. UMass (2nd) 10/23		8/27/22	3 at #7 UCF vs. #24 Navy	12/1/18 10/14/17
vs. Duke (1st) 10/23	<u></u>	12/1/18	vs. #24 Navy vs. ULM	8/31/17
vs. Mercer (2nd) 9/1		11/23/18	2 15x, last at Pitt	11/4/23
vs. Mercer (1st) 9/1	18 378 vs. UConn	10/6/18		
vs. UConn (2nd) 10/6			Blocked Kicks	- / /
at UConn (1st) 10/6	17 Rushing Touchdowns 7 vs. SMU	11/18/17	3 vs. Georgia Tech (2 FG, 1 PAT) 2 vs. North Alabama (1 PAT, 1 FG)	9/12/20 11/18/23
Dainta To Allale	6 vs. Duquesne	8/27/22	vs. LSU (1 FG, 1 PAT)	9/4/22
Points In A Half	Dulie	12/12/20	vs. #5 North Carolina (2 punts)	10/17/20
56 vs. Mercer (1st) 9/1	lð :	10/6/18	vs. Southern (2 nunts)	9/7/19
vs. Bowling Green (1st) 9/24	<u>ID</u> : va Hauston	11/23/18	1 at Tulsa (1 FG)	10/26/19
49 vs. ECU (1st) 11/25 42 at Houston (2nd) 10/19	 :		at ULM (1 FG)	10/5/19
42 at houston (end) 10/19 41 vs. UConn (1st) 10/6	10 : FEWESL IULAI TALUS AIIUWEU		at Missouri (1 punt)	10/20/18
11 vo. 0001111 (130) 10/0	: 100 at Syracuse	11/12/22	vs. South Alabama (1 punt)	9/22/18
Total Plays	164 vs. Duquesne	8/27/22	INDIVIDUAL	
100 at UConn 10/6	170 at South Florida 173 vs. Ole Miss	11/23/19 8/31/19	Points Scored	
92 vs. Houston 11/23	18 : 17/1 vs. Ule Wilss	9/1/18	24 Patrick Taylor Jr. at Houston	10/19/17
89 at South Florida 11/23	19 :	0/1/10	Anthony Miller at UConn 18 21x, last Trey Benson at Florida	10/6/17 11/25/23
at #12 UCF 12/2			10 E1X, IdSt 11ey Bellsoll at Florida	11/23/23
86 vs. Mercer 9/1	· LU VS. "L4 NAVV	10/14/17	Touchdown Responsibility	
Total Offense	44 at South Florida	11/23/19	7 Riley Ferguson at UConn (7 pass)	10/6/17
753 at #12 UCF 12/2	52 at Navy	9/8/18	R. Ferguson vs. BGSU (6 pass, 1 rush)	9/24/16
752 vs. Mercer 9/1	i or acimianii	11/5/22	6 Brady White at Houston (5 pass, 1 rush)	11/16/19
711 at UConn 10/6		11/12/22	R. Ferguson vs. #25 UCLA (6 pass) 5 Jordan Travis vs. #5 LSU (4 pass, 1 rush)	9/16/17 9/3/23
679 vs. Georgia State 9/14			J. Travis at Syracuse (3 pass, 1 rush, 1 rec.)	11/12/22
664 vs. SMU 11/18		11/15/18	J. Travis at N. Carolina (3 pass, 2 rush)	10/9/21
	32 vs. Iowa State	12/30/17	B. White vs. Tulane (5 pass)	10/18/19
Yards Per Play	43 vs. Miami	11/13/21	B. White vs. Georgia St. (5 pass)	9/14/18
13.0 (49-635) vs. ECU 11/25	00 10111101001	9/1/18	B. White vs. Mercer (5 pass) R. Ferguson vs. SMU (2 pass, 3 rush)	9/1/18 11/18/17
11.0 (62-679) vs. Georgia State 9/14	18 63 vs. Jacksonville State	10/3/20	R. Ferguson vs. Tulane (3 pass, 2 rush)	10/27/17
10.7 (59-634) vs. UConn 10/6 9.8 (60-586) vs. UMass 10/23				10/2:/1:
9.0 (74-664) vs. SMU 11/18		10/27/17	Total Offense	
0.0 (11 00 1)	6 at Florida	11/25/23	468 Jordan Travis vs. Oklahoma 466 Riley Ferguson at #12 UCF	12/29/22 12/2/17
Passing Attempts	at Wake Forest	10/28/23	465 Riley Ferguson at Houston	10/19/17
55 at UConn 10/6		12/29/22	420 Riley Ferguson at UConn	10/6/17
53 at Houston 10/19		12/20/16	414 Riley Ferguson vs. #18 Houston	11/25/16
49 at UCF 9/30		11/18/23	D	
47 at #16 Ole Miss 10/1		9/11/21	Rushing Attempts 31 Darrell Henderson vs. #9 UCF	10/13/18
46 vs. South Florida 11/12	16 vs. #18 Cincinnati vs. Houston	11/29/19 11/23/18	31 Darrell Henderson vs. #9 UCF 30 Patrick Taylor Jr. vs. Wake Forest	12/22/18
Completions	at SMU	11/15/18	27 Patrick Taylor Jr. vs. Ole Miss	8/31/19
39 at UConn 10/6		11/10/18	26 Patrick Taylor Jr. at Missouri	10/20/18
33 at Houston 10/19	17 : ———————————————————————————————————		24 Kenneth Gainwell vs. Tulsa	10/26/19
31 at #16 Ole Miss 10/1	16 Tackles For Loss		Darrell Henderson vs. Houston	11/23/18
30 at #12 UCF 12/2		11/29/19	Rushing Yards	
vs. Houston 11/25	16 : 13 vs. Tulane	10/27/17	233 Darrell Henderson vs. Georgia St.	9/14/18
DIVI-	12 at SMU 11 at Florida	11/15/18 11/25/23	212 Darrell Henderson at Navy	9/8/18
Passing Yards		11/18/23	210 Darrell Henderson at #7 UCF	12/1/18
480 at UConn 10/6 471 at #12 UCF 12/2	<u> </u>	12/29/22	209 Kenneth Gainwell at ULM 200 Trey Benson vs. Virginia Tech	10/5/19 10/7/23
at Houston 10/19	at Boston College	11/20/21	200 Trey benson vs. virginia tech	10/1/23
418 vs. Oklahoma 12/29	at Clemson	10/30/21	Rushing Touchdowns	
vs. Western Kentucky 12/20	ıs : vs. Iulsa	11/10/18	4 Patrick Taylor Jr. at Houston	10/19/17
•	vs. #25 UCLA	9/16/17	3 Trey Benson at Florida	11/25/23
Passing Touchdowns	17 Takeaways		Trey Benson vs. Southern Miss Trey Benson vs. Florida	9/9/23 11/25/22
8 at UConn 10/6	11 : 0 1/	9/17/16	Jashaun Corbin vs. Duke	12/12/20
6 vs. #25 UCLA 9/16	1/ : 5 vo #2// Novy	10/14/17	Patrick Taylor Jr. at South Florida	11/23/19
vs. Bowling Green 9/24 5 at Houston 11/16	IO : // at Miami	11/5/22	Kenneth Gainwell at Tulsa	10/26/19
b at Houston 11/16 vs. Tulane 10/18	io : VS. Duke	12/12/20	Darrell Henderson at #7 UCF	12/1/18
vs. Idiane 10/16 vs. Mercer 9/1	io : VS. UCUMII	10/6/18	Darrell Henderson vs. UConn Patrick Taylor Jr. vs. UConn	10/6/18 10/6/18
vs. Georgia State 9/14	וס : מנייוב טטר	12/2/17	Darrell Henderson at Navy	9/8/18
	vs. ULM vs. Bowling Green	8/31/17 9/24/16	Riley Ferguson vs. SMU	11/18/17
	vs. Downing Green	3/64/10		





Longest Rush		Receiving Yards Per Catch (min. 3)		Long Kickoff Return	
89 Jashaun Corbin vs. #9 Notre Dame	9/5/21	53.7 Sean Dykes at #7 UCF (3-161)	12/2/17	100 Tony Pollard vs. East Carolina	11/25/17
88 Jordan Travis vs. Pitt	11/7/20	48.0 Anthony Miller vs. ECU (3-144)	11/25/17	Tony Pollard vs. Southern Illinois	9/23/17
85 Trey Benson vs. Virginia Tech	10/7/23	37.0 Johnny Wilson vs. GT (3-111)	10/29/22	Tony Pollard at #24 Navy	10/22/16
					10/21/23
83 Calvin Austin III vs. Mercer 82 Darrell Henderson at #7 UCF	9/1/18 12/1/18	30.3 Ontaria Wilson vs. Wake Forest (3-91)	9/18/21	;	
		28.3 Ontaria Wilson vs. BC (3-85)	9/24/22	Gabriel Rogers vs. Navy	9/26/19
Darrell Henderson vs. Tulane	10/27/17	Tookloo		Tony Pollard vs. ULM	8/31/17
Dualina Vanda Dan Canno (min. 10)		Tackles	11/07/01	Darrell Henderson at SMU	11/5/16
Rushing Yards Per Carry (min. 10)	10/7/00	18 Jammie Robinson at Florida	11/27/21	V:-1	
18.2 Trey Benson vs. Virginia Tech (11-200)	10/7/23	16 Curtis Akins vs. #24 Navy	10/22/16	Kickoff Return Touchdowns	
16.6 Darrell Henderson vs. Ga. St. (14-233)	9/14/18	14 Tatum Bethune at #14 NC State	10/8/22	1 13x, last Deuce Spann vs. #16 Duke	10/21/23
16.3 Darrell Henderson at Navy (13-212)	9/8/18	Curtis Akins at #7 UCF	12/1/18		
14.9 Kenneth Gainwell at ULM (14-209)	10/5/19	T.J. Carter at Houston	10/19/17	All-Purpose Yards	
14.7 Darrell Henderson vs. SMU (10-147)	11/18/17	13 Jammie Robinson vs. Oklahoma	12/29/22	386 Antonio Gibson vs. #15 SMU	11/2/19
		Jammie Robinson vs. #22 Wake Forest	10/1/22	318 Tony Pollard vs. Wake Forest	12/22/18
Passing Attempts		Jammie Robinson vs. Louisville	9/25/21	307 Kenneth Gainwell vs. Tulane	10/19/19
53 Riley Ferguson at Houston	10/19/17	Austin Hall at Tulsa	10/26/19	278 Darrell Henderson vs. SMU	11/18/17
49 Riley Ferguson at UCF	9/30/17	Tyrez Lindsey at Tulane	9/28/18	273 Darrell Henderson at Navy	9/8/18
48 Riley Ferguson at UConn	10/6/17			<u> </u>	
46 Riley Ferguson vs. South Florida	11/12/16	Tackles For Loss		PATs Made	
Riley Ferguson at #16 Ole Miss	10/1/16	5.5 Genard Avery vs. Tulane	10/27/17	11 Jake Elliott vs. BGSU	9/24/16
Miley rengason at "10 die ivilos	10/1/10	5.0 Jermaine Johnson II vs. Miami	11/13/21	10 Riley Patterson vs. East Carolina	11/25/17
Completions		Bryce Huff at Tulane	9/28/18	9 Ryan Fitzgerald vs. Southern Miss	9/9/23
	10/0/17	4.0 Jermaine Johnson II vs. Jax. St.			9/3/18
34 Riley Ferguson at UConn	10/6/17		9/11/21	Riley Patterson vs. Mercer	
33 Riley Ferguson at Houston	10/19/17	Joseph Dorceus vs. #18 Cincinnati	11/29/19	Riley Patterson vs. SMU	11/18/17
30 Riley Ferguson at #12 UCF	12/2/17	Joseph Dorceus at ULM	10/5/19	8 Ryan Fitzgerald vs. UMass	10/23/21
Riley Ferguson vs. #18 Houston	11/25/16	0 1		Parker Grothaus vs. Duke	12/12/20
Riley Ferguson at #16 Ole Miss	10/1/16	Sacks		Riley Patterson at East Carolina	11/3/18
5 , , , ,		3.5 Genard Avery vs. Tulane	10/27/17	Riley Patterson vs. Georgia St.	9/14/18
Passing Yards		3.0 Jermaine Johnson II vs. Miami	11/13/21	Riley Patterson vs. Tulane	10/27/17
471 Riley Ferguson at #12 UCF	12/2/17	Jermaine Johnson II vs. Jax. St.	9/11/21		
Riley Ferguson at Houston	10/19/17	Arthur Maulet vs. Western Kentucky	12/20/16	Field Goals Made	
431 Riley Ferguson at UConn	10/6/17	2.5 Jared Verse at Florida	11/25/23	4 Riley Patterson vs. #15 SMU	11/2/19
418 Jordan Travis vs. Oklahoma	12/29/22	Bryce Huff at SMU	11/15/18	3 Ryan Fitzgerald vs. Miami	11/13/21
409 Riley Ferguson vs. #18 Houston	11/25/16	2.0 21x, last Kalen DeLoach vs. Miami	11/11/23	Riley Patterson vs. #21 Cincinnati	12/7/19
				Riley Patterson vs. #9 UCF	10/13/18
Passing Touchdowns		Punt Return Yards		Riley Patterson vs. #24 Navy	10/14/17
7 Riley Ferguson at UConn	10/6/17	109 Pop Williams vs. Tulsa	11/10/18	Jake Elliott at SMU	11/5/16
6 Riley Ferguson vs. #25 UCLA	9/16/17	107 Keon Coleman vs. Syracuse	10/14/23	Jake Elliott at Tulane	10/14/16
Riley Ferguson vs. BGSU	9/24/16	77 Traveon Samuel at South Florida	11/23/19	Jake Elliott at Tulalle Jake Elliott vs. Kansas	9/17/16
				Jake Elliutt vs. Kalisas	3/11/10
5 Brady White at Houston	11/16/19	75 Pop Williams vs. Georgia St.	9/14/18	Lang Field Cool	
Brady White vs. Tulane	10/18/19	62 Keon Coleman vs. Miami	11/11/23	Long Field Goal	0/11/01
Brady White vs. Georgia St.	9/14/18	Dt Dt (53 Ryan Fitzgerald vs. Jax. St.	9/11/21
Brady White vs. Mercer	9/1/18	Punt Return Average (min. 3)		Parker Grothaus vs. Georgia Tech	9/12/20
D		27.3 Pop Williams vs. Tulsa (4-109)	11/10/18	52 Riley Patterson vs. #21 Cincinnati	12/7/19
Receptions		20.7 Keon Coleman vs. Miami (3-62)	11/11/23	Riley Patterson at Missouri	10/20/18
15 Anthony Miller at UConn	10/6/17	18.8 Pop Williams vs. Georgia St. (4-75)	9/14/18	50 Riley Patterson vs. #21 Cincinnati	12/7/19
Anthony Miller vs. #18 Houston	11/25/16	17.8 Keon Coleman vs. Syracuse (6-107)	10/14/23	Riley Patterson vs. #15 SMU	11/2/19
14 Anthony Miller at #12 UCF	12/2/17	12.8 Traveon Samuel at South Florida (6-77)	11/23/19	Riley Patterson at ULM	10/5/19
12 Anthony Miller vs. Tulsa	10/29/16			Jake Elliott at Tulane	10/14/16
11 Anthony Miller vs. Western Kentucky	12/20/16	Long Punt Return		Jake Elliott vs. Kansas	9/17/16
-		72 Keon Coleman vs. Syracuse	10/14/23		
Receiving Yards		John Williams vs. Tulsa	11/10/18	Punting Average	
250 Anthony Miller vs. Tulsa	10/29/16	57 Keon Coleman vs. Miami	11/11/23	54.7 Adam Williams at ULM (3-164)	10/5/19
224 Anthony Miller at UConn	10/6/17	51 Ontaria Wilson at #14 NC State	10/8/22	53.7 Spencer Smith vs. Temple (3-161)	10/6/16
203 Kenneth Gainwell vs. Tulane	10/18/19	47 John Williams vs. Georgia State	9/14/18	52.0 A. Williams vs. South Ala. (2-104)	9/22/18
202 Johnny Wilson vs. Oklahoma	12/29/22	Ti John Williams Vs. Ocorgia State	0/17/10	S. Smith vs. Southern III. (2-104)	9/23/17
195 Anthony Miller at #12 UCF	12/2/17	Punt Return Touchdowns		51.5 A. Mastromanno vs. Virginia Tech (4-206	
133 Anthony Miller at #1c ocr	15/5/11		0/7/10	31.3 A. Mastromanno vs. Virginia Tech (4-200	1) 10/1/63
Pagaining Tayahdawas		1 Keith Brown (blocked punt) vs. Southern		Long Punt	
Receiving Touchdowns	10/0/17	Pop Williams vs. Tulsa	11/10/18		10/5/10
4 Anthony Miller at UConn	10/6/17	Vieleoff Deturn Vanda		77 Adam Williams at ULM	10/5/19
3 Keon Coleman vs. #5 LSU	9/3/23	Kickoff Return Yards	10/00/	76 Adam Williams vs. Tulane	10/18/19
Anthony Miller at #12 UCF	12/2/17	209 Tony Pollard vs. Wake Forest	12/22/18	73 Adam Williams at SMU	11/15/18
Anthony Miller vs. Western Kentucky	12/20/16	174 Tony Pollard vs. South Florida	11/12/16	65 Alex Mastromanno vs. Jax. St.	9/11/21
2 23x, last Keon Coleman at Wake Forest	10/28/23	161 Tony Pollard vs. Tulsa	10/29/16	63 Spencer Smith at Tulane	10/14/16
_		159 Antonio Gibson vs. SMU	11/2/19		
Longest Pass		152 Tony Pollard at #7 UCF	12/1/18		
89 Riley Ferguson to Anthony Miller vs. ECU	11/25/17		_		
84 R. Ferguson to A. Miller vs. Kansas	9/17/16	Kickoff Return Average (min. 3)			
	10/28/23	53.0 Antonio Gibson vs. SMU (3-159)	11/2/19		
78 J. Travis to J. Wilson vs. GT	10/29/22	49.3 Tony Pollard vs. Southern Ill. (3-148)	9/23/17		
75 J. Travis to L. Toafili at Clemson	10/30/21	44.7 Tony Pollard at #24 Navy (3-134)	10/22/16		
Brady White to Damonte Coxie at ECU	11/3/18	35.7 Chris Claybrooks vs. Tulane (3-107)	10/18/19		
R White to Patrick Taylor Ir vs. Mercer	9/1/18		12/22/18		



12/22/18

34.8 Tony Pollard vs. Wake Forest (6-209)

B. White to Patrick Taylor Jr. vs. Mercer

9/1/18



ALL-TIME VS. LOUISVILLE

Year	Location	Res.	AP Rank (FSU/Opp)
1952	Tallahassee	L, 14-41	
1953	Tallahassee	W, 59-0	
1954	Louisville	W, 47-6	
1970	Tallahassee	W, 9-7	-/-
1979	Louisville	W, 27-0	9/
1980	Tallahassee	W, 52-0	10/
1981	Tallahassee	W, 17-0	19/
1982	Tallahassee	W, 49-14	9/
1983	Tallahassee	W, 51-7	
1986	Louisville	W, 54-18	20/
1987	Tallahassee	W, 32-9	4/
1991	Louisville	W, 40-15	1/
2000	Tallahassee	W, 31-0	2/
5005	Louisville	L, 20-26 (d	
2014	Louisville	W, 42-31*	2/
<u>2015 </u>	Tallahassee	W, 41-21*	11/
2016	Louisville	L, 20-63*	2/10
2017	Tallahassee	L, 28-31*	
2018	Louisville	W, 28-24*	
2019	Tallahassee	W, 35-24*	
5050	Louisville	L, 16-48*	
2021	Tallahassee	L, 23-31*	
5055	Louisville	W, 35-31*	-/-
	.1.	100.0	

*ACC Game Overall: 17-6 | Home: 10-3 | Away: 7-3

HIGHS vs. LOUISVILLE

Passing: Jameis Winston, 2014 25-48-3, 401 yards, 3 TD Everett Golson, 2015 26-38-0, 372 yards, 3 TD Deondre Francois, 2018 16-27-0, 294 yards, 4 TD Alex Hornibrook, 2019 15-20-0, 255 yards, 2 TD James Blackman, 2017 16-28-2, 248 yards, 2 TD McKenzie Milton, 2021 24-39-1, 248 yards, 1 TD Rushing: Greg Allen, 1982 25-173, 4 TD Dalvin Cook, 2015 22-163, 2 TD Jashaun Corbin, 2021 11-159, 1 TD Greg Allen, 1983 20-145, 3 TD Ricky Williams, 1982 10-140, 0 TD Receiving: Kermit Whitfield, 2015 9-172, 1 TD Johnny Wilson, 2022 7-149, 2 TD Talman Gardner, 2002 8-130, 2 TD Nyqwan Murray, 2018 6-114, 2 TD Dennis McKinnon, 1980 6-113, 2 TD		
Everett Golson, 2015 26-38-0, 372 yards, 3 TD Deondre Francois, 2018 16-27-0, 294 yards, 4 TD Alex Hornibrook, 2019 15-20-0, 255 yards, 2 TD James Blackman, 2017 16-28-2, 248 yards, 2 TD McKenzie Milton, 2021 24-39-1, 248 yards, 1 TD Rushing: 25-173, 4 TD Greg Allen, 1982 25-173, 4 TD Dalvin Cook, 2015 22-163, 2 TD Jashaun Corbin, 2021 11-159, 1 TD Greg Allen, 1983 20-145, 3 TD Ricky Williams, 1982 10-140, 0 TD Receiving: Kermit Whitfield, 2015 9-172, 1 TD Johnny Wilson, 2022 7-149, 2 TD Talman Gardner, 2002 8-130, 2 TD Nygwan Murray, 2018 6-114, 2 TD	Passing:	
Deondre Francois, 2018 16-27-0, 294 yards, 4 TD Alex Hornibrook, 2019 15-20-0, 255 yards, 2 TD James Blackman, 2017 16-28-2, 248 yards, 2 TD McKenzie Milton, 2021 24-39-1, 248 yards, 1 TD Rushing: Greg Allen, 1982 25-173, 4 TD Dalvin Cook, 2015 22-163, 2 TD Jashaun Corbin, 2021 11-159, 1 TD Greg Allen, 1983 20-145, 3 TD Ricky Williams, 1982 10-140, 0 TD Receiving: Kermit Whitfield, 2015 9-172, 1 TD Johnny Wilson, 2022 7-149, 2 TD Talman Gardner, 2002 8-130, 2 TD Nygwan Murray, 2018 6-114, 2 TD	Jameis Winston, 2014	
Alex Hornibrook, 2019 15-20-0, 255 yards, 2 TD James Blackman, 2017 16-28-2, 248 yards, 2 TD McKenzie Milton, 2021 24-39-1, 248 yards, 1 TD Rushing: Greg Allen, 1982 25-173, 4 TD Dalvin Cook, 2015 22-163, 2 TD Jashaun Corbin, 2021 11-159, 1 TD Greg Allen, 1983 20-145, 3 TD Ricky Williams, 1982 10-140, 0 TD Receiving: Kermit Whitfield, 2015 9-172, 1 TD Johnny Wilson, 2022 7-149, 2 TD Talman Gardner, 2002 8-130, 2 TD Nygwan Murray, 2018 6-114, 2 TD	Everett Golson, 2015	26-38-0, 372 yards, 3 TD
Alex Hornibrook, 2019 15-20-0, 255 yards, 2 TD James Blackman, 2017 16-28-2, 248 yards, 2 TD McKenzie Milton, 2021 24-39-1, 248 yards, 1 TD Rushing: Greg Allen, 1982 25-173, 4 TD Dalvin Cook, 2015 22-163, 2 TD Jashaun Corbin, 2021 11-159, 1 TD Greg Allen, 1983 20-145, 3 TD Ricky Williams, 1982 10-140, 0 TD Receiving: Kermit Whitfield, 2015 9-172, 1 TD Johnny Wilson, 2022 7-149, 2 TD Talman Gardner, 2002 8-130, 2 TD Nygwan Murray, 2018 6-114, 2 TD		16-27-0, 294 yards, 4 TD
McKenzie Milton, 2021 24-39-1, 248 yards, 1 TD Rushing: 25-173, 4 TD Greg Allen, 1982 25-173, 4 TD Dalvin Cook, 2015 22-163, 2 TD Jashaun Corbin, 2021 11-159, 1 TD Greg Allen, 1983 20-145, 3 TD Ricky Williams, 1982 10-140, 0 TD Receiving: Kermit Whitfield, 2015 9-172, 1 TD Johnny Wilson, 2022 7-149, 2 TD Talman Gardner, 2002 8-130, 2 TD Nygwan Murray, 2018 6-114, 2 TD	Alex Hornibrook, 2019	15-20-0, 255 yards, 2 TD
Rushing: Greg Allen, 1982 25-173, 4 TD Dalvin Cook, 2015 22-163, 2 TD Jashaun Corbin, 2021 11-159, 1 TD Greg Allen, 1983 20-145, 3 TD Ricky Williams, 1982 10-140, 0 TD Receiving: Kermit Whitfield, 2015 9-172, 1 TD Johnny Wilson, 2022 7-149, 2 TD Talman Gardner, 2002 8-130, 2 TD Nygwan Murray, 2018 6-114, 2 TD	James Blackman, 2017	16-28-2, 248 yards, 2 TD
Greg Allen, 1982 25-173, 4 TD Dalvin Cook, 2015 22-163, 2 TD Jashaun Corbin, 2021 11-159, 1 TD Greg Allen, 1983 20-145, 3 TD Ricky Williams, 1982 10-140, 0 TD Receiving: Kermit Whitfield, 2015 9-172, 1 TD Johnny Wilson, 2022 7-149, 2 TD Talman Gardner, 2002 8-130, 2 TD Nygwan Murray, 2018 6-114, 2 TD	McKenzie Milton, 2021	24-39-1, 248 yards, 1 TD
Greg Allen, 1982 25-173, 4 TD Dalvin Cook, 2015 22-163, 2 TD Jashaun Corbin, 2021 11-159, 1 TD Greg Allen, 1983 20-145, 3 TD Ricky Williams, 1982 10-140, 0 TD Receiving: Kermit Whitfield, 2015 9-172, 1 TD Johnny Wilson, 2022 7-149, 2 TD Talman Gardner, 2002 8-130, 2 TD Nygwan Murray, 2018 6-114, 2 TD		•
Dalvin Cook, 2015 22-163, 2 TD Jashaun Corbin, 2021 11-159, 1 TD Greg Allen, 1983 20-145, 3 TD Ricky Williams, 1982 10-140, 0 TD Receiving: Kermit Whitfield, 2015 9-172, 1 TD Johnny Wilson, 2022 7-149, 2 TD Talman Gardner, 2002 8-130, 2 TD Nygwan Murray, 2018 6-114, 2 TD	Rushing:	
Jashaun Corbin, 2021 11-159, 1 TD Greg Allen, 1983 20-145, 3 TD Ricky Williams, 1982 10-140, 0 TD Receiving: Kermit Whitfield, 2015 9-172, 1 TD Johnny Wilson, 2022 7-149, 2 TD Talman Gardner, 2002 8-130, 2 TD Nygwan Murray, 2018 6-114, 2 TD	Greg Allen, 1982	25-173, 4 TD
Greg Allen, 1983 20-145, 3 TD Ricky Williams, 1982 10-140, 0 TD Receiving: Kermit Whitfield, 2015 9-172, 1 TD Johnny Wilson, 2022 7-149, 2 TD Talman Gardner, 2002 8-130, 2 TD Nygwan Murray, 2018 6-114, 2 TD	Dalvin Cook, 2015	22-163, 2 TD
Ricky Williams, 1982 10-140, 0 TD Receiving: Kermit Whitfield, 2015 9-172, 1 TD Johnny Wilson, 2022 7-149, 2 TD Talman Gardner, 2002 8-130, 2 TD Nygwan Murray, 2018 6-114, 2 TD	Jashaun Corbin, 2021	11-159, 1 TD
Receiving: Kermit Whitfield, 2015 9-172, 1 TD Johnny Wilson, 2022 7-149, 2 TD Talman Gardner, 2002 8-130, 2 TD Nygwan Murray, 2018 6-114, 2 TD		20-145, 3 TD
Kermit Whitfield, 2015 9-172, 1 TD Johnny Wilson, 2022 7-149, 2 TD Talman Gardner, 2002 8-130, 2 TD Nyqwan Murray, 2018 6-114, 2 TD	Ricky Williams, 1982	10-140, 0 TD
Kermit Whitfield, 2015 9-172, 1 TD Johnny Wilson, 2022 7-149, 2 TD Talman Gardner, 2002 8-130, 2 TD Nygwan Murray, 2018 6-114, 2 TD	-	
Johnny Wilson, 2022 7-149, 2 TD Talman Gardner, 2002 8-130, 2 TD Nygwan Murray, 2018 6-114, 2 TD	Receiving:	
Talman Gardner, 2002 8-130, 2 TD Nyqwan Murray, 2018 6-114, 2 TD	Kermit Whitfield, 2015	9-172, 1 TD
Nyqwan Murray, 2018 6-114, 2 TD	Johnny Wilson, 2022	7-149, 2 TD
		8-130, 2 TD
Dennis McKinnon, 1980 6-113, 2 TD	Nygwan Murray, 2018	6-114, 2 TD
	Dennis McKinnon, 1980	6-113, 2 TD

ALL-TIME IN ACC CHAMPIONSHIP

Year	Opponent	Res.	AP Rank (FSU/Opp)
2005	Virginia Tech	W, 27-22	-/5
2010	Virginia Tech	L, 33-44	20/12
2012	Georgia Tech	W, 21-15	13/
2013	Duke	W, 45-7	1/20
2014	Georgia Tech	W, 37-35	2/12
Passing	g:		
Jameis	Winston, 2013	19-3	32-2, 330 yards, 3 TD
Jameis	Winston, 2014	21-3	0-0, 309 yards, 3 TD
Rushin	g:		
Dalvin C	Cook, 2014		31-177, 1 TD
Devonta	a Freeman, 2013		18-91, 1 TD
Receivi	ng:		
Rashad	Greene, 2014		7-123, 2 TD
	Benjamin, 2013		5-119, 2 TD

NOLES DON'T BACK DOWN IN WIN AT FLORIDA

- » Without quarterback Jordan Travis, **Trey Benson** and a strong defense powered No. 5 Florida State to a 24-15 win at Florida to cap a 12-0 regular season. FSU completed its 7th perfect regular season, is 12-0 for the 4th time and went perfect on the road for the 11th time in program history.
- Benson ran 19 times for 95 yards, with three rushing touchdowns. Benson also had three rushing touchdowns last year against the Gators and is the only Seminole with three rushing TDs in a game against Florida.
- Trailing 15-14 entering the fourth quarter, FSU held Florida to minus-15 yards of offense and sacked the Gators four times - 2.0 each from **Jared Verse** and **Patrick Payton**. Verse had a career-high 2.5 sacks while Payton tied a career-best with 2.0 sacks.
- The Noles tied season highs with 6.0 sacks and 11.0 tackles for loss.
- Tate Rodemaker completed 12 passes for 134 yards and did not turn the ball over. For the season, FSU's five turnovers are the fewest in the country.
- The win gave Florida State its 16th state championship and its second straight season sweeping both in-state rivals. It is the 12th time since 1993 Florida State has swept the other "Big 3" Florida schools in the same season. In that span, Miami has four state sweeps and Florida has two.
- The Seminoles' two wins against the SEC in 2023 and four combined in the past two seasons (2 each vs. LSU and Florida) are the most for any non-SEC team. FSU is the third different non-SEC program to earn at least four wins over SEC teams in a two-year span over the last 20 years (Clemson, 2015-19 and Georgia Tech, 2008-09).
- Florida State has won 9 of the last 13 matchups in the series and 5 of the last 7 in Gainesville.
- The Noles are 156-29 all-time when ranked in the top 5, with a 11-0 mark this season.
- FSU has won 26 consecutive games against unranked opponents when ranked in the top 5.
- The win was FSU's seventh under head coach Mike Norvell when trailing by at least 10 points, including Clemson, Duke and North Alabama in 2023. FSU's four such wins in 2023 are tied for the national lead.

NOLES MOVE TO 11-0 WITH 58 CONSECUTIVE POINTS

- No. 4 Florida State improved to 11-0 with a 58-13 win over North Alabama on Senior Day. The Noles scored the final 58 points in the contest.
- » Jarrian Jones became the first player in FSU history with a sack, tackle for loss, forced fumble, fumble recovery and interception in a game. He had a career-high 3.0 tackles for loss, a strip sack that he recovered and his team-high 3rd interception of the season.
- Tate Rodemaker set career-highs with 13 completions and 217 passing yards while tying his career high with two touchdown passes.
- Five Seminoles scored rushing touchdowns, including CJ Campbell's 70yard run and Brock Glenn's first career touchdown.
- Quindarrius Jones returned a blocked field goal 50 yards for a touchdown on the final snap, FSU's first blocked FG for a score since 2017.
- » FSU improved to 26-6 all-time when ranked No. 4 in the AP poll, including 16-1 at home and 8-0 this season.

NOLES COMPLETE PERFECT ACC SLATE

- » No. 4 Florida State beat Miami, 27-20, to improve to 10-0 overall and complete a perfect 8-0 record in ACC play.
- FSU has gone undefeated 10 times in ACC action since 1992; the rest of the conference has combined for seven undefeated ACC regular seasons in that span.
- FSU has won three consecutive games against Miami and improved to 13-7 against the Hurricanes since they joined the conference before the
- Quarterback Jordan Travis became the first FSU starting quarterback to win three games against the Hurricanes.
- Florida State's defense held Miami to 10 completions on 30 attempts, the 5th consecutive opponent FSU held under 50 percent completions. Miami entered the game leading the ACC and ranked 15th nationally with a 68.7 completion percentage.

NOLES CLINCH SPOT IN ACC CHAMPIONSHIP

- Despite missing Biletnikoff Award candidates Keon Coleman and Johnny Wilson, guarterback **Jordan Travis** led FSU to a 24-7 win at Pitt to clinch a spot in the ACC Championship Game for the first time since 2014.
- Travis completed 22 passes for a season-high 360 yards and accounted for two touchdowns - a 1-yard run and 22-yard pass.
- » Eight players caught a pass, led by **Ja'Khi Douglas**, with six catches and 115 yards, both career highs. Douglas and Travis were both named ACC Players of the Week.
- » For just the 5th time in recorded FSU history, the Noles did not allow a third down conversion (Pitt was O-for-11). The only other team nationally to not allow a third down conversion when facing at least 11 tries this year was SMU vs. Temple (0-for-12).

Most 3 Rushing TD Games FSU History

Greg Allen (1981-84) Dalvin Cook (2014-16) 4 Trey Benson (2022-) 3

DB Dani Altine • LB Tatum Bethune • DL Dennis Briggs • OL Jeremiah Byers • LB Kalen DeLoach • DB Akeem Dent •

Player Recognized on Senior

Dav

Non-Con Wins vs. SEC since 2022

LSU 2x, Florida 2x

Vanderbilt 2x, Missouri 2022

FSU, 4

Wake Forest, 3

16 teams, 1

OL D'Mitri Emmanuel • DL Braden Fiske • DB Renardo Green • DB Jarrian Jones • DL Fabien Lovett • P Alex Mastromanno • OL Casey Roddick • LS James Rosenberry • OL Thomas Shrader • QB Jordan Travis • DE Jared Verse

Perfect Records in ACC Play since FSU joined in 1992

Florida State 1992, 1993, 1994, 1996, 1997, 1999, 2000, 2013, 2014, 2023 Clemson 2015, 2018, 2019, 2022 North Carolina 2015 Notre Dame 5050 Virginia Tech



Consecutive Road Games over

2001 at Virginia (533) & Clemson (557) 5000 at GT (536), Maryland (613), Miami (565), NC State (519) & Wake (556)

run vs. VT, rec vs. WF

runs vs. Akron & Wash,

rec vs. Ga. St.

run vs. Bama, rec vs. Kansas

runs vs. UTSA & Charl, rec vs. UAB



HONORS

TE JAHEIM BELL

Mackey Award Honorable Mention Tight End of the Week (vs. Boston College) • Mackey Award & Senior Bowl Watch Lists • CFN First-Team Preseason All-ACC

RB TREY BENSON

ACC Running Back of the Week, Doak Walker Award National Running Back of the Week & Senior Bowl co-Offensive Player of the Week (vs. Virginia Tech) • Maxwell Award, Paul Hornung Award, Doak Walker Award & Senior Bowl Watch Lists • Preseason All-ACC • CFN First-Team Preseason All-ACC • No. 69 ESPN Top 100

LB TATUM BETHUNE

Butkus Award & Senior Bowl Watch Lists • CFN Third-Team Preseason All-ACC

DL DENNIS BRIGGS JR.

Senior Bowl Watch List

OL JEREMIAH BYERS

Outland Trophy Watch List • CFN Third-Team Preseason All-ACC

WR/PR KEON COLEMAN

Biletnikoff Award Semifinalist • Maxwell Award Midseason Watch List • AP Midseason All-American (All-Purpose) • ACC Special Teams Player of the Week (vs. Syracuse) • ACC Wide Receiver of the Week (vs. LSU) • CFN First-Team Preseason All-ACC • No. 86 ESPN Top 100

DB FENTRELL CYPRESS II

Nagurski Trophy, Thorpe Award & Senior Bowl Watch Lists • Preseason All-ACC • CFN First-Team Preseason All-ACC • No. 65 ESPN Top 100

TE PRESTON DANIEL

Campbell Trophy Semifinalist

LB KALEN DELOACH

ACC Linebacker of the Week (vs. Miami & Clemson) • Senior Bowl Watch List • CFN Second-Team Preseason All-ACC

DB AKEEM DENT

Senior Bowl Watch List

WR JA'KHI DOUGLAS

ACC Receiver of the Week (vs. Pitt)

OL D'MITRI EMMANUEL

ACC Offensive Lineman of the Week (vs. Southern Miss) • Lombardi Award Watch List • CFN Second-Team Preseason All-ACC

DL BRADEN FISKE

Senior Bowl Watch List • CFN First-Team Preseason All-ACC

K RYAN FITZGERALD

Lou Groza Award Semifinalist • CFN Third-Team Preseason AII-ACC

DC ADAM FULLER

Broyles Award Semifinalist

DB RENARDO GREEN

Thorpe Award Semifinalist • ACC Defensive Back of the Week (vs. Clemson) • Senior Bowl Watch List

OL BLESS HARRIS

ACC Offensive Lineman of the Week (vs. LSU)

- » The Noles forced a season-high three takeaways, and Pitt completed just 15 of 36 passes.
- » Since 1984, Florida State is now 39-13 in NFL stadiums, with three straight wins - at Pitt in Acrisure Stadium, 2022 at Miami in Hard Rock Stadium and 2022 vs. LSU in the Caesars Superdome.

Zero Third Down Conv. Allowed 11/4/23 at Pitt 0-for-11 11/26/16 vs. Florida 0-for-12 10/2/04 vs. North Carolina 0-for-11 11/21/98 vs. Florida 0-for-13 1/1/92 vs. Texas AGM (Cotton Bowl) 0-for-12

Last 5 Players Nationally with 80-yd Run

and Catch in Same Season

Jonathon Johnson, Mizz, 2016 run vs. Arkansas, rec. vs. EMU

Trey Benson, FSU, 2023

Ito Smith, USM, 2017

Deuce Vaughn, K-State, 2022

Saquan Barkley, Penn St, 2017

BENSON POWERS FSU VICTORY AT WAKE

- » Trey Benson and Keon Coleman both scored a pair of touchdowns in No. 4 Florida State's 41-16 win at Wake Forest on Oct. 28
- » FSU is 31-9-1 all-time against Wake Forest, with a 10-5 mark in Winston-Salem.
- » Benson caught an 80-yard touchdown from Jordan Travis, the longest pass of Travis's career, FSU's longest pass since 2019 and the first receiving touchdown for Benson. With his 85-yard touchdown run against Virginia Tech,

Benson is the first player in FSU history with an 80-yard TD catch and run in his career. He is the only player with an 80-yard pass and catch in 2023.

- » Travis completed 22 passes for 359 yards and accounted for four touchdowns. Eight different Noles caught a pass of at least 20 yards, most in a game in school history.
- » FSU out-passed Wake Forest 382-82, the Noles largest passing difference in a game since 2012, when FSU had 448 passing yards to Boston College's 129 (+319). FSU held its 4th consecutive opponent to under 150 passing yards for the first time since 1999.

SECOND HALF PROPELS NOLES PAST NO. 16 DUKE

- » FSU beat No. 16 Duke 38-20 and is now 61-12-1 all-time on Homecoming, with 10 straight wins.
- » The Noles also remained undefeated all-time against Duke (22-0), the most wins without a loss by one current Power 5 team vs. another in the Poll Era (since 1936). This was just the third matchup with both teams ranked (1994, 2013).
- » FSU allowed 76 passing yards and held the Blue Devils scoreless in the second half. It was FSU's second straight second-half shutout.
- The win was the Noles first under Norvell when trailing after the third quarter.
- » Quarterback Jordan Travis accounted for three touchdowns two passing, one rushing - and broke FSU's all-time total offense record on his 4th quarter TD run. He finished with 268 passing yards and 62 rushing yards.
- » Kick returner Deuce Spann returned a kickoff 99 yards for a touchdown, his first career kickoff return TD. Spann's kickoff return touchdown began a 31-3 run to end the game for the Seminoles.
- » Shyheim Brown earned his first career interception to extend FSU's streak with a takeaway to 12 games, the Noles longest since 2012-14 (20 games).

DEFENSE SHUTS DOWN SYRACUSE

- » No. 4 Florida State improved to 14-2 all-time and 8-0 in Tallahassee against Syracuse with a 41-3 win over the Orange.
- » FSU held Syracuse to three points for the second straight year, outscoring the Orange 79-6 over the last two years. It was the 6th time in program history and first since 2012-14 that the Seminoles held an ACC opponent to three points or fewer in back-to-back meetings.
- » Keon Coleman electrified the sell-out crowd, accounting for 247 all-purpose yards. He caught 9 passes for 140 yards and returned 6 punts for 107 yards, joining Peter Warrick as the only players in FSU history with 100+ receiving and punt return yards in the same game.
- FSU did not turn the ball over for the 3rd straight game. The Noles lead the country with just five turnovers on the season.

BENSON STARS VS. VIRGINIA TECH

- Trey Benson needed just 11 carries to rush for 200 yards in the 39-17 win vs. Virginia Tech, breaking off touchdown runs of 62 and 85 yards in the second half. Those are the longest runs of his career and two of FSU's three longest runs of the season.
- » It was FSU's first 200-yard rushing game since Dalvin Cook in 2016, and Benson is the first Seminole with multiple 60-yard touchdown runs in a game since Chris Thompson in 2012.
 - Benson set the FSU single-game record with 18.2 yards per carry (min. 10 att.), breaking Warrick Dunn's record from 1995. Benson's 200 rushing yards are the 5th-most in Doak Campbell Stadium's 74-season history, and the 2nd-most in the ACC this year.

FSU Scoring Runs in 2023 24-3 at Florida down 12-0, won 24-15 58-0 vs. North Alabama down 13-0, won 58-13 17-0 vs. Miami down 13-10, led 27-13 24-0 at Pitt down 7-0, won 24-7 24-0 at Wake Forest led 10-7 and 34-7 31-3 vs. #16 Duke down 17-7, won 38-20 31-0 vs. Syracuse led 10-3, won 41-3 22-0 vs. Virginia Tech led 22-0 after 1st gtr 17-0 vs. Virginia Tech led 22-17, won 39-17 24-7 at Clemson down 17-7, won 31-24 28-0 at Boston College down 10-3, led 31-10 38-0 vs. Southern Miss led 14-3 and 52-3 31-0 vs. #5 LSU down 17-14, led 45-17

FSU Defense: 3 Pts. or Fewer Allowed in Back-to-Back Seasons - ACC

Syracuse	38-3 (2022), 41-3 (2023)
Wake Forest	52-0 (2012), 59-3 (2013),
	43-3 (2014)
UNC	13-0 (1996), 20-3 (1997)
Georgia Tech	49-3 (1996), 38-0 (1997)
NC State	62-3 (1993), 34-3 (1994)
Clemson	57-0 (1993), 17-0 (1994)

Most Rush Yards in Doak Campbell Stadium Greg Allen vs. W. Carolina

200	Trey Benson vs. Va. Tech	2023
212	Victor Floyd vs. S. Carolina	1985
555	Dalvin Cook vs. Miami	2015
266	Dalvin Cook vs. USF	2015
322	Greg Allen vs. W. Carolina	1981



at Clemson

vs. Clemson

vs. NC State

at Louisville

9/9/2023

10/23/2021

11/18/2023

12/12/2020

vs. Penn State

vs. ULM

at Miami

vs. Notre Dame



HONORS

OL KETONDRE JONES

CFN Second-Team Preseason All-ACC

DL FABIEN LOVETT

Senior Bowl Watch List • CFN Second-Team Preseason All-ACC

LB DJ LUNDY

Paul Hornung Award Honor Roll (vs. Boston College)

P ALEX MASTROMANNO

Ray Guy Award Semifinalist • Ray Guy Award Ray's 8 (vs. Pitt and Clemson)

HC MIKE NORVELL

Bear Bryant Awards Coach of the Year Watch List • Bobby Dodd Coach of the Year Midseason Watch List

LS JAMES ROSENBERRY JR.

Patrick Mannelly Award Watch List

OL ROBERT SCOTT JR.

Senior Bowl Watch List

OL MAURICE SMITH

Rimington Trophy Watch List • CFN Second-Team Preseason All-ACC

WR/KR DEUCE SPANN

ACC Special Teams Player of the Week (vs. Duke)

QB JORDAN TRAVIS

Walter Camp Award, Maxwell Award & Davey O'Brien Award
Semifinalist • Unitas Golden Arm Top 10 Finalist • Davey O'Brien
National Quarterback of the Week (vs. Duke) • ACC Quarterback
of the Week (vs. Pitt, Duke & LSU) • Witten Man of the Year
Semifinalist • Davey O'Brien Great & & Manning Star of the
Week (vs. Wake Forest, Duke, Clemson & LSU) • Maxwell Award
Player of the Week (vs. LSU) • Good Works Team nominee •
Manning Award & Senior Bowl Watch Lists • CFN First-Team
Preseason All-ACC • No. & ESPN Top 100

DB GREEDY VANCE JR.

CFN Second-Team Preseason All-ACC

DL JARED VERSE

Lott IMPACT Semifinalist • Lombardi Award Semifinalist • Nagurski Trophy, Bednarik Award, Walter Camp & Senior Bowl Watch Lists • Wuerffel Trophy nominee • ESPN Preseason All-American • AP & The Sporting News First-Team Preseason All-American • Preseason All-ACC • CFN First-Team Preseason All-ACC • No. 9 ESPN Top 100

OL DARIUS WASHINGTON

ACC Offensive Lineman of the Week (vs. Virginia Tech)

WR JOHNNY WILSON

Biletnikoff Award & Senior Bowl Watch Lists • The Sporting News Second-Team Preseason All-American • Preseason All-ACC • CFN First-Team Preseason All-ACC • No. 61 ESPN Top 100

OFFENSIVE LINE

Joe Moore Award Semifinalist

» The Noles ran out to a 22-0 lead in the first quarter behind a pair of Johnny Wilson touchdown catches and Lawrance Toafili's 28-yard run. It was the most points scored and largest lead after the first 15 minutes for an ACC team against an FBS opponent this season. It was FSU's largest first-quarter margin since a 28-0 lead over Charleston Southern on Sept. 10, 2016. The last time FSU held at least a 22-point lead at the end of the first quarter against an FBS opponent was a 28-0 lead over Syracuse on Nov. 16, 2013.

» As a team, FSU ran for 282 yards on 36 carries (7.83 yards per rush).

FSU SNAPS NATION'S LONGEST ACTIVE CONFERENCE HOME WIN STREAK

- » Jordan Travis connected with Keon Coleman for a 24-yard touchdown in overtime as No. 4 FSU beat Clemson, 31-24, to snap the Tigers' 25-game ACC home winning streak - which was the longest active home conference win streak in the country - and Clemson's 7-game win streak in the series.
- » Clemson fell to 61-3 at home since the beginning of the 2014 season. The 31-24 loss was Clemson's first home loss by more than one point since FSU's 51-14 win on October 19, 2013.
- » The win evened FSU's all-time overtime record at 4-4, and was the Noles first overtime win in a road game. Mike Norvell improved to 1-1 at FSU in extra time.
- » Clemson entered the game 83-1 at home under Dabo Swinney during games it held a 10-point lead.

NOLES WIN ACC OPENER AT BOSTON COLLEGE

- » No. 3 Florida State improved to 16-5 all-time against Boston College with a 31-29 win over the Eagles in both teams ACC opener. FSU has won 12 of the last 13 meetings.
- » Florida State made 10 tackles for loss while allowing 0 TFLs, including sacks, in its win at Boston College. It was the first time in recorded program history FSU did not allow a TFL against an FBS opponent and the first time nationally a team had 10 TFLs while allowing 0 against a Power 5 opponent since Missouri's 2017

win over Florida. The only other time FSU did not allow a tackle for loss in a game was 2012 vs. FCS Murray State.

-	Note	es by AP	Kank
		2023	All-Time
	<u>No. 3</u>	1-0	30-7
	No. 4	8-0	26-6
	No. 5	2-0	29-3
	<u>No. 8</u>	1-0	19-0

Most FSU Points Under Norvell

66-13 vs. Southern Miss

58-13 vs. North Alabama

59-3 vs. UMass

56-35 vs. Duke

FSU in Overtime

W, 31-24

L, 38-41

W, 45-44

W, 23-17

L, 23-26 (3 OT)

L, 10-16

W, 50-44 (2 OT)

L. 20-26

9/23/2023

9/5/2021

9/7/2019

9/20/2014

9/10/2004

11/15/2003

9/26/2002

1/3/2006 (Orange)

NO. 4 NOLES THUMP SOUTHERN MISS, 66-13

- » Florida State improved to 59-18 (.766) all-time in its home opener with a 66-13 win over Southern Miss. FSU is now 15-8-1 all-time against the Golden Eagles.
- » A school-record 102 players appeared for the Seminoles, nearly 20 more than the previous high of 83, set last season against Invisiona.
- FSU scored 31 points in the first half and 35 in the second half. After scoring 31 points in the second half against No. 5 LSU, FSU recorded three straight 31-point halves for just the second time in school history (1988 vs. Louisiana Tech and South Carolina).
- » The Noles 66 points were its most under **Mike Norvell**, most overall since a 77-6 win vs. Delaware State in 2017 and most vs. an FBS opponent since an 80-14 win over Idaho in 2013.
- » FSU held Southern Miss to O-for-1 on fourth down, while the FSU offense was 4-for-5, including 3-for-3 on a touchdown drive in the first half.

NOLES OPEN 1-0 WITH ROUT OF NO. 5 LSU

- » No. 8 Florida State beat No. 5 LSU, 45-24, on Sept. 3 at Camping World Stadium in Orlando, Florida. With the victory, the Seminoles are now 11-0-2 all-time in Orlando, with 10 consecutive wins.
- » FSU improved to 3-0 in season openers played in Orlando, previously defeating No. 11 Ole Miss 45-34 in 2016 and beating Duke 70-26 in 1995. FSU's 45 points against LSU were its most against a ranked opponent since that Ole Miss game in 2016.

37 points FSU 51, #3 Clemson 14 201 35 points FSU 38, #4 Miami 3 198	FSU's Largest Wins vs. AP Top 5				
35 points FSU 38, #4 Miami 3 198	42 points	FSU 48, #5 Kentucky 6	1964		
	37 points	FSU 51, #3 Clemson 14	2013		
	35 points	FSU 38, #4 Miami 3	1984		
23 points FSU 30, #4 Florida 7 200	23 points	FSU 30, #4 Florida 7	2000		
21 points FSU 45, #5 LSU 24 202	21 points	FSU 45, #5 LSU 24	2023		

- » The Noles' 45 points tied for the most against a Top-5 team in a season opener in the poll era (since 1936), and were the most since 1968. The last time a team scored 45 points against a top-5 opponent in a season opener was 1968 when No. 3 Notre Dame defeated No. 5 Oklahoma 45-21 (via ESPN Stats & Info).
- » Florida State scored 45 points against a top-5 opponent for the fifth time in program history and first time since a 51-14 win at No. 3 Clemson in 2013. The other times were a 46-29 victory over No. 2 Virginia Tech in the Jan. 4, 2000, National Championship Game, a 51-31 victory at No. 3 Michigan in 1991 and a 48-6 win over No. 5 Kentucky in 1964.
- » FSU scored 31 points after halftime vs. No. 5 LSU, the most second-half points against a top-5 opponent in program history. It also was the most second-half points nationally against a top-5 opponent in a non-playoff game since September 26, 2020, when Kansas State scored 31 second-half points at No. 3 Oklahoma. That has only happened two other times since the beginning of the 2014 season, both in 2018 Purdue scored 35 second-half points against No. 2 Ohio State and Ohio State scored 38 second-half points against No. 4 Michigan.
- » Quarterback Jordan Travis threw for a career-high four touchdowns and added a fifth on the ground; wide receiver Keon Coleman caught three touchdowns, matching Nick O'Leary in 2013 vs. Pitt for FSU's most in a season opener; and tight end Jaheim Bell scored two touchdowns, one rushing and one receiving. Coleman and Bell were both playing their first games with FSU.





RECORDING FSU

100-YD RUSHING GAMES			
Trey Benson (6) Virginia Tech, 2023		200	
	at Syracuse, 2022	163	
	at Miami, 2022	128	
	Georgia Tech, 2022	111	
	Florida, 2022	111	
	Duquesne, 2022	105	
Jordan Travis (5)	at North Carolina, 2021	121	
	Syracuse, 2021	113	
	at NC State, 2022	108	
	North Carolina, 2020	107	
	at Florida, 2021	102	
Lawrance Toafili (2)	Duke, 2020	117	
	Duquesne, 2022	101	

100-YD RECEIVING GAMES

Keon Coleman (5)	at Michigan, 2022	155*
	vs. Syracuse, 2023	140
	vs. LSU, 2023	122
	at Washington, 2022	116*
	Indiana, 2022	107*
Johnny Wilson (5)	vs. Oklahoma, 2022 (Cheez-It)	505
	at Louisville, 2022	149
	Georgia Tech, 2022	111
	at Boston College, 2023	105
	vs. LSU, 2023	104
Jaheim Bell (2)	Vanderbilt, 2021	136**
	North Carolina, 2021 (Belk)	159**
Trey Benson (1)	at Wake Forest, 2023	100
Ja'Khi Douglas (1)	at Pitt, 2023	115
Kyle Morlock (1)	Erskine, 2021	104***
*at Michigan State	**at South Carolina ***at Shor	ter

250-YD PASSING GAMES

Jordan Travis (16)	vs. Oklahoma, 2022 (Cheez-It)	418
	Georgia Tech, 2022	396
	at Pitt, 2023	360
	at Wake Forest, 2023	359
	vs. LSU, 2023	342
	Boston College, 2022	321
	at Clemson, 2023	289
	vs. Syracuse, 2023	284
	Wake Forest, 2022	281
	Miami, 2021	274
	Florida, 2022	270
	Duke, 2023	268
	Miami, 2023	265
	vs. LSU, 2022	260
	Clemson, 2022	254
	at Boston College, 2021	251

10-TACKLE GAMES

Tatum Bethune (10)	USF, 2021	18*
	East Carolina, 2021	17*
	at NC State, 2022	14
	UConn, 2021	14*
	Tulane, 2021	11*
	at Memphis, 2020	11*
	Florida, 2022 (Gasparilla)	10
	at Louisville, 2022	10
	at Cincinnati, 2021	10*
	Cincinnati, 2020	10*
Kalen DeLoach (1)	Miami, 2023	10
Akeem Dent (1)	at Louisville, 2022	10
DJ Lundy (1)	at Clemson, 2021	11
Jared Verse (1)	Stony Brook, 2020	10**
*ai	t UCF **at Albany	

ACTIVE STREAKS

- » No. 5 Florida State enters Saturday's ACC Championship with the nation's 3rd-longest active win streak, at 18 games. That is the 2ndlongest in school history and 3rd-longest in ACC history.
- » FSU's 18-game win streak is the Noles' longest since an ACC- and school-record 29-game streak between 2012 and 2014.
- » During its winning streak FSU has outscored opponents 718-310.
- » FSU has the 3rd-longest streak without allowing 30 points at 12 games, one of just four teams to not allow a 30-point game this season. The last time FSU did not allow 30 points in a regular season was 2015. FSU is allowing just 16.75 points per game and 6.0 points per game in the second half.
- » FSU had a 14-game streak scoring 30+ points snapped in a 24-7 win at Pitt. That 30-point streak was the 2nd-longest in ACC history.
- FSU is 25-1 when scoring at least 30 points under Mike Norvell.
- » FSU is 12-0 for the 4th time in school history.
- The Noles have won 26 consecutive games against unranked opponents when ranked in the top-5 of the AP Poll, a streak dating back to 2013. Overall, FSU is 156-29 when ranked in the top-5 (11-0 in 2023), and 106-6 in the top-5 against unranked opponents (10-0 in 2023).

TRAVIS TOPS FSU TOUCHDOWN, TOTAL OFFENSE LISTS

- » Tate Rodemaker became the third Seminole in program history to make his first or second career start at Florida - and first to win - when he led FSU to a 24-15 victory over the Gators. Rodemaker was making his first start since 2020 and averaged 11.2 yards per completion.
- » In relief against North Alabama, Rodemaker's completed a career-high 13 passes for 217 yards and two touchdowns.
- » For the season, Rodemaker is 32-for-56 for 510 yards and 5 touchdowns with O interceptions.
- » Rodemaker has a career-high two touchdowns in 2022 at Louisville and in 2023 against Southern Miss and North Alabama.
- Rodemaker is one of six quarterbacks with a perfect record as starting OB at FSU - Don Gladden (3-0), Rodemaker (2-0), Norman Eubanks (2-0), Bill Driver (2-0), Ed Trancygier (1-0) and Dan Kendra (1-0).
- » Maxwell and Davey O'Brien Semifinalist Jordan Travis is Florida State's all-time leader in total touchdowns and total offense, feats he reached earlier this season. He also holds FSU's career records for rushing yards and rushing touchdowns for a quarterback. Travis will miss the remainder of the season with a leg injury.
- Travis led FSU to a 27-20 win over Miami to become the first quarterback in FSU history with three wins as the starting quarterback against the
- » Travis threw a touchdown in 22 straight games, FSU's longest stretch since 2013 Heisman Trophy winner Jameis Winston (27, 2013-14).
- Travis's touchdown pass against the Hurricanes was his 65th as a Seminole, tying Winston for 2nd in program history. His 28 wins as starting quarterback are tied for 2nd in FSU history.
- Travis has just two turnovers this year interceptions against LSU and Duke - and has nine games with no turnovers.
- » Missing a pair of Biletnikoff Award candidates in Keon Coleman and Johnny Wilson at Pitt. Travis threw for a season-high 360 yards and accounted for a touchdown in the air and on the ground.
- Travis accounted for multiple touchdowns in an FSU-record 16 consecutive games, tied for the 2nd-longest streak in the ACC over the last 20 years (2020 Heisman Trophy finalist Trevor Lawrence had 17; 2021 Heisman Trophy finalist Kenny Pickett also had 16). His 97 career touchdowns are the most in FSU history and his 98 total touchdowns (including one at Louisville) are 10th in ACC history.
- Travis tied his own FSU record from 2020 with a rushing and passing touchdown in four straight games.
- Travis's 31 career rushing touchdowns give him sole possession of 4th on FSU's career list, breaking a tie with running backs Amp Lee and Devonta Freeman. He is tied for 7th in ACC history for rushing touchdowns by a quarterback.
- With seven rushing touchdowns this year, Travis became the first player in FSU history and the only active player nationally to have seven rushing touchdowns in four consecutive seasons.
- Travis is 3rd in FSU history with 633 completions.
- Travis ranks 16th in FSU single-season history with 2,756 passing yards this season and 17th with 20 passing touchdowns and 207 completions in 2023.

Longest Active Win Streaks

		Next Opponent
Georgia	29	vs. Alabama
Washington	19	vs. Oregon
Florida State	18	vs. Louisville

Longest Active Streak w/o Allowing 30 Points

Penn State	17
_ Georgia	13_
Florida State, Michigan	12

JORDAN TRAVIS IN THE FSU RECORD BOOKS

Career Total Uffense		
1. JORDAN TRAVIS (2019-PR)	10,554	
2. Chris Weinke (1997-2000)	9,473	

lotal louchdowns	
1. JORDAN TRAVIS (19-PR)	97
2. Chris Weinke (1997-00)	81

Career QB Rushing Ya	rds
1. JORDAN TRAVIS (2019-PR)	1,910
2 Charlie Ward (1989-93)	889

Career TD Passes 1. Chris Weinke (1997-2000) 2. JORDAN TRAVIS (2019-PR) 2. Jameis Winston (2013-14)

Career Pass Yards	
1. Chris Weinke (1997-2000)	9,839
2. JORDAN TRAVIS (2019-PR)	8,644

Carper Wine for NR

טמוכטו אווווט וטו עט	
1. Chris Weinke (1997-2000)	32
2. JORDAN TRAVIS (2019-PR)	28
2. Chris Rix (2001-04)	28

Gareer Gunipieciuns	
1. Chris Weinke (1997-2000)	650
2. Drew Weatherford (2005-08)	644
3. JORDAN TRAVIS (2019-PR)	633

Career Completion Pct.		
1. E.J. Manuel (2008-12)	.669	
2. Jameis Winston (2013-14)	.660	
3. JORDAN TRAVIS (2019-PR)	.625	

Career Rushing TDs	
1. Dalvin Cook (2014-16)	46
2. Greg Allen (1981-84)	44
3. Warrick Dunn (1993-96)	37
4. JORDAN TRAVIS (2019-PR)	31

JORDAN TRAVIS IN THE ACC RECORD BOOKS *includes 2018 stats from Louisville Rush TDs by QB

4. 3x, last:	
Eric Dungey, Syracuse 2015-18	35
7. JORDAN TRAVIS (2019-PR)	3.
7. Brandon Connette, Duke 2011-13	3

Kush Yards by ŲB	
10. Eric Dungey, Syracuse 2015-18	1,993
11. JORDAN TRAVIS (2019-PR)	1,950

Career lotal louchdow	/ns
I. Kenny Pickett, Pitt 2017-21	102
N INRNAN TRAVTS (2019-PR)	98

Lareer Total Uffens	е
12. Trevor Lawrence, Clem 2018-20	11,041
13. IORDAN TRAVIS (19-PR)	10.665





NATIONAL TEAM STATS

(xx) is teams ranked in category			
Category	NCAĀ	ACC	Value
3rd Down Conversion Pct (130)	60	7	0.405
3rd Down Conversion Pct Defense (130)	5	5	0.285
4th Down Conversion Pct (130)	68	9	0.5
4th Down Conversion Pct Defense (130)	54	7	0.48
Blocked Kicks (59)	29	4	2
Blocked Kicks Allowed (130)	45	7	<u>_</u>
Blocked Punts Allowed (128)	72	<u>ii </u>	
Completion Percentage (130)	52	4	0.629
Defensive TDs (61)	24	3	2
Fewest Penalties (130)	92	10	79
Fewest Penalties Per Game (130)	94	10	6.58
Fewest Penalty Yards (130)	105	11	728
Fewest Penalty Yards Per Game (130)	106	11	60.67
	19		
First Downs Defense (130)		4	203
First Downs Offense (130)	59	8	251
Fumbles Lost (130)	11	<u>l</u>	3
Fumbles Recovered (130)	48	7	
Kickoff Return Defense (130)	111	8	22.85
Kickoff Returns (130)	3	1	27.08
Net Punting (130)	4	2	43.54
Passes Had Intercepted (130)	5	1	5
Passes Intercepted (129)	73	8	9
Passing Offense (130)	26	2	276.5
Passing Yards Allowed (130)	10	3	175.3
Passing Yards per Completion (130)	21	1	13.71
Punt Return Defense (130)	47	5	6.2
Punt Returns (130)	31	4	11.04
Red Zone Defense (130)	23	6	0.771
Red Zone Offense (130)	26	1	0.898
Rushing Defense (130)	45	5	140.2
Rushing Offense (130)	66	10	156.2
Sacks Allowed (130)	46	5	1.67
Scoring Defense (130)	11	1	16.8
Scoring Offense (130)	10	î	38.8
Tackles for Loss Allowed (130)	49	5	5.17
Team Passing Efficiency (130)	21	1	155.64
Team Passing Efficiency Defense (130)	5	5	100.32
Team Sacks (129)	7	1	3.17
Team Tackles for Loss (130)	20	5	6.8
			29:38
Time of Possession (130)	68	8	
Total Defense (130)	20	3	315.5
Total Offense (130)	31	4	432.8
Turnover Margin (130)	5	1	0.92
Turnovers Gained (130)	65	8	<u>16</u>
Turnovers Lost (130)	1	<u>l</u>	5
Winning Percentage (130)	1	1	1.000

NATIONAL INDIVIDUAL STATS

Individual Top 50				
Player Category NCAA/Conf Value				
T. Benson	Rushing TDs	12/2	14	
Total TĎs		15/2	15	
	Rush Yards/Carry	30/3	6.07	
	Total Points Scored	48/6	90	
K. Coleman	Receiving TDs	9/1	11	
	Punt Returns	10/2	12.0	
	Total TDs	44/6	11	
K. DeLoach	Sacks	32/4	0.64	
R. Fitzgerald	Field Goal Pct.	5/2	0.938	
	Total Points Scored	21/2	102	
	Scoring	22/3	8.5	
	Field Goals/Gm.	45/9	1.25	
Jar. Jones	Total Interceptions	46/6	3	
A. Mastromanno	Punting	13/3	46.0	
D. Spann	Kickoff Return TDs	6/2	<u>l</u>	
J. Travis	Points Resp. For/Gm.	24/3	14.7	
	Passing Yards/Comp.	25/3	13.31	
	Passing Efficiency	26/2	154.5	
	Passing Yards/Att.	27/2	8.51	
	Passing Yards/Gm.	32/2	250.5	
	Points Resp. For	32/3	162	
	Passing Yards	34/3	2,756	
	Total Offense	35/3	266.5	
	Passing TDs	41/4	50	
	Completion Pct.	43/3	0.639	
	Completions/Gm.	45/4	18.82	

- » Travis's six career 300-yard passing games are tied with 1993 Heisman Trophy winner Charlie Ward for 10th in FSU history.
- » Travis became FSU's career total offense leader against No. 16 Duke, when he completed a career-high 27 passes for 268 yards and added 62 rushing yards, with three total touchdowns. He passed 2000 Heisman Trophy winner Chris Weinke (9,473) for FSU's total offense record.
- » At Clemson, Travis was 21-for-37 for 289 yards and three more touchdowns two passing, one rushing to lead FSU to a 31-24 overtime win, snapping the Tigers' 7-game win streak in the series and 25-game home conference winning streak.
- » Travis's game-winning TD pass to Keon Coleman from 24 yards in the first overtime set a new FSU record for TD responsibility, also passing Weinke (81).
- » With Travis at the helm, Florida State produced more than 500 yards of offense in back-to-back road games for the first time since 2001. Travis had four touchdowns and FSU had 508 yards of offense at Wake Forest, followed by 501 yards of offense at Pitt.
- » Travis has thrown two interceptions this season, the 2nd-fewest nationally among quarterbacks with at least 200 attempts. As a team, the Noles have committed just five turnovers, the fewest in the country.
- » With 8,715 career passing yards and 1,950 career rushing yards, Travis is one of four active members of the 8,000-1,900 club.
- » Travis passed for 342 yards with a career-high four touchdown passes in FSU's 45-24 win over No. 5 LSU. He tied his career high with five total TDs after adding a one-yard touchdown run and was named the ACC QB of the Week and Maxwell Award Player of the Week.
- » Nationally, he is the only player with at least four touchdown passes and a touchdown run against a Top-5 team in the regular season over the past 10 seasons.
- » Travis's QBR in the second half against LSU was 99.9, the highest for any player in the country since FSU's Heisman Trophy winner Jameis Winston had a perfect 100.0 in the first half against Maryland in 2013 (min. 10 attempts, per ESPN Stats & Info).
- » At Wake Forest, Travis completed 22 passes for 359 yards, including an 80-yard touchdown to Trey Benson, the longest completion of his career and FSU's longest pass since 2019.
- » Travis accounted for 306 of FSU's 351 first-half yards against the Demon Deacons, leading the Noles to a 34-7 halftime advantage. The last time FSU had 34 points and 350 yards in the first half against a Power 5 team was 2013 vs. Syracuse.
- » With two rushing touchdowns against Syracuse, Travis has seven career games with multiple rushing touchdowns.
- » In 2022, Travis was the fourth FSU player with at least 3,000 total yards and 30 total touchdowns in a season, joining Heisman Trophy winners Charlie Ward in 1993, Chris Weinke in 2000 and Jameis Winston in 2013.
- » True freshman **Brock Glenn** scored his first career touchdown against North Alabama.

COLEMAN AMONG BILETNIKOFF FAVORITES

- » Junior receiver **Keon Coleman** is one of 10 Biletnikoff Award semifinalists. His ACC-leading 11 receiving touchdowns this season are 8th in FSU history and 9th nationally in 2023.
- » Coleman wore a Peter Warrick t-shirt during warmups before the Syracuse game and ended it by joining Warrick as the only Seminoles with over 100 receiving and punt return yards in a game.
- » Coleman caught nine passes for 140 yards and a 58-yard touchdown and added six punt returns for 107 yards, with a 72-yard return. Warrick had a pair of 100-100 games in his Seminole career.
- » Coleman's 247 all-purpose yards rank 14th in FSU single-game history.
- » <u>Coleman caught a one-handed pass</u> in the first quarter, one of many highlights for the junior against the Orange. His 72-yard punt return is the longest non-TD punt return in FSU history and 18th-longest overall; it is FSU's longest PR since 2018 and the longest return in the ACC this year, and his 107 punt return yards are 5th-most in a game nationally in 2023.
- Coleman caught a 24-yard TD in overtime that proved to be the game winner at Clemson and got FSU on the board with a 7-yard score in the second quarter.
- » Coleman caught nine passes for 122 yards vs. No. 5 LSU, and his three touchdown catches were the most for a Seminole in his FSU debut. His three TD catches were the most for a Seminole since Auden Tate caught three in the 2017 Independence Bowl; are tied for the most in the ACC this season; and was FSU's first three-TD game in a season opener since Nick O'Leary now in his first year on FSU's staff caught three at Pitt in 2013 to begin FSU's national championship run.
- » Coleman added three catches for 48 yards and another touchdown against Southern Miss. He produced a <u>highlight-reel hurdle</u> in the second quarter of the Noles 66-13 win before catching a six-yard touchdown on the following play.
- » Coleman had 7 catches, 66 yards and two more touchdowns at Wake Forest.
- » After missing the Pitt game, Coleman had a 57-yard punt return that set up a 6-yard touchdown pass from Travis to Coleman in the fourth quarter against Miami.
- » Coleman and Johnny Wilson were both on the preseason Biletnikoff Watch List. Wilson added seven catches for 104 yards against LSU, the first time since 2018 at NC State that FSU had multiple players cross the 100-yard receiving mark. Wilson led FSU with 105 receiving yards at Boston College, his 5th career 100yard game.

100 Receiving + Punt Return Yards, Same Game Keon Coleman vs. Syracuse, 2023 140 rec. yards, 107 PR yards Peter Warrick at UNC, 1999 103 rec. yards, 115 PR yards Peter Warrick at Clemson, 1997

249 rec. yards, 123 PR yards

Single-Season TD Catches FSU History 1. Kelvin Benjamin, 2013 15

1. Kelvin Benjamin, 2013	15
1. Andre Cooper, 1995	15
3. Anquan Boldin, 2003	13
3. Barry Smith, 1972	13
5. 3 players, last:	
Greg Carr, 2006	12
8. 6 players, last:	
Keon Coleman, 2023	11



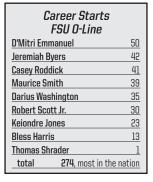
ACTIVE LEADERS (FSU STATS ONLY) Rushes Jordan Travis 409 1,910 **Rushing Yards** Jordan Travis Rushing Touchdowns Jordan Travis 31 633 Completions Jordan Travis 8,644 Passing Yards Jordan Travis Passing Touchdowns Jordan Travis 65 Receptions Johnny Wilson 85 1,493 **Receiving Yards** Johnny Wilson Receiving Touchdowns Keon Coleman 11 **Points Scored** Ryan Fitzgerald 286 10,554 Total Offense Yards Jordan Travis Punt Return Yards Keon Coleman 300 Kickoff Return Yards 254 Ja'Khi Douglas All-Purpose Yards Trey Benson 2,376 Punt Average Alex Mastromanno 43.6 <u>Tackles</u> Kalen DeLoach 207 Tackles for Loss Jared Verse 26.0 16.0 Jared Verse Sacks Interceptions Jarrian Jones 19 Passes Defended Renardo Green Forced Fumbles Dennis Briggs Jr. 5 Kalen DeLoach 5 5 Akeem Dent Conrad Hussey Patrick Payton **Fumble Recoveries** Dennis Briggs Jr. 5 Shyheim Brown Jared Verse **Blocked Kicks** Jared Verse

THE NOLES RECORD			
	2023	under Norvell	
in September	4-0	7-6	
in October	4-0	10-6	
in November	4-0	10-4	
in December	0-0	2-0	
ACC home games	4-0	10-6	
ACC road games	4-0	9-7	
non-con home games	2-0	7-2	
non-con road games	1-0	1-1	
non-con neutral games	1-0	3-0	
AP ranked home games	1-0	2-3	
AP ranked road games	0-0	0-3	
AP ranked neutral games	1-0	1-0	
games decided by 1-8 pts	3-0	11-7	
games decided by 9-20 pts	3-0	5-5	
games decided by 21+ pts	6-0	14-4	
when scoring 0-9 pts	0-0	0-0	
when scoring 10-19 pts	0-0	0-8	
when scoring 20-29 pts	3-0	5-7	
when scoring 30+ pts	9-0	25-1	
when allowing 0-9 pts	5-0	6-0	
when allowing 10-19 pts	5-0	8-2	
when allowing 20-29 pts	5-0	11-3	
when allowing 30+ pts	0-0	5-11	
day games (before 6pm)	7-0	17-9	
night games (after 6pm)	5-0	13-7	
in overtime	1-0	1-1	
scoring first	6-0	19-5	
opponent scores first	6-0	11-11	
leading after 1st Q	5-0	17-4	
trailing after 1st Q	5-0	9-8	
leading after 2nd Q	7-0	21-3	
trailing after 2nd Q	4-0	8-12	
leading after 3rd Q	9-0	26-3	
trailing after 3rd Q	2-0	2-13	
with 100-yd rusher	1-0	12-5	
with 100-yd receiver	5-0	9-2	
with 300-yd passer	3-0	6-0	

- » Wilson has led FSU in receiving yards a team-high six times in 2023 vs. Florida (64 yards), Miami (82), Duke (58), Virginia Tech (54, with 2 touchdowns), at Clemson (94) and at Boston College (105). Coleman led FSU in receiving yards against LSU (122), Southern Miss (48) and Syracuse (140). Running back Trey Benson and receiver Ja'Khi Douglas led FSU in receiving with their first career 100-yard games Benson with 100 at Wake Forest and Douglas with 115 at Pitt while tight end Jaheim Bell caught two passes for 59 yards vs. North Alabama, including a season-high 49-yard catch.
- » Wilson caught his first two TDs of the year against the Hokies. His 82 receptions and 1,493 receiving yards at FSU are active career highs on the team.
- » Douglas's six catches and 115 yards against the Panthers were both career highs. He had a 62-yard catch against Miami, the 2nd-longest of his career and FSU's 3rd-longest of the season.
- » Coleman was one of a season-high 11 players to catch a pass against the Golden Eagles. True freshmen Hykeem Williams and Destyn Hill caught the first passes of their career, while true freshman Vandrevius Jacobs caught a 13-yard touchdown on his first career catch in the second half.
- » Hill made his first career start and caught a career-long 30-yard pass against Virginia Tech. Kentron Poitier earned his first career start against Syracuse.
- » Williams scored his first career TD on a 44-yard catch-and-run vs. Syracuse. For the season, 20 Seminoles have scored at least one touchdown.
- » Receiver Deuce Spann did a bit of everything through two games completed a 17-yard pass on 3rd-and-1 against LSU, his first career pass attempt; had a 15-yard run against Southern Miss, and caught a 23-yard pass against the Golden Eagles.
- » Spann electrified the Doak Campbell Stadium crowd with a 99-yard kickoff return for a TD against No. 16 Duke that began FSU's 31-3 scoring run to turn a 10-point deficit into an 18-point victory.
- » Junior **Darion Williamson** caught a 10-yard touchdown to open the scoring against Southern Miss, the first touchdown of his career. His start at Pitt was the first of his career.
- » In his first game as a Seminole, Bell scored FSU's final two touchdowns of the night against LSU a 44-yard catch and run, the Noles longest play of the evening, and a four-yard run. The last player with a rushing and receiving touchdown in a season opener for FSU was Nick Maddox in 2000 at Duke.
- » Bell led FSU with five catches for a season-high 76 yards at Boston College, including a 19-yard touchdown and a 39-yard catch and run to the one-yard line in the second half. His eight catches against No. 16 Duke were a career high.
- » Bell caught four passes for 87 yards against Syracuse, the most receiving yards for an FSU tight end since O'Leary had 97 yards against Georgia Tech in the 2014 ACC Championship Game.
- » Bell and Kyle Morlock both crossed 1,000 career receiving yards in the win vs. No. 16 Duke. Morlock caught four passes for 80 yards at Pitt, aided by a 63-yard catch that was the longest for an FSU tight end since 2019. It was Morlock's longest career catch and the Noles 2nd-longest pass play of the year.
- » Tight end Markeston Douglas caught a 42-yard touchdown from Tate Rodemaker in the third quarter against Southern Miss. It was Douglas's third career touchdown and the longest catch of his career. He added a 22-yard touchdown catch from Jordan Travis at Pitt.
- » Preston Daniel caught his second career touchdown at Boston College. Brian Courtney accounted for FSU's only two-point conversion this year, on a run against Virginia Tech. He also caught a two-point try vs. Oklahoma in last year's Cheez-It Bowl.

DEPTH & EXPERIENCE ON THE OFFENSIVE LINE

- » Boston College did not record a tackle for loss, including sacks, in the Noles win in Week 3. It was the first time against an FBS opponent - and just the second time in school history - that FSU did not allow a TFL in a game.
- » For the second consecutive season, Florida State did not allow a sack against LSU, keeping quarterback Jordan Travis clean against the No. 5 team in the country. BC has also not tallied a sack against the Noles over the last two seasons.
- » Seven of FSU's 17 times not allowing a sack in the past decade have come under head coach Mike Norvell.
- » Florida State has nine offensive linemen that have started a game in their career, including six with at least 30 starts and three with 40 D'Mitri Emmanuel (50), Jeremiah Byers (42), Casey Roddick (41), Maurice Smith (39), Darius Washington (35) and Robert Scott Jr. (30).
- » Keiondre Jones (23), Bless Harris (13) and Thomas Shrader (1) have also started in their career.
- » Jones earned his first start as a Seminole at Florida; he was the right guard. Emmanuel started the first 11 games at right guard before starting as the left guard against the Gators.
- » Florida State entered 2023 with the most games played and the most games started on the offensive line, combining for 214 starts and 307 appearances.
- » All eight players on Florida State's two-deep offensive line depth chart are juniors or seniors, and all eight are in at least their fourth year playing college football.
- » Washington started at center against Southern Miss and Boston College, and at left tackle against Virginia Tech, Syracuse, Pitt, Miami, North Alabama and Florida. For his career, he has 21 starts at left tackle, 11 at right tackle and 3 at center.
- » FSU has earned three ACC Offensive Lineman of the Week honors this season: Harris against No. 5 LSU, Emmanuel was a co-winner against Southern Miss, and Washington won against Virginia Tech.
- » Against Southern Miss on Sept. 9, FSU ran 37 times for 306 yards, an average of 8.3 yards per carry. Behind Trey Benson's 200-yard game on just 11 carries against Virginia Tech, FSU ran for 7.8 yards per carry (282 yards on 36 rushes).







AP TOP 25			
Team	Previous	Points	
1. Georgia (12-0)	1	1540 (52)	
2. Michigan (12-0)	3	1495 (10)	
3. Washington (12-0)	4	1413	
4. Florida State (12-0)	5	1358	
5. Oregon (11-1)	6	1277	
6. Ohio State (11-1)	2	1251	
7. Texas (11-1)	7	1205	
8. Alabama (11-1)	8	1125	
9. Missouri (10-2)	10	1011	
10. Penn State (10-2)	11	961	
11. Ole Miss (10-2)	12	936	
12. Oklahoma (10-2)	13	857	
<u>13. LSU (9-3)</u>	14	809	
14. Arizona (9-3)	16	712	
15. Louisville (10-2)	9	689	
16. Notre Dame (9-3)	17	592	
<u>17. Tulane (11-1)</u>	18	557_	
18. Iowa (10-2)	20	458	
19. Oklahoma State (9-3)	21	407	
20. Liberty (12-0)	22	293	
21. NC State (9-3)	21	269	
21. Oregon State (8-4)	15	269	
23. Toledo (11-1)	23	176	
24. James Madison (11-1)	24	121	
25. SMU (10-2)	NR	108	
FSU opponent in 2023			

AFCA COACHES POLL			
Team	Previous	Points	
1. Georgia (12-0)	1	1571 (59)	
2. Michigan (12-0)	3	1506 (4)	
3. Washington (12-0)	5	1417	
4. Florida State (12-0)	4	1403	
5. Oregon (11-1)	6	1278	
6. Ohio State (11-1)	2	1250	
7. Texas (11-1)	7	1226	
8. Alabama (11-1)	8	1182	
9. Missouri (10-2)	10	1034	
10. Penn State (10-2)	11	967	
11. Ole Miss (10-2)	12	937	
12. Oklahoma (10-2)	13	895	
13. LSU (9-3)	14	780	
14. Louisville (10-2)	9	716	
15. Arizona (9-3)	16	681	
16. Notre Dame (9-3)	17	602	
17. Iowa (10-2)	19	553	
18. Tulane (11-1)	18	549	
19. Oklahoma State (9-3)	21	417	
20. NC State (9-3)	24	303	
21. Oregon State (8-4)	15	253	
22. Liberty (12-0)	55	236	
23. Tennessee (8-4)	23	209	
24. SMU (10-2)	25	135	
25. James Madison (11-1)	NR	79_	
FSU opponent in 2023			

» A week after being named Joe Moore Award semifinalists, FSU had five different players score a rushing touchdown against North Alabama.

ELUSIVE BENSON HEADS RUNNING BACK UNIT

» Returning All-ACC back Trey Benson ranks 12th nationally and 2nd in the ACC with 14 rushing touchdowns, and his 15 total touchdowns are 15th in the country. Twice this season Benson has tied a career-high with three rushing touchdowns, against Southern Miss and last week at Florida, and is the only player in the ACC with multiple three-rushing touchdown games in 2023.

Fewest Rushes in 200-Yd. Game FSU History				
11-200 (18.2 ypc)	Trey Benson vs. Va. Tech	2023		
15-212 (14.1)	Victor Floyd vs. S. Carolina	1985		
19-244 (12.9)	Sammie Smith at ECU	1987		

- » Benson has three rushing TDs in consecutive seasons against the Gators; he is the only Seminole in series history with three rush TDs in a game against Florida.
- » Benson's 14 rushing touchdowns are tied for 7th on FSU's single-season list and his 23 career touchdowns on the ground are tied for 11th. With 1,828 career rushing yards, Benson ranks 18th in FSU history.
- » Benson set the FSU single-game record (min. 10 rushes) with 18.2 yards per carry against Virginia Tech, running for 200 yards and two touchdowns on just 11 rushes.
- » Benson's rushing total is the 2nd-most in the ACC this year (most in a conference game) and the 5th-most in Doak Campbell Stadium's 74-year history.
- » Benson who was named the ACC & Doak Walker Award National Running Back of the Week had second-half touchdown runs of 62 and 85 yards, the first Nole since Chris Thompson in 2012 with multiple 60-yard rushing touchdowns in a game. Those two runs are the longest of his career and two of FSU's three longest runs of the season. His 85-yard run is the longest in the ACC and t-4th-longest nationally in 2023.
- » The last Nole with at least 200 yards was Dalvin Cook in 2016 against Syracuse. Benson and Cook are the only Noles with a 200-yard rushing game since the 1980s.
- » At Wake Forest, Benson led FSU with a career-high 100 receiving yards, the first 100-yard receiving game for an FSU running back since Cook had 106 vs. North Carolina in 2016. Benson added 55 yards on the ground with an 18-yard touchdown, FSU's longest run of the game.
- » Benson had a 55-yard touchdown run and averaged 8.1 yards per rush at Pitt, then scored two touchdowns against Miami.
- » Benson is the 6th player in FSU history with nine rushing touchdowns in multiple seasons.
- » Benson's 80-yard catch at Wake Forest was the longest of his career, and he is responsible for FSU's two longest offensive plays this year (85-yard TD run vs. Virginia Tech). Benson is the first player in FSU history with an 80yard touchdown catch and 80-yard touchdown run in his career; Benson is the only player nationally with an 80-yard catch and run this year.
- » Over the last 20 seasons, only three ACC players have an 80-yard run and catch in same season - Clemson's CJ Spiller in 2006 and Duke's Shaun Wilson in 2015.
- Benson returned a kickoff 93 yards for a touchdown last season against Boston College. Benson is tied for the FSU career record with three 80-yard touchdowns.
- » Benson crossed the 2,000 all-purpose yards mark as a Seminole on his 80-yard catch and has 2,376 over 25 games at Florida State. He reached 1,500 rushing yards as a Seminole in the second half against the Demon Deacons.
- » He is one of two players in the country with a 200-yard rushing game on 11 or fewer carries this year.
- » As a team, FSU ran for 282 yards on 36 carries (7.8 ypc) against Virginia Tech. Lawrance Toafili had six carries for 50 yards and a 28-yard touchdown, his first of the season. Benson and Toafili combined for 250 rushing yards and were not tackled for a loss.
- » Toafili led FSU with 93 yards on just seven carries against Syracuse, with a 50-yard touchdown run, his longest since his freshman year in 2020. FSU's running backs ran 24 times without a TFL against the Orange, who came in averaging 7.8 TFL per game.
- » Toafili caught a 21-yard touchdown pass against No. 16 Duke his first receiving TD of the season as part of FSU's 21-0 4th quarter.
- » Against Southern Miss, FSU ran for 306 yards and 8.3 ypc, with Benson leading the way with 79 yards on nine carries and three touchdowns, tying a career high. That night, all nine players with a rush - including quarterbacks - had a run of at least nine yards.
- » Toafili ran four times for 41 yards vs. USM, including a 34-yard run. Toafili passed the 1,000-yard rushing mark against the Golden Eagles and enters Saturday with 1,321 rushing yards and 2,011 all-purpose yards.
- » At Boston College, Rodney Hill had 42 yards on five carries, with back-to-back runs of 18 and 12 yards. Hill also caught a five-yard pass, his first career reception. Hill capped the scoring against No. 16 Duke with a 9-yard run his first TD of the season and caught a career-long 48-yard pass at Pitt.
- » Caziah Holmes added a 40-yard touchdown run against USM, his first as a Seminole and third of his career. He had 63 yards on four carries, his first offensive touches as a Seminole. Holmes caught his first pass at FSU for 16 yards against Syracuse and got FSU on the board against No. 16 Duke with a 7-yard TD catch.
- » Holmes had rushing and receiving touchdowns against North Alabama, his first career multi-TD game. Holmes was one of a season-high five Seminoles with a rushing score against the Lions, highlighted by CJ Campbell's 70-yard run.
- » Campbell led FSU with 78 yards against North Alabama; freshman Samuel Singleton Jr. was second with 52 yards in his first career game.

FSU Record for 80-Yd TDs
Trey Benson (3) 93 KOR vs. BC,
85 run vs. VT, 80 rec at WF
Chris Thompson (3) 83 run vs. BYU,
90 run at Miami, 80 run vs. WF
Tamarick Vanover (3) 96 KOR vs. WF,
94 KOR at Miami, 86 rec vs. UVA





COLLEGE FOOTBALL PLAYOFF

	Nov. 21, 2023	
Team	Previous	
1. Georgia (11-0)	1	
2. Ohio State (11-0)	2	
3. Michigan (11-0)	3	
4. Washington (11-0)	5	
5. Florida State (11-0)	4	
6. Oregon (10-1)	6	
7. Texas (10-1)	7	
8. Alabama (10-1)	8	
9. Missouri (9-2)	9	
10. Louisville (10-1)	10	
11. Penn State (9-2)	12	
12. Ole Miss (9-2)	13	
13. Oklahoma (9-2)	14	
<u>14. LSU (8-3)</u>	15	
15. Arizona (8-3)	17	
16. Oregon State (8-3)	11	
17. Iowa (9-2)	16	
18. Notre Dame (8-3)	19	
19. Kansas State (8-3)	21	
20. Oklahoma State (8-3)	23	
21. Tennessee (7-4)	18	
22. NC State (8-3)	NR	
23. Tulane (10-1)	24	
24. Clemson (7-4)	NR	
25. Liberty (11-0)	NR	
FSU	opponent in 2023	

FSU POLL TRACKER (AP)

PS	2	3	4	5	6	7	8	9	10	11	12	13	14	
8	4	3	4	5	5	4	4	4	4	4	4	5	4	

FSU POLL TRACKER (COACHES)

PS	2	3	4	5	6	7	8	9	10	11	12	13	14	
8	5	3	3	4	5	4	4	4	4	4	4	4	4	

FSU POLL TRACKER (CFP)

1	5	3	4	b
4	4	4	5	-

DEFENSE ONE OF NATION'S BEST

- » Florida State was the only team in the country that did not allow a passing touchdown in October.
- The Seminoles led the nation in opponent completion percentage (41.7), yards per pass allowed (4.2) and opponent passer rating (72.41) in October while also producing the ACC's best scoring defense (14.0) that ranked 10th nationally.
- » FSU held all four opponents in the month Virginia Tech, Syracuse, No. 16 Duke and Wake Forest - under 150 passing yards, the first time since 1999 that FSU allowed fewer than 150 passing yards in four consecutive games.
- » The Noles held Duke and Wake Forest under 100 passing yards, the second straight season FSU held consecutive conference opponents under 100 passing yards.
- » FSU held six straight opponents to 50 percent of fewer completions, the nation's longest streak in 2023 and the longest at Florida State since 1997. The streak ended when Florida completed 9-of-16 passes for just 86 yards, the 4th opponent FSU held under 100 passing yards and the 6th time FSU did not allow a passing touchdown.
- » The Seminoles are now allowing just 47.6 percent of opponent passes to be completed, the only team in the country under 50 percent. FSU's eight passing touchdowns allowed are the fewest in the ACC and one more than the national leaders.
- » Opponents are converting on just 28.5 percent of third-down opportunities, 5th-best in the country.
- » FSU second-half defense has been remarkable, with opponents scoring just 72 points after halftime (6.0 per game). Taking away a kickoff return and a fumble returned for a touchdown, the defense has allowed 58 points (4.8 per game) in the second half.

VERSE AMONG NATION'S TOP PLAYERS

- » All-ACC defensive end Jared Verse who is a semifinalist for the Lombardi Award and Lott IMPACT Trophy - set a career-high with 2.5 sacks at Florida, part of a season-high 6.0 sacks and 11.0 tackles for loss for the Seminoles.
- » Verse had 3.0 tackles for loss against the Gators and forced his first fumble as a Seminole. Verse has five games as a Seminole with multiple sacks, including three this season.
- » Verse is tied with Kalen DeLoach for the team lead with 7.0 sacks. His 3.0 TFL are tied for the team high this year, with Patrick Payton at Wake Forest and Jarrian Jones vs. North Alabama.
- » Verse had 2.0 sacks against Virginia Tech and Wake Forest and is FSU's active leader with 16.0 for his career. His 26.5 career tackles for loss also lead active Seminoles.
- » In FSU's rout of Syracuse, Verse scooped up a fumble caused by Joshua Farmer and returned it 11 yards, his second career fumble recovery.
- » Payton had 2.0 sacks and 2.0 TFL at Florida, his second career multi-sack game. Payton leads FSU with 11.5 tackles for loss.
- At Boston College, Verse added 1.5 tackles for loss and four total tackles.
- Verse ranks 5th nationally among active players with 1.10 TFL per game and 0.67 sack per game in his FBS career.
- » Verse blocked an extra point against North Alabama, the 3rd blocked kick of his career and 2nd at Florida State. It was FSU's first blocked kick of the season.
- » Verse, Payton, Farmer and **Braden Fiske** have started all 12 games on FSU's defensive line this year.
- » Farmer's forced fumble against Syracuse was the first of his career. Farmer has 31 tackles, 6.5 TFL and 5.0 sacks. Farmer and Fiske split a sack vs. Florida.
- » Farmer was FSU's top-rated defender (per PFF) against No. 5 LSU, and earned his third career sack. As redshirt freshmen in 2022, Farmer and Payton tied for the ACC freshman lead with 6.0 tackles for loss.
- » Payton has 35 tackles, 11.5 TFL and 5.0 sacks. Payton is 2nd on the team lead with nine pass breakups, including two against Syracuse and North Alabama. Payton had a career-high seven tackles against the Lions, a team-high.
- » Payton's nine PBUs are the most for a defensive lineman in the ACC this year and tied for 5th overall. No other defensive lineman in the ACC has more than four PBUs this year.
- » FSU had a season-high 11 TFL against North Alabama and Florida. The Noles 6.0 sacks at Wake Forest and at Florida were the most this season and matched their most under head coach Mike Norvell.
- » Payton had a career-high 3.0 TFL at Wake Forest, including a career-best 2.0 sacks, had 2.0 TFL at Boston College and led FSU with 1.5 TFL at Clemson. Payton and Farmer both had a sack against Clemson, and Payton had the game-clinching PBU on Clemson's final pass in overtime.
- » Against Virginia Tech, Payton had 1.5 TFL and forced a fumble as part of a career-best six-tackle game. Farmer had three tackles, including 1.0 for loss.
- » Payton and Farmer are the only Seminoles on defense to make their first career start this season.
- » Fiske registered a season-best five tackles in the wins vs. No. 16 Duke and at Florida. Fiske had 1.0 sack at Florida (split sacks with Verse and Farmer) and his 3.0 sacks on the season have come over the past four games.
- » Fiske has 34 tackles this year, 4.5 TFL and 3.0 sacks this year and has started 36 consecutive games.
- » Fabien Lovett had four tackles against the Blue Devils, including a career-high 2.0 for loss. He tied a career high with five tackles in FSU's 27-20 win over Miami, and added a TFL at Florida.



2023 N. Alabama (50.0), Miami (33.3), Pitt (41.7), Wake Forest (37.5), Duke (36.4), Syracuse (38.7)

997 UNC (43.5), NC State (42.9), Virginia (45.2), Ga. Tech (47.6), Duke (42.9), Miami (45.2)

Verse Multi-Sack Games at FSU

2.5 sacks for 14 yards

2.0 sacks for 14 yards

2.0 sacks for 13 yards

1.5 sacks for 11 yards

2.0 sacks for 17 yards

11/25/2023 at Florida

10/28/2023 at Wake Forest

10/7/2023 vs. Virginia Tech

12/29/2022 vs. Oklahoma

9/4/2022 vs. LSU

1987 Tulane (42.9), Louisville (43.4), S. Miss (15.6), Miami (44.8), Mich. St. (19.0), Memphis St. (44.0), East Carolina (25.0)





ATLANTIC COAST CONFERENCE

	ACC	Overall
Florida State	8-0	12-0
Louisville	7-1	10-2
NC State	6-2	9-3
Georgia Tech	5-3	6-6
Virginia Tech	5-3	6-6
North Carolina	4-4	8-4
Clemson	4-4	8-4
Duke	4-4	7-5
Miami (FL)	3-5	7-5
Boston College	3-5	6-6
Syracuse	2-6	6-6
Virginia	2-6	3-9
Pitt	2-6	3-9
Wake Forest	1-7	4-8

		LONG	PLAYS		
PASSING (20]+]		J. Wilson	LSU	22
T. Benson	WF	80t	K. Morlock	DU	22
K. Morlock	UP	63	M. Douglas	UP	22t
J. Douglas	UM	62	K. Coleman	LSU	21t
K. Coleman	SYR	<u>58t</u>	J. Wilson	ВС	21
J. Bell	UNA	<u>49</u>	J. Wilson	BC	21
R. Hill	UP	48	L. Toafili	DU	21t
J. Bell	LSU	<u>44t</u>	J. Wilson	UM	21
J. Wilson	BC	44	T. Benson	USM	20
H. Williams	SYR	<u>44t</u>			
M. Douglas	USM	42t	RUSHING (15	+)	
K. Coleman	LSU	<u>41</u>	T. Benson	VT	85t
L. Toafili	LSU	<u>41</u>	CJ Campbell	UNA	70t
J. Wilson	CU	41	T. Benson	VT	62t
K. Coleman	LSU	<u>40t</u>	T. Benson	UP	55t
J. Bell	BC	<u>39</u>	L. Toafili	SYR	50t
J. Bell	SYR	39	T. Benson	USM	42t
K. Coleman	CU	38	C. Holmes	USM	40t
J. Bell	WF	38	T. Benson	UM	38t
J. Douglas	UP	37	T. Benson	UF	36t
K. Coleman	USM	34	B. Glenn	USM	34
K. Poitier	WF	33	L. Toafili	USM	34
J. Douglas	WF	33	L. Toafili	VT	28t
K. Morlock	WF	32	T. Benson	UF	26t
D. Hill	VT	30	S. Singleton	UNA	24
K. Coleman	DU	30	C. Holmes	UP	21
J. Douglas	UP	30	J. Travis	DU	20
K. Morlock	USM	<u>29</u>	T. Benson	USM	19t
T. Benson	CU	<u>29</u>	R. Hill	USM	19
K. Coleman	WF	29t	T. Benson	VT	19
D. Hill	UP	<u>29</u>	CJ Campbell	SYR	19
J. Bell	UF	<u>29</u>	T. Benson	SYR	19
V. Jacobs	UNA	28	J. Travis	DU	19
K. Coleman	SYR	<u>27</u>	R. Hill	BC	18
J. Bell	SYR	<u>27</u>	T. Benson	WF	18t
J. Wilson	UM	<u> 26</u>	R. Hill	LSU	17
C. Holmes	UNA	<u>26t</u>	J. Travis	BC	17
J. Wilson	CU	<u> 25</u>	T. Benson	UM	17
K. Coleman	CU	24t	L. Toafili	UNA	17t
K. Coleman	DU	<u>24</u>	C. Holmes	WF	16
K. Coleman	UNA	24t	J. Travis	UNA	16
K. Coleman	UF	24	T. Benson	UF	16
D. Spann	USM	<u>23</u>	L. Toafili	UF	16

LINEBACKERS CONTINUE TO SHINE

- » Florida State's primary linebacker trio Kalen DeLoach, Tatum Bethune & DJ Lundy are FSU's three leading tacklers in 2023.
- » DeLoach ranks 7th in the ACC with a team-high 7.0 sacks on the season. His sacks are the most for a Seminole linebacker since 1993 and tied for the team lead.
- » DeLoach also leads FSU with 63 tackles, is second with 10.5 tackles for loss and was named the ACC Linebacker of the Week after recording FSU's most impactful defensive play of the season at Clemson. The redshirt senior had a 15-yard sack on Clemson QB Cade Klubnik, forcing a fumble,

recovering the fumble and returning it 56 yards for a game-tying TD in the third quarter. DeLoach had seven tackles and one of FSU's eight pass breakups in the contest.

- » It was DeLoach's first career touchdown and FSU's second defensive TD of the year (Jarrian Jones pick-6 vs. Southern Miss). It was FSU's first scoop-and-score since Jermaine Johnson II at Clemson in 2021, and the Noles longest fumble recovery for a touchdown since Derek Nicholson's 75-yard return vs. Wisconsin in the 2008 Champs Sports Bowl.
- » DeLoach led FSU with nine tackles against Virginia Tech, six against No. 16 Duke (tied with Bethune) and eight at Wake Forest (tied with Bethune).
- » DeLoach led FSU with 10 tackles, 2.0 sacks and 2.0 TFL against Miami. Both sacks came on third down, including a pivotal stop in the first quarter, a 10-yard loss that ended with a missed 51-yard field goal.
- DeLoach's 10 tackles were a career high and the first double-digit tackle game for a Seminole this season. His 2.0 sacks were also a career-best.
- » DeLoach passed 200 career tackles in the game and enters the ACC Championship with 207. He earned his 2nd career interception - both in the Swamp - in FSU's 24-15 win at Florida. The Gators entered that game 4th in the country with just four interceptions on the season.
- » Bethune is 2nd on the team with 62 tackles for the year. He led FSU with seven tackles and added a pass breakup and TFL at BC. He had a team-high eight tackles at Wake Forest.
- » Bethune earned his 300th career tackle against No. 16 Duke and enters the ACC title game with 331 for his career. 146 of those have come at Florida State.
- » At Boston College, Lundy earned his <u>first career interception</u> on an impressive, twisting play. Two plays later after a 39-yard **Jordan Travis** pass to **Jaheim Bell** Lundy entered as the fullback and scored on a one-vard plunge, his fourth career touchdown and third rushing score.
- » Lundy is the only player in the country this season and first in the ACC since 2006 with an interception and an offensive touchdown in the same game.
- » It was the first time an FSU player had an interception and a rushing touchdown in the same game since Joe Majors in 1959. ESPN's Lee Corso is the only Nole to accomplish the feat twice, in 1954 and 1955.
- » Lundy added four tackles and 0.5 sack against the Eagles. As a team, FSU had 10.0 TFL at BC. Lundy had six tackles against Syracuse and five more at Wake Forest and Pitt, and the Noles held the Orange to a season-low 3.9 yards per play and just three points.
- » Lundy has 181 tackles in his career.
- > FSU's LB trio accounted for three of its biggest defensive plays against No. 5 LSU: Lundy sacked Jayden Daniels on 4th-and-1 on the Tigers opening drive, LSU's sixth play from inside FSU's 5-yard line. The sack was Lundy's fourth of his career, and he finished with a game- and career-high 1.5 tackles for loss.
- DeLoach had three tackles, and teamed up with safety Shyheim Brown for another sack on 4th down in the FSU red zone.
- » Bethune led both teams with nine tackles, and had a <u>highlight-reel tackle of Daniels on a QB run at the end</u> of the first quarter.
- » The trio has combined for 88 starts at the position in their careers.
- With backups playing much of the game against Southern Miss, freshman Blake Nichelson was FSU's leading tackler with five. Redshirt freshman Omar Graham Jr. earned his first career TFL at Wake Forest.

THORPE AWARD SEMIFINALIST GREEN LEADS DEFENSIVE BACKS

- » Florida State is allowing fewer than a 50 percent completion rate this season (47.6) - the best in the nation - with opponents connecting on just 167 of 351 pass attempts. The Noles eight passing touchdowns allowed are the fewest in the ACC and one behind the national leaders.
- » FSU held all four opponents in October Virginia Tech, Syracuse, No. 16 Duke and Wake Forest - under 140 passing yards, the Noles longest streak since 1999.
- » FSU held six straight opponents to 50 percent completions or fewer, FSU's longest streak since 1998, the longest streak in the nation this year and longest for a Power 5 team since 2019.

	Most Season Sacks for Linebacker FSU History					
I	10.5	Anthony Moss	1990			
I	8.5	Shelton Thompson	1989			
I	8.0	Reggie Freeman	1992			
I	7.5	Chris Cowart	1993			
I	7.0	Kalen DeLoach	5053			
		Kirk Carruthers	1991			

Same Game in FSU History					
2023	DJ Lundy at Boston College				
<u>1959</u>	Joe Majors at Tampa				
<u>1957</u>	Bob Nellums vs. Miami				
<u>1956</u>	Bobby Renn vs. Ohio				
1955	Len Swantic vs. The Citadel,				
	Lee Corso vs. Virginia Tech				
1954	Lee Corso vs. Furman,				
	Harry Massey at Louisville				
<u>1950</u>	Mike Sellers at Troy State				
<u>1949</u>	Ernie Reddick vs. Whiting Field				
1948	Ralph Chaudron vs. Tampa				

Interception & Rushing TD

Takeaways, 2023						
at UF	1:33, 40	DeLoach INT				
vs. UNA	1:17, 30	Jar. Jones INT				
vs. UNA	9:11, 2Q	Jar. Jones FF/FR				
vs. UM	0:40, 40	Jar. Jones INT				
at UP	3:59, 40	C. Hussey FF/S. Brown FR				
at UP	11:14, 4Q	C. Hussey INT				
at UP	14:31, 2Q	F. Cypress FF/FR				
vs. DU	10:15, 20	S. Brown INT				
vs. SYR	0:08, 40	G. Vance INT				
vs. SYR	7:33, 20	J. Farmer FF/J. Verse FR				
vs. VT	1:33, 40	C. Hussey FF/FR				
at CU	0:31, 30	K. DeLoach FF/FR for Touchdown				
at BC	12:22, 30	DJ Lundy INT				
vs. USM	12:17, 30	Jar. Jones INT for Touchdown				
vs. LSU	14:50 40	R. Green INT				
vs. LSU	10:42, 20	A. Thomas FR (punt)				



R. Hill

D. Williamson WF

WF

D. Spann

23

USM

4 Straight Games Allowing

Fewer Than 150 Pass Yds

Syracuse (137), Va. Tech (104)

Clemson (139), Wake Forest (136)

2023 Wake Forest (82), Duke (76),

1999 Maryland (73), Virginia (76),



MULTI-TOUCHDOWN GAMES

WIGEII					
Trey Benson (8)	at Florida, 2023	3 (3 rush)			
	Southern Miss, 2023	3 (3 rush)			
	Florida, 2022	3 (3 rush)			
	Boston College, 2022	3 (2 rush, 1 KOR)			
	Miami, 2023	2 (2 rush)			
	at Wake Forest, 2023	2 (1 rush, 1 rec)			
	Virginia Tech, 2023	2 (2 rush)			
	at Miami, 2022	2 (2 rush)			
Jordan Travis (8)	Syracuse, 2023	2 (2 rush)			
	Florida, 2022	2 (2 rush)			
	Louisiana, 2022	2 (2 rush)			
	at Syracuse, 2022	2 (1 rec, 1 rush)			
	Miami, 2021	2 (2 rush)			
	at North Carolina, 2021	2 (2 rush)			
	North Carolina, 2020	2 (2 rush)			
	at Boston College, 2019	2 (2 rush)			
Keon Coleman (5)	vs. LSU, 2023	3 (3 rec)			
	at Wake Forest, 2023	2 (2 rec)			
	at Clemson, 2023	2 (2 rec)			
	at Washington, 2022	2 (2 rec)*			
	Wisconsin, 2022	2 (2 rec)*			
Jaheim Bell (3)	vs. North Carolina, 2021	2 (2 rec)**			
	vs. LSU, 2023	2 (1 rec, 1 rush)			
	Tennessee, 2022	2 (2 rec)**			
Johnny Wilson (2)	Virginia Tech, 2023	2 (2 rec)			
	at Louisville, 2022	2 (2 rec)			
Ja'Khi Douglas (1)	Duke, 2020	2 (2 rec)			
Caziah Holmes (1)	North Alabama, 2023	2 (1 rush, 1 rec)			
Kyle Morlock (1)	Erskine, 2021	2 (2 rec)***			
Lawrance Toafili (1)	Georgia Tech, 2022	2 (1 rec, 1 rush)			
*at Michigan State **at South Carolina ***at Shorter					

NOLES IN THE NFL (AS OF NOV. 27, 2023)

Player (Pos.)	Years at FSU	Team
Cam Akers (RB)	2017-19	Minnesota Vikings
Brian Burns (DE)	2016-18	Carolina Panthers
Dalvin Cook (RB)	2014-16	New York Jets
Jashaun Corbin (RB)	2020-21	New York Giants
Ronald Darby (DB)	2012-14	Baltimore Ravens
Mario Edwards Jr. (DE)	2012-14	Seattle Seahawks
Cameron Erving (OL)	2010-14	New Orleans Saints
Graham Gano (K)	2005-08	New York Giants
Dustin Hopkins (K)	2009-12	Cleveland Browns
Derwin James (DB)	2015-17	Los Angeles Chargers
Jermaine Johnson II (DE)	2021	New York Jets
Roderick Johnson (OL)	2014-16	Philadelphia Eagles
Derrick Nnadi (DT)	2014-17	Kansas City Chiefs
Jalen Ramsey (DB)	2013-15	Miami Dolphins
Jammie Robinson (DB)	2021-22	Carolina Panthers
Janarius Robinson (DE)	2016-20	Las Vegas Raiders
Asante Samuel Jr. (DB)	2018-20	Los Angeles Chargers
Josh Sweat (DE)	2015-17	Philadelphia Eagles
Keir Thomas (DE)	2021	Los Angeles Rams
DeMarcus Walker (DE)	2013-16	Chicago Bears
Jameis Winston (QB)	2012-14	New Orleans Saints

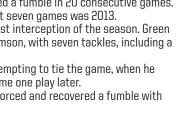
- » On Senior Day against North Alabama, senior defensive back Jarrian Jones became the first player in FSU history with a TFL, sack, forced fumble, fumble recovery and interception in the same game.
- » He is the only player in the country in 2023 with a TFL, sack, FF, FR and INT in the same game.
- » Jones was the first Seminole with a fumble recovery and an interception since Telvin Smith and Bjoern Werner both did it against Boston College in 2011. His 3.0 tackles for loss were a career-high and tied for FSU's most this year (Patrick Payton at Wake Forest; Jared Verse at Florida).
- » Jones' sack and forced fumble were the first of his career; it was his second career fumble recovery and first at FSII
- » Jones recovered his strip sack of UNA's quarterback to set up a Seminole touchdown. All three of Jones' tackles against the Lions were for loss, and his interception in the third quarter set up another score.
- » Jones leads FSU with three interceptions in 2023 and five for his career. Jones added an interception against Miami on the Hurricanes' final play.
- » North Alabama completed 15 passes for 83 yards, just 5.5 yards per completion.
- » The Noles forced three takeaways against Pitt, with the DBs having a hand in all three Conrad Hussey earned his first career interception, Hussey forced a fumble recovered by Shyheim Brown and Fentrell Cypress II forced and recovered a fumble.
- » Thorpe Award semifinalist Renardo Green broke up a career-high three passes at Wake Forest. He is one of 15 players still in the running to be named the nation's top defensive back.
- » No. 16 Duke was 8-for-22 passing for 76 yards, no touchdowns and one interception from Brown, the first of his career. His fumble recovery at Pitt was the second of his career.
- » Florida State allowed just 4.4 yards per pass attempt against Syracuse, holding the Orange to 12-for-31 passing with no touchdowns and a Greedy Vance Jr. interception. Syracuse averaged just 3.9 yards per play and did not score a touchdown against the Seminoles for the second straight season.
- » Wake Forest had 3.2 yards per play (65 plays for 210 yards), including just 75 in the first half.
- » FSU had a 12-game streak with a takeaway snapped at Wake Forest. It was FSU's longest streak forcing a turnover since 2012-14, when the Noles intercepted a pass or recovered a fumble in 20 consecutive games. The last time FSU opened a season with a takeaway in each of the first seven games was 2013.
- » Green notched his first career interception against No. 5 LSU, FSU's first interception of the season. Green was named the ACC co-Defensive Back of the Week in FSU's win at Clemson, with seven tackles, including a 2-yard TFL to start the fourth quarter, resulting in a Clemson punt.
- » Green's biggest tackle was on 3rd-and-1 in overtime with Clemson attempting to tie the game, when he stopped the Tigers from gaining a yard before the Noles ended the game one play later.
- » Hussey extended FSU's streak with a takeaway to 10 games when he forced and recovered a fumble with 1:33 remaining against Virginia Tech. It was his first career takeaway.
- » Brown tied a career high with a game-high 8 tackles at Florida. As a team, FSU allowed just 3.9 yards per play and held the Gators to 86 passing yards.
- » Senior Akeem Dent has started 39 career games and had 7 tackles and forced a fumble at Florida. He has 37 tackles, 2.0 TFL, 0.5 sacks and a team-high 2 forced fumbles this year.

FITZGERALD 11TH IN SCORING IN FSU HISTORY

- » Lou Groza Award semifinalist Ryan Fitzgerald made his first 10 field goals of 2023 and remains perfect on 57 extra-point attempts this season. His 10 straight made field goals to start the year were the most for a Seminole since Lou Groza Award winner Roberto Aguayo in 2014 (14-for-14).
- » Fitzgerald's two 48-yard field goals this season at Clemson and vs. Syracuse - are tied for the 2nd-longest of his career. The kick

at Clemson was Fitzgerald's longest made field goal away from Tallahassee.

- » Fitzgerald is 15-for-16 on field goals. His 57 extra points are 15 more than the next closest kicker in the ACC. He is the first player in school history with multiple seasons of 57 made PAT (was 57-for-58 in 2022), the 4th-most in a season at FSU.
- » Fitzgerald's 72 made kicks are the most in the ACC and rank 7th nationally.
- » Fitzgerald ranks 11th in FSU history with 286 career points, jumping from 20th place to begin the season.
- » Fitzgerald set a career high with 12 points scored against Southern Miss. His nine PAT against the Golden Eagles was also a career best.
- » Ray Guy Award semifinalist Alex Mastromanno is averaging 46.0 yards per punt in 2023, 3rd-best in the ACC and 13th nationally. He has 17 50-yard punts after booting a career-high four against Miami - a 52-yarder downed at the Miami 2; a 55-yarder fair caught at the Miami 18; a 51-yarder out of bounds at the Miami 5; and a 51-yarder downed at the Miami 16. He also added punts of 44, 44 and 46 yards.
- » Mastromanno boomed six punts for a 49.3 average at Clemson, including a massive 59-yard punt; a 57-yard punt; a 52-yard punt; and a 51-yard punt that was downed at the 3-yard line.
- » In the season opener against LSU, Mastromanno punted three times, with a long of 51. None of the punts were returned, and one was muffed and recovered by Azareye'h Thomas. He kicked a 53-yard punt against Southern Miss one of just two punts in the game for FSU.
- » Against Virginia Tech, Mastromanno had a 59-yard punt and averaged 51.5 yards on four punts.
- » FSU's net punting average of 43.54 yards per punt is 2nd-best in the ACC and 4th in the country.



FSU Career Scoring

Dustin Hopkins (K, 2009-12)

Warrick Dunn (RB, 1993-96)

Ryan Fitzgerald (K, 2020-PR)

Dalvin Cook (RB, 2014-16)

466

294

288

286



- **M**
- » Deuce Spann returned a kickoff 99 yards for a touchdown against No. 16 Duke, FSU's second kick return for a score in the last two seasons. Prior to Trey Benson's 93-yard return vs. Boston College last season, FSU had not returned a kickoff for a score since 2013.
- Spann's 99-yard return was the 5th-longest in school history, behind four 100-yard returns. He was named the ACC Special Teams Player of the Week, FSU's second straight return man to win the award (punt returner **Keon Coleman** vs. Syracuse).
 Coleman had a 72-yard punt return vs. Syracuse, a 58-yard punt return against Miami and a 34-yard return at Florida.
- Coleman ranks 3rd nationally with 300 punt return yards this season and is 10th nationally with 12.0 yards per return.
- » Leading 14-0, FSU recovered an onside kick against Southern Miss, its first successful onside recovery since 2021.
- » Florida State blocked its first two kicks of the year against North Alabama a Jared Verse extra point and Liam McCormick on a field goal that was returned for a touchdown by Quindarrius Jones. It was FSU's first blocked FG for a touchdown since 2017.

Longest Kick Return TDs FSU History			
100 yards	Bill Moremen & T.K. Wetherell		
	at Kentucky, 1965		
100 yards Leon Bright vs. Va. Tech,			
100 yards	Keith Ross & Dexter Carter		
	at Miami, 1986		
100 yards	Kermit Whitfield vs. Auburn, 2013		
(2014 BCS National Championship)			
99 yards Deuce Spann vs. Duke, 2023			

HAGGINS LONGEST SERVING ASSISTANT IN NATION

- » Now in his 30th season as a Florida State assistant, associate head coach and defensive tackles coach **Odell Haggins** is the longest-tenured assistant coach at the same school in the country.
- » Haggins is in his 35th season overall at FSU after an All-American playing career with the Seminoles. He is 4-2 in two stints as FSU's interim head coach, including a win in the 2017 Independence Bowl against Southern Miss.
- » Defensive backs coach Patrick Surtain Sr., an 11-year NFL veteran and three-time Pro Bowl selection who coached with the Miami Dolphins in 2022, was the only new addition among FSU's 10 full-time assistant coaches this offseason.
- » Surtain was inducted into the Mississippi Sports Hall of Fame this summer, and is also in the Southern Miss M-Club Hall of Fame and was on the Conference USA and Southern Miss Teams of the Century after an All-American career with the Golden Eagles from 1994-97.
- » Offensive coordinator and offensive line coach **Alex Atkins** was inducted into the UT Martin Athletics Hall of Fame on Sept. 30 after an All-American career with the Skyhawks.
- » Atkins was a two-time All-Ohio Valley Conference offensive lineman, capping off his stellar career by helping the Skyhawks to a 9-3 record and the program's first-ever OVC championship/Football Championship Subdivision playoff appearance in 2006. That season, the Chicago native helped block for a league-leading rushing offense that averaged 218.2 yards per game (then a school record).
- » After graduation, he was named to the inaugural United States National Team, helping Team USA win the World Cup of American Football event held in Tokyo, Japan.

NEW NOLES

» In the 66-13 win over Southern Miss, Florida State had a school-record 102 players appear, including 24 making their Florida State debut. For the season, 110 Seminoles have played at least one game.

LS Mason Arnold	USM	6/0
DB Ashlynd Barker	LSU	12/0
TE Jaheim Bell	LSU	12/9
DB Jayden Bradford	USM	1/0
DL Dylan Brown	USM	1/0
LB Dylan Brown-Turner	USM	1/0
OL Jeremiah Byers	LSU	12/12
TE Jimmy Casey	USM	4/0
WR Keon Coleman	LSU	11/11
LB Justin Cryer	LSU	11/0
DB Fentrell Cypress II	LSU	12/12
DL Gilber Edmond	LSU	12/0
DL Grant Fielder	USM	1/0
DL Braden Fiske	LSU	12/12
DB Jaden Floyd	USM	1/0
QB Brock Glenn	USM	3/0

LB Lamont Green Jr.	UNA	1/0
DB Donny Hiebert	LSU	12/0
WR Destyn Hill	LSU	9/2
RB Caziah Holmes	LSU	12/0
DB Conrad Hussey	LSU	12/0
WR Vandrevius Jacobs	USM	4/0
DL Jaden Jones	USM	4/0
OL Keiondre Jones	LSU	12/1
DB Quindarrius Jones	LSU	8/0
DB Edwin Joseph	LSU	4/0
K Tyler Keltner	UNA	1/0
DB KJ Kirkland	LSU	4/0
WR Goldie Lawrence	USM	1/0
WR Solomon Lowery Jr.	USM	1/0
DL Liam McCormick	USM	2/0
TE Kyle Morlock	LSU	12/9

LB Blake Nichelson	LSU	12/0
OL Andre' Otto	USM	1/0
DL Xavier Perkins	USM	1/0
TE Jerrale Powers	USM	1/0
DB Ja'Bril Rawls	USM	2/0
OL Casey Roddick	LSU	12/11
DL KJ Sampson	USM	4/0
RB Samuel Singleton Jr.	UNA	1/0
RB Demetric Stephens	USM	2/0
DL Ayobami Tifase	USM	3/0
OL LaNard Toney	USM	1/0
LB DeMarco Ward	USM	2/0
DB Peter Warrick Jr.	USM	1/0
DB Dwayne Wells	USM	1/0
WR Hykeem Williams	LSU	7/0

BREAK THE ROCK

» After each FSU win, and during various points of the offseason (end of spring and fall camp, after summer workouts), a player or coach is selected to break a rock with the opponent's logo. The rock is signed by each player and coach. Breaking the rock symbolizes the completion of a team objective.

MISCELLANEOUS

- » Freshman quarterback Brock Glenn ran for a touchdown against North Alabama, Tyler Keltner made an extra point and Quindarrius Jones returned a blocked field goal 50 yards for a touchdown as time expired.
- » For the season, FSU has 23 players that have scored a point and 20 that have at least one touchdown.
- » FSU's four 4th-down conversions vs. Southern Miss are tied for the highest single-game total in the ACC and 7th-highest nationally this season.
- » With FSU's 39-17 win over Virginia Tech, head coach Mike Norvell improved to 9-2 following an in-season open date and 27-9 as a head coach with more than one week to prepare for an opponent, including season openers, mid-week games and bowl games.
- » Norvell is now 24-5 as a head coach in November, including 13-2 on the road.
- » FSU's go-ahead touchdown drive in the fourth quarter against No. 16 Duke spanned 96 yards and took 14 plays, the Noles longest TD drive by yards and plays this season. Trey Benson's touchdown before halftime at Florida capped a 90-yard drive, FSU's 2nd-longest of the year.
- » FSÜ's win snapped Pitt's eight-game winning streak in November and the Panthers' five-game home winning streak in November.

Break the Rock, 2023			
24-15 win at Florida	RB Trey Benson,		
	QB Tate Rodemaker		
58-13 win vs. N. Alabama	DB Jarrian Jones		
27-20 win vs. Miami	LB Kalen DeLoach		
DB Jarrian Jones	s, P Alex Mastromanno		
24-7 win at Pitt	WR Ja'Khi Douglas		
41-16 win at Wake Forest	RB Trey Benson		
38-20 win vs. #16 Duke	WR/KR Deuce Spann		
41-3 win vs. Syracuse	DB Shyheim Brown,		
WR Keon Co	leman, DC Adam Fuller		
39-17 win vs. Virginia Tech	RB Trey Benson		
31-24 win at Clemson	LB Kalen DeLoach		
31-29 win at Boston College	LB/FB DJ Lundy		
66-13 win vs. Southern Miss	DB Jarrian Jones		
45-24 win vs. #5 LSU	WR Keon Coleman		
End of Fall Camp	RB Trey Benson		





GAME 1 SUNDAY, SEPT. 3, 2023 ORLANDO, FLA.



24





	1	2	3	4	F
LSU	7	10	0	7	24
Florida State	7	7	10	21	45

	LSU	FSU
FIRST DOWNS	23	55
RUSHES-YDS (NET)	27-113	34-135
PASSING YDS (NET)	346	359
Passes Comp-Att-Int	22-37-1	24-32-1
TOTAL OFFENSE PLAYS-YDS	64-460	66-494
Fumble Returns-Yards	0-0	1-0
Punt Returns-Yards	0-0	0-0
Kickoff Returns-Yards	4-51	0-0
Interception Returns-Yards	1-2	1-0
Punts (Number-Avg)	3-45.0	3-46.0
Fumbles-Lost	1-1	0-0
Penalties-Yards	2-30	7-64
Possession Time	24:37	35:23
Third-Down Conversions	3 of 10	9 of 14
Fourth-Down Conversions	0 of 3	1 of 1
Red-Zone Scores-Chances	3-5	4-4
Sacks By: Number-Yards	0-0	4-26
Attendance: 65,429		

RUSHING

FS - Benson 12-47; Travis 7-38; R. Hill 5-29; Toafili 6-20; Bell 1-4; Spann <u>1-</u>1; TEAM 2-(-4)

LSU - Daniels 15-64; Williams 4-44; Cain 4-4; Bradford 4-1

PASSING

FS - Travis 23-31-1; 342, 4 TD; Spann 1-1-0; 17, 0 TD

LSU - Daniels 22-37-1; 346, 1 TD

RECEIVING

FS - Coleman 9-122; Wilson 7-104; Bell 2-49; Toafili 2-49; Morlock 2-10; Wright 1-18; Benson 1-7

 \mbox{LSU} - Thomas 7-142; Nabers 6-67; Taylor 4-39; Lacy 3-37; Bradford 1-55; Anderson 1-7

SCORING SUMMARY

Coleman 40-yd rec (Fitzgerald)	FSU 7, LSU O
Bradford 1-yd run (Ramos)	FSU 7, LSU 7
Cain 1-yd run (Ramos)	FSU 7, LSU 14
Coleman 21-yd rec (Fitzgerald)	FSU 14, LSU 14
Ramos 36-yd field goal	FSU 14, LSU 17
Fitzgerald 33-yd field goal	FSU 17, LSU 17
Travis 1-yd run (Fitzgerald)	FSU 24, LSU 17
Coleman 7-yd rec (Fitzgerald)	FSU 31, LSU 17
Bell 44-yd rec (Fitzgerald)	FSU 38, LSU 17
Bell 4-yd run (Fitzgerald)	FSU 45, LSU 17
Thomas 75-yd rec (Ramos)	FSU 45, LSU 24
	Bradford 1-yd run (Ramos) Cain 1-yd run (Ramos) Coleman 21-yd rec (Fitzgerald) Ramos 36-yd field goal Fitzgerald 33-yd field goal Travis 1-yd run (Fitzgerald) Coleman 7-yd rec (Fitzgerald) Bell 44-yd run (Fitzgerald)

GAME 2 SATURDAY, SEPT. 9, 2023 TALLAHASSEE, FLA.



13





	1	2	3	4	F
Southern Miss	0	3	7	3	13
Florida State	14	17	21	14	66

	USM	FSU
FIRST DOWNS	18	26
RUSHES-YDS (NET)	28-104	37-306
PASSING YDS (NET)	154	248
Passes Comp-Att-Int	11-34-1	18-32-0
TOTAL OFFENSE PLAYS-YDS	62-258	69-554
Fumble Returns-Yards	0-0	0-0
Punt Returns-Yards	0-0	3-21
Kickoff Returns-Yards	4-82	3-66
Interception Returns-Yards	0-0	1-30
Punts (Number-Avg)	6-36.2	2-48.0
Fumbles-Lost	1-0	1-0
Penalties-Yards	13-90	3-45
Possession Time	27:27	32:33
Third-Down Conversions	3 of 13	4 of 12
Fourth-Down Conversions	0 of 1	4 of 5
Red-Zone Scores-Chances	2-2	6-6
Sacks By: Number-Yards	2-6	2-13
Attendance: 74,467		

RUSHING

FS - Benson 7-79; Holmes 4-63; Toafili 4-41; Glenn 2-32; Hill 5-32; Travis 6-20; Campbell 3-20; Spann 1-15; Duffy 3-5

USM - Clark 15-86; Gore 11-31; Wiles 2-(-13)

PASSING

FS - Travis 15-29-0; 175, 2 TD; Rodemaker 3-3-0; 73, 2 TD

<u>USM - Wiles 11-34-1; 154, 0 TD</u>

RECEIVING

FS - Coleman 3-48; Wright 3-18; Toafili 3-6; Williamson 2-22; M. Douglas 1-42; Morlock 1-29; Spann 1-23; Benson 1-20; D. Hill 1-18; Jacobs 1-13; Williams 1-9

USM - Willis 2-35; Mims 2-34; Henderson 2-27; Caston 2-23; Pittman 1-15; Reid 1-13; Gore 1-7

SCORING SUMMARY

<u>10, 11:29</u>	Williamson 10-yd rec (Fitzgerald)	FSU 7, USM O
10, 2:44	Benson 19-yd run (Fitzgerald)	FSU 14, USM O
<u>2Q, 11:28</u>	Stein 30-yd field goal	FSU 14, USM 3
20, 7:42	Benson 3-yd run (Fitzgerald)	FSU 21, USM 3
20, 3:36	Coleman 6-yd rec (Fitzgerald)	FSU 28, USM 3
20, 0:00	Fitzgerald 35-yd field goal	FSU 31, USM 3
30, 13:06	Benson 42-yd run (Fitzgerald)	FSU 38, USM 3
<u>3Q, 12:17</u>	J. Jones 30-yd INT return (Fitzgerald)	FSU 45, USM 3
30, 10:26	M. Douglas 42-yd rec (Fitzgerald)	FSU 52, USM 3
30, 4:41	Clark 12-yd run (Stein)	FSU 52, USM 10
<u>40, 14:09</u>	Jacobs 13-yd rec (Fitzgerald)	FSU 59, USM 10
40, 11:00	Holmes 40-yd run (Fitzgerald)	FSU 66, USM 10
40. 5:32	Stein 40-vd field goal	FSU 66. USM 13

GAME 3 SATURDAY, SEPT. 16, 2023 CHESTNUT HILL, MASS.



31

29



	1	2	3	4	F
Florida State	3	14	14	0	31
Boston College	7	3	6	13	29

	FSU	BC
FIRST DOWNS	20	20
RUSHES-YDS (NET)	34-128	41-152
PASSING YDS (NET)	223	305
Passes Comp-Att-Int	15-24-0	20-34-1
TOTAL OFFENSE PLAYS-YDS	58-350	75-457
Fumble Returns-Yards	0-0	1-8
Punt Returns-Yards	2-(-4)	0-0
Kickoff Returns-Yards	3-39	2-36
Interception Returns-Yards	1-0	0-0
Punts (Number-Avg)	4-44.5	5-32.4
Fumbles-Lost	3-2	0-0
Penalties-Yards	5-45	18-131
Possession Time	26:10	33:50
Third-Down Conversions	2 of 10	8 of 19
Fourth-Down Conversions	1 of 1	4 of 5
Red-Zone Scores-Chances	5-5	3-4
Sacks By: Number-Yards	2-23	0-0
Attendance: 41,383		

RUSHING

FS - Hill 5-42; Benson 12-38; Travis 4-38; Coleman 1-2; Lundy 1-1; TEAM 4-(-17)

BC - Castellanos 16-95; Robichaux 21-64; Barfield 4-(-7)

PASSING

<u>FS - Travis 15-24-0; 223, 2 TD</u>

BC - Castellanos 20-33-1; 305, 1 TD; O'Keefe O-1-0; O, O TD

RECEIVING

FS - Bell 5-76; Wilson 4-105; Toafili 2-19; R. Hill 1-5; Williamson 1-12; <u>Daniel 1-4; Benson 1-1</u>

BC - O'Keefe 6-64; Bond 3-80; Griffin 3-65; Robichaux 3-17; Tomlin 2-57; Franklin 1-15; Takacs 1-8; Barfield 1-[-1]

<u>10, 10:53 </u>	Bond 32-yd rec (Connor)	FSU 0, BC 7
10, 5:59	Fitzgerald 30-yd field goal	FSU 3, BC 7
20, 13:22	Connor 21-yd field goal	FSU 3, BC 10
20, 10:23	Bell 19-yd rec (Fitzgerald)	FSU 10, BC 10
20, 1:27	Benson 2-yard run (Fitzgerald)	FSU 17, BC 10
<u>30, 12:28</u>	Daniel 4-yard rec (Fitzgerald)	FSU 24, BC 10
30, 11:20	Lundy 1-yard run (Fitzgerald)	FSU 31, BC 10
30, 1:02	Robichaux 1-yard run (Connor miss)	FSU 31, BC 16
<u>40, 11:18</u>	Johnson 8-yard FUM return (2-pt miss)	FSU 31, BC 22
40, 5:19	Castellanos 7-yard run (Connor)	FSU 31, BC 29





GAME 4 SATURDAY, SEPT. 23, 2023 CLEMSON, S.C.



31





	1	5	3	4	UI	ŀ	
Florida State	0	14	10	0	7	31	
Clemson	3	14	7	0	0	24	

	FSU	CU
FIRST DOWNS	16	25
RUSHES-YDS (NET)	20-22	41-146
PASSING YDS (NET)	289	283
Passes Comp-Att-Int	21-37-0	25-38-0
TOTAL OFFENSE PLAYS-YDS	57-311	79-429
Fumble Returns-Yards	1-56-1	0-0
Punt Returns-Yards	2-9	2-21
Kickoff Returns-Yards	0-0	2-46
Interception Returns-Yards	0-0	0-0
Punts (Number-Avg)	6-49.3	4-53.2
Fumbles-Lost	0-0	2-1
Penalties-Yards	7-60	6-50
Possession Time	25:24	34:36
Third-Down Conversions	4 of 13	6 of 14
Fourth-Down Conversions	1 of 2	1 of 2
Red-Zone Scores-Chances	2-2	4-6
Sacks By: Number-Yards	3-22	2-9
Attendance: 81,500		

RUSHING

FS - Benson 7-25; R. Hill 3-1; Toafili 2-0; Bell 2-(-2); Travis 6-(-2)

CU - Mafah 10-69; Shipley 18-67; Klubnik 13-10

PASSING

FS - Travis 21-37-0; 289, 2 TD

CU - Klubnik 25-38-0; 283, 1 TD

RECEIVING

FS - Wilson 5-94; Coleman 5-86; Benson 3-50; Bell 3-26; Toafili 3-15; Morlock 2-18

CU - Brown 5-84; Stellato 4-41; Shipley 4-38; Collins 4-29; Briningstool 3-37; Mafah 3-32; Randall 2-12

SCORING SUMMARY

Weitz 30-yard field goal	FSU O, CU 3
Klubnik 1-yard run (Weitz)	FSU 0, CU 10
Coleman 7-yard rec (Fitzgerald)	FSU 7, CU 10
Shipley 10-yard rec (Weitz)	FSU 7, CU 17
Travis 2-yard run (Fitzgerald)	FSU 14, CU 17
Fitzgerald 48-yard field goal	FSU 17, CU 17
Shipley 1-yard run (Weitz)	FSU 17, CU 24
DeLoach 56-yard FUM return (Fitzgerald)	FSU 24, CU 24
Coleman 24-yard rec (Fitzgerald)	FSU 31, CU 24
	Klubnik 1-yard run (Weitz) Coleman 7-yard rec (Fitzgerald) Shipley 10-yard rec (Weitz) Travis 2-yard run (Fitzgerald) Fitzgerald 48-yard field goal Shipley 1-yard run (Weitz) DeLoach 56-yard FUM return (Fitzgerald)

GAME 5 SATURDAY, OCT. 7, 2023 TALLAHASSEE, FLA.



17

39



	1	2	3	4	F
Virginia Tech	0	10	7	0	17
Florida State	22	0	10	7	39
				VT	FSI

	VT	FSU
FIRST DOWNS	19	20
RUSHES-YDS (NET)	35-209	36-282
PASSING YDS (NET)	104	170
Passes Comp-Att-Int	14-27-0	18-25-0
TOTAL OFFENSE PLAYS-YDS	62-313	61-452
Fumble Returns-Yards	0-0	0-0
Punt Returns-Yards	1-8	2-33
Kickoff Returns-Yards	4-156-1	0-0
Interception Returns-Yards	0-0	0-0
Punts (Number-Avg)	6-41.8	4-51.5
Fumbles-Lost	3-1	0-0
Penalties-Yards	6-60	12-99
Possession Time	31:16	28:44
Third-Down Conversions	2 of 13	5 of 12
Fourth-Down Conversions	3 of 4	1 of 1
Red-Zone Scores-Chances	2-2	3-3
Sacks By: Number-Yards	2-16	2-13

RUSHING

Attendance: 79,560

FS - Benson 11-200; Toafili 6-50; Travis 10-25; Hill 6-13; TEAM 3-(-6) VT - Drones 14-80; Thomas 10-58; Duke 2-39; Tuten 8-29; Black 1-3

PASSING

FS - Travis 18-24-0; 170, 2 TD; Rodemaker 0-1-0; 0, 0 TD

VT - Drones 14-27-0; 104, 0 TD

RECEIVING

FS - Wilson 4-54; Morlock 4-30; Coleman 3-22; Benson 3-15; D. Hill 1-30; M. Douglas 1-9; R. Hill 1-8; Toafili 1-2

VT - Lane 6-51; Tuten 4-25; Thomas 2-23; Wright 2-5

SCORING SUMMARY

<u>1Ų, 9:13</u>	Wilson /-yd rec (Courtney 2-pt run)	F5U 8, VI U
1Q, 4:44	Toafili 28-yd run (Fitzgerald)	FSU 15, VT 0
1Q, 1:34	Wilson 18-yd rec (Fitzgerald)	FSU 22, VT 0
20, 9:37	Love 29-yd field goal	FSU 22, VT 3
<u>2Q, 0:46</u>	Tuten 5-yd run (Love)	FSU 22, VT 10
30, 14:47	Tuten 99-yd kickoff return (Love)	FSU 22, VT 17
30, 14:19	Benson 62-yd run (Fitzgerald)	FSU 29, VT 17
30, 6:23	Fitzgerald 26-yd field goal	FSU 32, VT 17
40, 8:28	Benson 85-yd run (Fitzgerald)	FSU 39, VT 17

GAME 6 SATURDAY, OCT. 14, 2023 TALLAHASSEE, FLA.



3

41



	1	5	3	4	F
Syracuse	0	3	0	0	3
Florida State	7	10	7	17	41

	SYR	FSU
FIRST DOWNS	12	22
RUSHES-YDS (NET)	36-124	34-191
PASSING YDS (NET)	137	344
Passes Comp-Att-Int	12-31-1	25-39-0
TOTAL OFFENSE PLAYS-YDS	67-261	73-535
Fumble Returns-Yards	0-0	1-11
Punt Returns-Yards	1-5	6-107
Kickoff Returns-Yards	0-0	0-0
Interception Returns-Yards	0-0	1-13
Punts (Number-Avg)	9-46.2	4-45.0
Fumbles-Lost	2-1	3-0
Penalties-Yards	2-8	6-50
Possession Time	32:59	27:01
Third-Down Conversions	6 of 19	9 of 17
Fourth-Down Conversions	1 of 2	0 of 2
Red-Zone Scores-Chances	1-2	3-4
Sacks By: Number-Yards	2-15	3-20
Attendance: 79,560		

RUSHING

FS - Toafili 7-93; Benson 14-74; Campbell 1-19; Holmes 2-11; Spann 1-1; Bell 1-0; TEAM 1-{-2}; Travis 7-{-5}

SYR - Allen 19-110; Price 8-20; Del Rio-Wilson 2-4; Shrader 7-(-10)

PASSING

<u>FS - Travis 23-37-0; 284, 1 TD; Rodemaker 2-2-0; 60, 1 TD</u> SYR - Shrader 9-21-0; 99, 0 TD; Del Rio-Wilson 2-9-1; 29, 0 TD; Brown 1-1-0; 9, 0 TD

RECEIVING

FS - Coleman 9-140; Bell 4-87; D. Hill 3-10; Williamson 2-23; M. Douglas 2-5; Williams 1-44; Holmes 1-16; Toafili 1-11; Benson 1-6; Morlock 1-2 SYR - Villari 3-18; Allen 3-16; Alford 2-37; Hatcher 2-36; Price 1-21; Shrader 1-9

10, 9:05	Travis 2-yd run (Fitzgerald)	FSU 7, SYR O
20, 14:55	Fitzgerald 48-yd field goal	FSU 10, SYR O
20, 9:26	Denaburg 37-yd field goal	FSU 10, SYR 3
20, 7:41	Coleman 58-yd rec (Fitzgerald)	FSU 17, SYR 3
30, 9:11	Travis 2-yd run (Fitzgerald)	FSU 24, SYR 3
40, 14:06	Fitzgerald 29-yd field goal	FSU 27, SYR 3
40, 9:47	Toafili 50-yd run (Fitzgerald)	FSU 34, SYR 3
40, 5:57	Williams 44-yd rec (Fitzgerald)	FSU 41, SYR 3





GAME 7 SATURDAY, OCT. 21, 2023 TALLAHASSEE, FLA.



50

38



	1	2	3	4	F
Duke	10	10	0	0	20
Florida State	7	10	0	21	38

	DU	FSU
FIRST DOWNS	15	24
RUSHES-YDS (NET)	35-197	32-152
PASSING YDS (NET)	76	268
Passes Comp-Att-Int	8-22-1	27-36-1
TOTAL OFFENSE PLAYS-YDS	57-273	68-420
Fumble Returns-Yards	0-0	0-0
Punt Returns-Yards	0-0	3-8
Kickoff Returns-Yards	3-82	3-141-1
Interception Returns-Yards	1-13-1	1-0
Punts (Number-Avg)	3-57.3	1-40.0
Fumbles-Lost	0-0	1-0
Penalties-Yards	7-53	8-50
Possession Time	29:12	30:48
Third-Down Conversions	4 of 12	7 of 13
Fourth-Down Conversions	0 of 2	0 of 2
Red-Zone Scores-Chances	1-2	4-4
Sacks By: Number-Yards	1-2	0-0
Attendance: 79,560		

RUSHING

FS - Travis 10-62; R. Hill 6-30; Benson 10-26; Toafili 3-23; Holmes 3-11 DU - Moore 16-110; Waters 13-39; Coleman 4-30; Leonard 1-13; Jones 1-5

PASSING

FS - Travis 27-36-1; 268, 2 TD

<u>DU - Leonard 7-16-1; 69, 0 TD; Belin IV 1-6-0; 7, 0 TD</u>

RECEIVING

FS - Bell 8-53; Wilson 5-58; Toafili 4-40; Coleman 2-54; M. Douglas 2-18; Williams 2-18; Benson 2-{-2}; Morlock 1-22; Holmes 1-7

<u>DU - Hagans 3-19; Moore 2-26; Hasley 1-12; Calhoun 1-11; Waters 1-8</u>

SCORING SUMMARY

10, 9:50	Moore 42-yd run (Pelino)	FSU 0, DU 7
10, 6:48	Pelino 45-yd field goal	FSU 0, DU 10
10, 0:13	Holmes 7-yd rec (Fitzgerald)	FSU 7, DU 10
20, 13:04	Rivers 13-yd INT return (Pelino)	FSU 7, DU 17
20, 12:51	Spann 99-yd kickoff return (Fitzgerald)	FSU 14, DU 17
20, 7:31	Fitzgerald 32-yd field goal	FSU 17, DU 17
<u>20, 0:36</u>	Pelino 33-yd field goal	FSU 17, DU 20
40, 13:03	Travis 2-yd run (Fitzgerald)	FSU 24, DU 20
40, 8:23	Toafili 21-yd rec (Fitzgerald)	FSU 31, DU 20
40, 4:15	R. Hill 9-yd run (Fitzgerald)	FSU 38, DU 20

GAME 8 SATURDAY, OCT. 28, 2023 WINSTON-SALEM, N.C.



41





	1	2	3	4	F
Florida State	10	24	0	7	41
Wake Forest	0	7	9	0	16

	FSU	WF
FIRST DOWNS	20	15
RUSHES-YDS (NET)	30-126	49-128
PASSING YDS (NET)	382	82
Passes Comp-Att-Int	23-36-0	6-16-0
TOTAL OFFENSE PLAYS-YDS	66-508	65-210
Fumble Returns-Yards	0-0	0-0
Punt Returns-Yards	3-24	2-12
Kickoff Returns-Yards	2-68	3-60
Interception Returns-Yards	0-0	0-0
Punts (Number-Avg)	5-43.8	9-48.9
Fumbles-Lost	1-0	0-0
Penalties-Yards	9-115	5-44
Possession Time	30:36	29:24
Third-Down Conversions	7 of 14	3 of 14
Fourth-Down Conversions	0 of 0	0 of 1
Red-Zone Scores-Chances	4-5	3-3
Sacks By: Number-Yards	5-27	1-12
Attendance: 31,288		

RUSHING

FS - Benson 10-55; Travis 7-29; Holmes 4-19; R. Hill 5-11; Toafili 1-9; Rodemaker 1-6; TEAM 2-(-3)

WF - Ellison 10-77; Carney 10-26; Claiborne 11-22; Egbe 3-5; Griffis 11-3; Williams 1-2; TEAM 1-(-2); Marucci 2-(-5)

PASSING

<u>FS - Travis 22-35-0; 359, 3 TD; Rodemaker 1-1-0; 23, 0 TD</u> <u>WF - Griffis 6-16-0; 82, 0 TD</u>

RECEIVING

FS - Coleman 7-66; Benson 4-100; Bell 4-51; Morlock 2-45; J. Douglas 2-36; Poitier 1-33; Williamson 1-23; R. Hill 1-23; Toafili 1-5 WF - Banks 4-43; Carney 1-20; Morin 1-19

SCORING SUMMARY

<u>10, 10:38</u>	Travis 13-yard run (Fitzgerald)	FSU 7, WF O
1Q, 1:11	Fitzgerald 46-yard field goal	FSU 10, WF 0
<u>20, 12:06</u>	Williams 2-yard run (Dennis)	FSU 10, WF 7
<u>2Q, 10:41</u>	Coleman 29-yard rec (Fitzgerald)	FSU 17, WF 7
20, 4:16	Benson 80-yard rec (Fitzgerald)	FSU 24, WF 7
<u>2Q, 1:16</u>	Coleman 14-yard rec (Fitzgerald)	FSU 31, WF 7
20, 0:02	Fitzgerald 34-yard field goal	FSU 34, WF 7
30, 11:11	Dennis 24-yard field goal	FSU 34, WF 10
<u>3Q, 0:52</u>	Carney 2-yard run (2-pt miss)	FSU 34, WF 16
40, 11:09	Benson 18-yard run (Fitzgerald)	FSU 41, WF 16

GAME 9 SATURDAY, NOV. 4, 2023 PITTSBURGH, PA.



24

7



	1	2	3	4	F
Florida State	0	10	14	0	24
Pitt	0	7	0	0	7

	FSU	UP
FIRST DOWNS	22	16
RUSHES-YDS (NET)	37-138	24-89
PASSING YDS (NET)	363	244
Passes Comp-Att-Int	23-37-0	15-36-1
TOTAL OFFENSE PLAYS-YDS	74-501	60-333
Fumble Returns-Yards	0-0	0-0
Punt Returns-Yards	1-(-2)	0-0
Kickoff Returns-Yards	0-0	1-15
Interception Returns-Yards	1-2	0-0
Punts (Number-Avg)	7-45.3	9-42.0
Fumbles-Lost	2-1	3-2
Penalties-Yards	6-60	11-91
Possession Time	34:54	25:06
Third-Down Conversions	5 of 14	0 of 11
Fourth-Down Conversions	0 of 1	1 of 1
Red-Zone Scores-Chances	2-4	1-1
Sacks By: Number-Yards	3-21	2-25
Attendance: 57,557		

RUSHING

FS - Benson 12-97; Holmes 4-28; Toafili 8-23; R. Hill 6-5; Travis 7-[-15] UP - Hammond 13-60; Carter 2-26; Flemister 5-23; Jurkovec 1-1; Veilleux 3-[-21]

PASSING

<u>FS - Travis 22-36-0; 360, 1 TD; Rodemaker 1-1-0; 3, 0 TD</u> <u>UP - Veilleux 15-35-1; 244, 1 TD; TEAM 0-1-0; 0, 0 TD</u>

RECEIVING

FS - J. Douglas 6-115; Bell 5-23; Morlock 4-80; M. Douglas 3-41; R. Hill 2-47; D. Hill 1-29; Jacobs 1-19; Williamson 1-9

UP - Means 7-98; Mumpfield 3-99; Reynolds 3-29; Bartholomew 1-16; Epps 1-2

2Q, 8:38	Means 9-yard rec (Sauls)	FSU 0, Pitt <i>1</i>
20, 4:10	Travis 1-yard run (Fitzgerald)	FSU 7, Pitt 7
<u>2Q, 0:30</u>	Fitzgerald 32-yard field goal	FSU 10, Pitt 7
30, 3:26	M. Douglas 22-yard rec (Fitzgerald)	FSU 17, Pitt 7
<u>30, 1:11</u>	Benson 55-yard run (Fitzgerald)	FSU 24, Pitt 7





GAME 10 SATURDAY, NOV. 11, 2023 TALLAHASSEE, FLA.



50





	1	2	3	4	ŀ
Miami	0	10	3	7	20
Florida State	7	3	10	7	27

	UM	FSU
FIRST DOWNS	13	17
RUSHES-YDS (NET)	34-131	31-57
PASSING YDS (NET)	204	265
Passes Comp-Att-Int	10-30-1	19-31-0
TOTAL OFFENSE PLAYS-YDS	64-335	62-322
Fumble Returns-Yards	0-0	0-0
Punt Returns-Yards	1-16	3-62
Kickoff Returns-Yards	2-37	1-21
Interception Returns-Yards	0-0	1-0
Punts (Number-Avg)	7-49.0	7-49.0
Fumbles-Lost	0-0	1-0
Penalties-Yards	7-40	3-35
Possession Time	29:20	30:40
Third-Down Conversions	4 of 16	3 of 12
Fourth-Down Conversions	1 of 2	0 of 0
Red-Zone Scores-Chances	5-5	4-4
Sacks By: Number-Yards	3-39	2-15
Attendance: 79,560		

RUSHING

FS - Benson 16-80; Toafili 6-9; TEAM 1-(-2); Travis 8-(-30)

UM - Chaney Jr. 12-85; Fletcher Jr. 16-47; Smith 1-6; Williams 5-(-7)

PASSING

FS - Travis 19-31-0; 265, 1 TD

<u>UM - Williams 8-23-0; 175, 2 TD; Van Dyke 2-7-1; 29, 0 TD</u>

RECEIVING

FS - Wilson 5-82; Coleman 4-24; J. Douglas 3-69; Bell 3-41; M. Douglas 2-21; Benson 1-17; Morlock 1-11

<u>UM - George 5-153; Young 2-29; Smith 2-18; Horton 1-4</u>

SCORING SUMMARY

10, 7:13	Benson 5-yard run (Fitzgerald)	FSU 7, UM O
<u>20, 14:09</u>	Fitzgerald 33-yard field goal	FSU 10, UM 0
20, 2:42	George 3-yard rec (Borregales)	FSU 10, UM 7
20, 0:00	Borregales 27-yard field goal	FSU 10, UM 10
<u>3Q, 12:11</u>	Borregales 51-yard field goal	FSU 10, UM 13
30, 9:32	Fitzgerald 22-yard field goal	FSU 13, UM 13
30, 5:48	Benson 38-yard run (Fitzgerald)	FSU 20, UM 13
40, 11:00	Coleman 6-yard rec (Fitzgerald)	FSU 27, UM 13
4N. 8:22	George 85-yard rec (Rorregales)	FSII 27, IIM 20

GAME 11 SATURDAY, NOV. 18, 2023 TALLAHASSEE, FLA.



13

58



	1	2	3	4	F
North Alabama	13	0	0	0	13
Florida State	0	24	14	20	58

	UNA	FSU
FIRST DOWNS	14	26
RUSHES-YDS (NET)	34-143	37-248
PASSING YDS (NET)	83	273
Passes Comp-Att-Int	15-30-1	17-30-0
TOTAL OFFENSE PLAYS-YDS	64-226	67-521
Fumble Returns-Yards	0-0	1-3
Punt Returns-Yards	2-3	1-6
Kickoff Returns-Yards	0-0	0-0
Interception Returns-Yards	0-0	1-3
Punts (Number-Avg)	9-42.3	4-45.0
Fumbles-Lost	3-1	1-0
Penalties-Yards	8-75	8-83
Possession Time	31:42	28:18
Third-Down Conversions	3 of 16	4 of 11
Fourth-Down Conversions	1 of 1	0 of 2
Red-Zone Scores-Chances	2-3	5-5
Sacks By: Number-Yards	2-8	5-37
Attendance: 79,560		

RUSHING

FS - Campbell 3-78; Singleton 6-52; Toafili 4-30; Holmes 4-24; Benson 6-22; R. Hill 6-19; Travis 1-16; Glenn 4-5; Rodemaker 3-2

UNA - Evans 1-64; Warden 1-28; Walters 13-17; Moody 5-12; Cummings 3-8; Cooper 2-8; Lacey 4-6; Murphy 2-2; Harris 3-(-2)

PASSING

FS - Rodemaker 13-23-0; 217, 2 TD; Travis 2-4-0; 21, 0 TD; Glenn 2-3-0; 35, 0 TD

UNA - Walters 13-26-1; 65, 2 TD; Harris 2-4-0; 18, 0 TD

RECEIVING

FS - Toafili 4-38; Coleman 3-53; Wilson 3-35; Bell 2-59; Holmes 2-33; Jacobs 1-28; Poitier 1-19; Morlock 1-8

UNA - Moody 3-30; Kenebrew 3-13; Cummings 2-18; Florence 2-(-4); Fields 1-10; Evans 1-6; Warden 1-5; Heatherly 1-3; Warfield 1-2

SCORING SUMMARY

10, 7:15	Kenebrew 13-yard rec (Contorno)	FSU O, UNA 7
10, 1:57	Evans 6-yard rec (Contorno blkd)	FSU O, UNA 13
20, 12:31	Fitzgerald 23-yard field goal	FSU 3, UNA 13
20, 8:38	Benson 4-yard run (Fitzgerald)	FSU 10, UNA 13
20, 5:04	Holmes 3-yard run (Fitzgerald)	FSU 17, UNA 13
<u>20, 0:40</u>	Toafili 17-yard run (Fitzgerald)	FSU 24, UNA 13
30, 2:16	Holmes 26-yard rec (Fitzgerald)	FSU 31, UNA 13
30, 1:12	Coleman 24-yard rec (Fitzgerald)	FSU 38, UNA 13
40, 14:37	Campbell 70-yard run (Fitzgerald)	FSU 45, UNA 13
40, 3:43	Glenn 11-yard run (Keltner)	FSU 52, UNA 13
40, 0:00	Q. Jones 50-yard blkd field goal return	FSU 58, UNA 13

GAME 12 SATURDAY, NOV. 25, 2023 GAINESVILLE, FLA.



24

15



	1	2	3	4	F
Florida State	0	7	7	10	24
Florida	0	12	3	0	15

	FSU	UF
FIRST DOWNS	16	13
RUSHES-YDS (NET)	31-90	44-146
PASSING YDS (NET)	134	86
Passes Comp-Att-Int	12-26-0	9-16-1
TOTAL OFFENSE PLAYS-YDS	57-224	60-232
Fumble Returns-Yards	0-0	0-0
Punt Returns-Yards	1-34	0-0
Kickoff Returns-Yards	1-17	1-29
Interception Returns-Yards	1-6	0-0
Punts (Number-Avg)	5-38.6	5-56.4
Fumbles-Lost	0-0	2-0
Penalties-Yards	5-22	8-90
Possession Time	25:08	34:52
Third-Down Conversions	4 of 14	7 of 16
Fourth-Down Conversions	1 of 1	0 of 1
Red-Zone Scores-Chances	2-3	3-3
Sacks By: Number-Yards	6-38	3-26
Attendance: 90,341		

RUSHING

FS - Benson 19-95; Toafili 5-23; TEAM 2-(-2); Rodemaker 5-(-26)

<u>UF - Johnson 18-107; Etienne 10-43; Wilson 1-1; Brown 15-(-5)</u>

PASSING

FS - Rodemaker 12-25-0; 134, 0 TD; Glenn 0-1-0; 0, 0 TD

<u>UF - Brown 9-16-1; 86, 0 TD</u>

RECEIVING

FS - Wilson 6-64; Bell 3-38; Coleman 1-24; J. Douglas 1-10; Benson 1-(-2) UF - Wilson 3-36; Etienne 3-(-1); Hansen 1-24; Pearsall 1-17; Jackson 1-10

20, 14:31	Johnson 5-yard run (Smack)	FSU O, UF 7
20, 10:21	Smack 35-yard field goal	FSU 0, UF 10
20, 5:08	Safety	FSU 0, UF 12
20, 0:26	Benson 1-yard run (Fitzgerald)	FSU 7, UF 12
30, 12:31	Benson 36-yard run (Fitzgerald)	FSU 14, UF 12
30, 5:58	Smack 37-yard field goal	FSU 14, UF 15
40, 7:17	Fitzgerald 19-yard field goal	FSU 17, UF 15
40, 2:48	Benson 26-yard run (Fitzgerald)	FSU 24, UF 15





STADIUM FACTS

2022 Capacity:	79,560
Surface:	419 Tiftway Bermuda
Location:	Pensacola Street & Stadium Drive
First Game:	October 7, 1950
Opponent:	Randolph-Macon
Score:	Florida State 40, Randolph-Macon 7
All-Time Doak Record:	320-104-4 (.752)
All-Time Record at Hom	ne: 328-108-4 (.750)

STADIUM RECORDS

PASSING YARDS

536, Chris Weinke vs. Duke	5000
521, Chris Weinke vs. Clemson	2000
508, Bill Cappleman vs. Memphis State	1969
482, Peter Tom Willis vs. Memphis State	1989
475, Devlin Hodges (Samford)	2018

PASSING TOUCHDOWNS

6, Peter Tom Willis vs. Memphis State	1989
6, Chris Weinke vs. Maryland	1999
5, many times, last Jameis Winston vs. Maryland	2013

RUSHING YARDS

322, Greg Allen vs. Western Carolina	1981
266, Dalvin Cook vs. USF	2015
222, Dalvin Cook vs. Miami	2015
212, Victor Floyd vs. South Carolina	1985
200, Trey Benson vs. Virginia Tech	2023

RUSHING TOUCHDOWNS

3. many times, last Trey Benson vs. Southern Miss	2023
4, Cam Akers vs. Syracuse	2019
4, Dalvin Cook vs. Clemson	2016
4, Greg Allen vs. Louisville	1982

RECEIVING YARDS


260, Ron Sellers vs. Wake Forest	1968
238, Travis Rudolph vs. Wake Forest	2016
233, Dwight Jones (North Carolina)	2010
229, Ron Sellers vs. Virginia Tech	1967
218, Ron Sellers vs. Memphis State	1968

RECEIVING TOUCHDOWNS

5, Ron Sellers vs. Wake Forest	1968
5, Torry Holt (NC State)	1997
3, many times, last Travis Rudolph vs. Syracuse	2015

TACKLES

29, Dale McCullers vs. Texas A&M	1968
26, Dale McCullers vs. Florida	1968
22, Roy Bickford vs. Mississippi Southern	1961
21, Dale McCullers vs. Texas Tech	1967
21, Jimmy Heggins vs. Kansas State	1976



FIELD DEDICATED TO BOBBY BOWDEN

In a special ceremony prior to the Florida game on November 20, 2004, the home of Florida State football took on a meaning even more special when Bobby Bowden Field was dedicated. Now, with numerous additions to enhance the gameday experience, Seminole fans are treated to one of college football's greatest venues.

200 £ 300

Bowden's 200th career victory came on Oct. 27, 1990, as FSU routed LSU, 42-3, in Tallahassee. In 2007, Bowden won his 300th game at FSU on the field that bears his name with a 24-16 win over Maryland. Bowden's final win on Bobby Bowden Field came two years later, on November 21, 2009 in a 29-26 win over the Terrapins.

ALL-TIME HOME RECORD

Florida State boasts a 320-104-4 all-time record at Doak Campbell Stadium with a winning percentage of 75.2. Overall, the Noles are 328-108-4 (.750) as the home team, which includes three seasons – 1947-49 – when they played their home games at Centennial Field. FSU was 8-4 at the downtown Tallahassee site, including 8-0 in coach Don Veller's first two seasons.

OSCEOLA & RENEGADE


One of the best traditions in college football unfolds right before kickoff as Osceola charges down the field atop Renegade - an Appaloosa horse - and plants a flaming spear at midfield. The tradition was born on Sept. 16, 1978 against Oklahoma State. Since then, six different Renegades and 16 different riders have made the ride and planted the spear at midfield.

MILESTONE WINS AT DOAK CAMPBELL STADIUM

1: 40-7 vs. Randolph-Macon, October 7, 1950 50: 28-6 vs. NC State, November 14, 1964 100: 66-17 vs. Memphis State, November 17, 1979 150: 48-6 vs. Georgia Southern, September 15, 1990 **200:** 41-35 vs. Georgia Tech, September 11, 1999 **250:** 59-6 vs. Samford, September 4, 2010

300: 35-24 vs. Louisville, September 21, 2019

320: 58-13 vs. North Alabama. November 18, 2023





OFFENSE

QB	18	TATE RODEMAKER	6-4	196	R-JR.
	11	Brock Glenn	6-2	213	Fr.
	10	AJ Duffy	6-2	217	r-Fr.
RB	3	TREY BENSON	6-1	223	R-JR.
	26	Caziah Holmes	5-11	208	r-Jr.
-or-	29	Rodney Hill	5-10	190	r-Fr.
RB	9	LAWRANCE TOAFILI	6-0	188	R-JR.
	22	CJ Campbell Jr.	5-9	196	r-So.
WR	14	JOHNNY WILSON	6-7	237	R-JR.
	88	Kentron Poitier	6-3	205	r-Jr.
	8	Hykeem Williams	6-2	208	Fr.
WR	7	DESTYN HILL	6-0	193	FR.
-OR-	0	JA'KHI DOUGLAS	5-9	189	R-JR.
WR	4	KEON COLEMAN	6-4	215	JR.
	21	Darion Williamson	6-3	204	r-Jr.
-or-	5	Deuce Spann	6-4	207	r-Jr.
TE	84	KYLE MORLOCK	6-6	239	R-JR.
	85	Markeston Douglas	6-4	285	r-Jr.
TE	6	JAHEIM BELL 6-3		239	R-JR.
	45	Preston Daniel	6-4	236	r-Jr.
LT	52	ROBERT SCOTT JR.	6-5	313	R-JR.
-OR-	58	BLESS HARRIS	6-5	326	R-SR.
LG	70	CASEY RODDICK	6-4	309	R-SR.
	75	Keiondre Jones	6-3	332	r-Jr.
C	53	MAURICE SMITH	6-3	293	R-JR.
	76	Darius Washington	6-4	306	r-Jr.
RG	71	D'MITRI EMMANUEL	6-2	300	R-SR.
-OR-	76	DARIUS WASHINGTON	6-4	306	R-JR.
RT	63	JEREMIAH BYERS	6-4	325	R-JR.
-OR-	58	BLESS HARRIS	6-5	326	R-SR.

DEFENSE

DE	5	JARED VERSE	6-4	260	R-JR.
	19	Gilber Edmond	6-4	257	r-Jr.
DT	55	BRADEN FISKE	6-5	297	R-SR.
	6	Dennis Briggs Jr.	6-4	290	r-Sr.
	95	Daniel Lyons	6-4	288	r-Fr.
DT	0	FABIEN LOVETT	6-4	318	R-SR.
-OR-	44	JOSHUA FARMER	6-3	311	R-SO.
	99	Malcolm Ray	6-2	292	r-Jr.
DE	11	PATRICK PAYTON	6-5	239	R-SO.
	54	Byron Turner Jr.	6-4	244	r-So.
LB	15	TATUM BETHUNE	6-1	530	R-SR.
	36	Omar Graham Jr.	6-1	225	r-Fr.
-or-	18	Blake Nichelson	6-3	215	Fr.
LB	4	KALEN DeLOACH	6-1	212	R-SR.
-OR-	10	DJ LUNDY	6-1	244	R-JR.
<i>-OR-</i> NICK	10 7	DJ LUNDY Jarrian Jones	6-1 6-0	244 191	R-JR. R-SR.
					R-SR.
	7	JARRIAN JONES	6-0	191	R-SR.
NICK	7 21	JARRIAN JONES Greedy Vance Jr.	6-0 5-11	191 170	R-SR. r-Jr. R-JR.
NICK	7 21 23 20	JARRIAN JONES Greedy Vance Jr. FENTRELL CYPRESS II	6-0 5-11 6-0	191 170 187	R-SR. r-Jr. R-JR.
CB	7 21 23 20	JARRIAN JONES Greedy Vance Jr. FENTRELL CYPRESS II Azareye'h Thomas	6-0 5-11 6-0 6-2	191 170 187 194	R-SR. r-Jr. R-JR. So. R-SO.
CB	7 21 23 20 38	JARRIAN JONES Greedy Vance Jr. FENTRELL CYPRESS II Azareye'h Thomas SHYHEIM BROWN	6-0 5-11 6-0 6-2 6-2	191 170 187 194 205	R-SR. r-Jr. R-JR. So. R-SO.
BUCK CB	7 21 23 20 38 27	JARRIAN JONES Greedy Vance Jr. FENTRELL CYPRESS II Azareye'h Thomas SHYHEIM BROWN Ashlynd Barker	6-0 5-11 6-0 6-2 6-2 6-3	191 170 187 194 205 206	R-SR. r-Jr. R-JR. So. R-SO. r-Fr.
BUCK CB	7 21 23 20 38 27	JARRIAN JONES Greedy Vance Jr. FENTRELL CYPRESS II Azareye'h Thomas SHYHEIM BROWN Ashlynd Barker AKEEM DENT	6-0 5-11 6-0 6-2 6-2 6-3 6-1	191 170 187 194 205 206 191	R-SR. r-Jr. R-JR. So. R-SO. r-Fr. R-SR.
BUCK CB	7 21 23 20 38 27 1 3	JARRIAN JONES Greedy Vance Jr. FENTRELL CYPRESS II Azareye'h Thomas SHYHEIM BROWN Ashlynd Barker AKEEM DENT Kevin Knowles II	6-0 5-11 6-0 6-2 6-2 6-3 6-1 5-11	191 170 187 194 205 206 191	R-SR. r-Jr. R-JR. So. R-SO. r-Fr. R-SR. Jr. Fr.
NICK CB BUCK FS	7 21 23 20 38 27 1 3 12	JARRIAN JONES Greedy Vance Jr. FENTRELL CYPRESS II Azareye'h Thomas SHYHEIM BROWN Ashlynd Barker AKEEM DENT Kevin Knowles II Conrad Hussey	6-0 5-11 6-0 6-2 6-3 6-1 5-11 6-0	191 170 187 194 205 206 191 187 195	R-SR. r-Jr. R-JR. So. R-SO. r-Fr. R-SR. Jr. Fr.
NICK CB BUCK FS	7 21 23 20 38 27 1 3 12 24	JARRIAN JONES Greedy Vance Jr. FENTRELL CYPRESS II Azareye'h Thomas SHYHEIM BROWN Ashlynd Barker AKEEM DENT Kevin Knowles II Conrad Hussey K.J. Kirkland	6-0 5-11 6-0 6-2 6-2 6-3 6-1 5-11 6-0 6-1	191 170 187 194 205 206 191 187 195 197	R-SR. r-Jr. So. R-SO. r-Fr. R-SR. Jr. Fr. Fr.

SPECIALISTS

K	88	RYAN FITZGERALD	6-1	198	R-JR.
	98	Tyler Keltner	5-11	188	r-Sr.
P	29	ALEX MASTROMANNO	6-1	235	R-JR.
	43	Mac Chiumento	6-4	219	r-Fr.
SNP	49	JAMES ROSENBERRY JR.	6-0	230	R-SR.
	61	Mason Arnold	6-0	215	r-So.
Н	29	ALEX MASTROMANNO	6-1	235	R-JR.
	43	Mac Chiumento	6-4	219	r-Fr.
KOS	88	RYAN FITZGERALD	6-1	198	R-JR.
	98	Tyler Keltner	5-11	188	r-Sr.

RETURNERS

KR	5	DEUCE SPANN	6-4	207	R-JR.
-OR-	29	RODNEY HILL	5-10	190	R-FR.
KR	26	CAZIAH HOLMES	5-11	208	R-JR.
	7	Destyn Hill	6-0	193	Fr.
PR	4	KEON COLEMAN	6-4	215	JR.
	9	Lawrance Toafili	6-0	188	R-Jr.

l	CAR	EER	ST	ART	TS		
Player	'19	'20	'21	,55	'23	Strk	<u>Ttl</u>
OFFENSE							
Jaheim Bell ¹	-	-	5	6	9	3	20
Trey Benson	-	-	-	6	10	3	16
Jeremiah Byers²	2	3	13	12	12	38	42
Keon Coleman ³	-	-	-	12	11	3	23
Preston Daniel	-	2	-	2	-	-	4
Ja'Khi Douglas	-	1	3	-	2	-	6
Markeston Douglas	-	-	-	4	1	-	5
D'Mitri Emmanuel ⁴	12	6	7	13	12	25	50
Bless Harris ⁵	2	5	-	1	5	-	13
Destyn Hill	-	-	-	-	5	-	5
Keiondre Jones ⁶	-	7	13	5	1	1	23
Kyle Morlock ⁷	-	-	-	5	9	2	11
Kentron Poitier	-	-	-	-	5	-	2
Casey Roddick ⁸	2	6	10	12	11	-	41
Tate Rodemaker	-	1	-	-	1	1	5
Robert Scott Jr.	-	7	11	11	1	-	30
Thomas Shrader	-	1	-	-	-	-	1
Maurice Smith	2	7	8	12	10	9	39
Lawrance Toafili	-	2	2	6	5	-	15
Jordan Travis	-	6	8	13	11	-	38
Darius Washington	3	5	12	7	8	4	35
Darion Williamson	-	-	-	-	1	-	1
Johnny Wilson ⁹	-	1	2	13	9	3	24
¹ at South Carolina, 2021-22 ⁶ at Auhurn, 2020-22							

 ¹at South Carolina, 2021-22
 6 at Auburn, 2020-22

 ²at UTEP, 2019-22
 7 at Shorter, 2022

 ³at Michigan State, 2022
 8 at Colorado, 2019-22

 ⁴at Charlotte, 2019-21
 9 at Arizona State, 2020-21

 ⁵at Lamar, 2019-20

Player '19 '20 '21 '22 '23 Strk Ttl DEFENSE Tatum Bethune¹ 5 12 11 9 6 **37** 10 Dennis Briggs Jr. 5 3 3 Dylan Brown² 4 9 12 12 14 Shyheim Brown 2 Fentrell Cypress $\mathrm{II}^{\scriptscriptstyle 3}$ 6 9 17 27 1 Kalen DeLoach 11 13 11 36 Akeem Dent 5 8 12 7 39 10 Gilber Edmond⁴ 10 12 Joshua Farmer 12 6 12 12 36 42 Braden Fiske⁵ 12 Renardo Green 5 2 12 50 31 Darrell Jackson Jr.⁶ 12 13 Jarrian Jones⁷ 3 6 10 3 28 21 Kevin Knowles II 7 11 Fabien Lovett⁷ 13 2 31 DJ Lundy 11 5 17 Patrick Payton 12 12 12 5 Malcolm Ray 2 7 Greedy Vance Jr.8 13

¹at UCF, 2020-216at Maryland, 2021; at Miami, 2022²at Rhode Island, 2019-22³at Mississippi State, 2019³at Virginia, 2021-228at Louisville, 2021⁴at South Carolina, 20229at Albany, 2020-21⁵at Western Michigan, 2020-22

9

12

11

Jared Verse⁹

17 33



_	Name	Pos	Ht	Wt	CI	Hometown/HS/Previous School
0	Ja'Khi Douglas	WR	5-9	189	r-JR	Houma, La./Terrebonne
0	Fabien Lovett	DL	6-4	318	r-SR	Vicksburg, Miss./Olive Branch/Mississippi St.
1	Akeem Dent	DB	6-1	191	r-SR	Pahokee, Fla./Palm Beach Central
3	Trey Benson	RB	6-1	223	r-JR	Greenville, Miss./St. Joseph Catholic/Oregon
3	Kevin Knowles II	DB	5-11	187	JR	Hollywood, Fla./McArthur
4	Keon Coleman	WR	6-4	215	JR	Opelousas, La./Opelousas Catholic/Michigan State
4	Kalen DeLoach	LB	6-1	212	r-SR	Savannah, Ga./Islands
5	Deuce Spann	WR	6-4	207	r-JR	St. Petersburg, Fla./Lakewood/Illinois
5	Jared Verse	DL	6-4	260	r-JR	Dayton, Ohio/Central Columbia (Pa.)/Albany
6	Jaheim Bell	TE	6-3	239	r-JR	Lake City, Fla./Valdosta (Ga.)/South Carolina
6	Dennis Briggs Jr.	DL	6-4	290	r-SR	Kissimmee, Fla./Gateway
7	Destyn Hill	WR	6-0	193	FR	New Orleans, La./Edna Karr
7	Jarrian Jones	DB	6-0	191	r-SR	Magee, Miss./Northwest Rankin/Mississippi St.
8	Renardo Green	DB	6-0	186	r-SR	Orlando, Fla./Wekiva
8	Hykeem Williams	WR	6-2	208	FR	Fort Lauderdale, Fla./Stranahan
9	Lawrance Toafili	RB	6-0	188	r-JR	St. Petersburg, Fla./Pinellas Park
10	AJ Duffy	QB	6-2	217	r-FR	Inland Empire, Calif./Rancho Verde
				244		
10	DJ Lundy	LB	6-1		r-JR	Ocilla, Ga./Irwin County
11_	Brock Glenn	QB	6-2	213	FR	Covington, Tenn./Lausanne Collegiate School
11_	Patrick Payton	DL	6-5	239	r-SO	Miami, Fla./Miami Northwestern
12	Michael Grant	QB	6-3	201	FR	Tallahassee, Fla./Maclay
12	Conrad Hussey	DB	6-0	195	FR	Sunrise, Fla./St. Thomas Aquinas
13	Edwin Joseph	DB	6-0	190	FR	Tamarac, Fla./Chaminade-Madonna Prep
13	Jordan Travis	QB	6-l	212	r-SR	West Palm Beach, Fla./The Benjamin School/Louisville
14	Darrell Jackson Jr.	DL	6-5	334	JR	Havana, Fla./Gadsden County/Miami
14	Johnny Wilson	WR	6-7	237	r-JR	Pacoima, Calif./Calabasas/Arizona State
15	Tatum Bethune	LB	6-1	230	r-SR	Miami, Fla./Miami Central/UCF
16	Quindarrius Jones	DB	6-2	191	FR	Meridian, Miss./Meridian
16	Dylan McNamara	QB	6-2	218	r-FR	Naples, Fla./Barron Collier
18	Blake Nichelson	LB	6-3	215	FR	Ripon, Calif./Manteca
18	Tate Rodemaker	QB	6-4	196	r-JR	Valdosta, Ga./Valdosta
19	Gilber Edmond	ĎL	6-4	257	r-JR	Fort Pierce, Fla./Westwood/South Carolina
19	Vandrevius Jacobs	WR	6-0	175	FR	Fort Pierce, Fla./Vero Beach
50	Azareye'h Thomas	DB	6-2	194	SO	Niceville, Fla./Niceville
21	Greedy Vance Jr.	DB	5-11	170	r-JR	Kenner, La./Edna Karr/Louisville
21	Darion Williamson	WR	6-3	204	r-JR	Brownsville, Tenn./Haywood
55	CJ Campbell Jr.	RB	5-9	196	r-S0	Kaplan, La./Bay (Fla.)
55	Jaden Jones	DL	6-5	252	r-S0	Montgomery, Ala./Park Crossing/Hutchinson (Kan.) CC
53	Fentrell Cypress II	DB	6-0	187	r-JR	Rock Hill, S.C./Northwestern/Virginia
24	K.J. Kirkland	DB	6-l	197	FR	Jacksonville, Fla./Raines
26	Caziah Holmes	RB	5-11	208	r-JR	Titusville, Fla./Cocoa/Penn State
<u>26</u>					r-SR	
<u>20</u> 27	Dwayne Wells Jr.	DB DB	6-1 6-3	201 206	r-FR	Tampa, Fla./Armwood/Coffeyville CC (Kan.)
	Ashlynd Barker					Columbus, Ga./Northside/Iowa Western CC
58	Justin Cryer	LB	6-l	225	FR	Katy, Texas/Royal
58	Samuel Singleton Jr.	RB	5-11	188	FR	Charleston, S.C./Fleming Island (Fla.)
29	Rodney Hill	RB	5-10	190	r-FR	Statesboro, Ga./Bulloch Academy
29	Alex Mastromanno	<u>P</u>	6-l	235	r-JR	Melbourne, Australia/Brighton Grammar
30	Ja'Bril Rawls	DB	6-l	170	FR	Pensacola, Fla./Pensacola Catholic
31	Solomon Lowery Jr.	WR	6-3	192	FR	St. Petersburg, Fla./Lakewood
31	DeMarco Ward	LB	6-1	227	FR	Duluth, Ga./Duluth
32	Jeremiah Giedrys	WR	6-1	201	r-JR	Fernandina Beach, Fla./Fernandina Beach
32	Peter Warrick Jr.	DB	5-10	170	r-S0	Marietta, Ga./Marietta/FAU
33	Demetric Stephens	RB	5-11	205	FR	Tallahassee, Fla./Lincoln
35	Dylan Brown-Turner	LB	6-1	210	FR	Dallas, Texas/South Oak Cliff
36	Omar Graham Jr.	LB	6-1	225	r-FR	Fort Lauderdale, Fla./Stranahan
37	Christian White	DB	5-11	177	r-FR	Ellenwood, Ga./Eagle's Landing Christian Academy
38	Shyheim Brown	DB	6-2	205	r-S0	Lake City, Fla./Columbia
39	Jaden Floyd	DB	5-11	197	r-S0	Winter Garden, Fla./West Orange
39	Vance Nicklaus	TE	6-5	240	r-S0	Norcross, Ga./Wesleyan School
		LB	6-0	555	r-FR	Tampa, Fla./Jesuit
	ATLATTIU					
41 42	AJ Cottrill Harold Stubbs IV	DB	5-11	173	r-FR	Jacksonville, Fla./Oakleaf

58 Emile Aime LB 43 Danj Altine DB 96 Dante Anderson DL 72 Julian Armella OL 61 Mason Arnold LS 27 Ashlynd Barker DB 6 Jaheim Bell TE 3 Trey Benson RB 15 Tatum Bethune LB 46 Ashton Bracewell LB 46 Ashton Bracewell LB 48 Jayden Bradford DB 6 Dennis Briggs Jr. DL 97 Dylan Brown DL 38 Shyheim Brown DB 35 Dylan Brown-Turner LB 81 Joshua Burrell ATH 63 Jeremiah Byers OL 22 CJ Campbell Jr. RB 47 Jimmy Casey TE 69 Kanaya Charlton OL 43 Mac Chiumento P 44 Keon Coleman </th <th></th> <th>ALPHABETICAL</th> <th></th>		ALPHABETICAL	
96 Dante Anderson DL 72 Julian Armella OL 61 Mason Arnold LS 27 Ashlynd Barker DB 6 Jaheim Bell TE 3 Trey Benson RB 15 Tatum Bethune LB 46 Ashton Bracewell LB 48 Jayden Bradford DB 6 Dennis Briggs Jr. DL 97 Dylan Brown DL 38 Shyheim Brown DB 35 Dylan Brown-Turner LB 81 Joshua Burrell ATH 63 Jeremiah Byers OL 22 CJ Campbell Jr. RB 81 Joshua Burrell ATH 63 Jeremiah Byers OL 24 Kalen Calenan WR 47 Jimmy Casey TE 69 Kanaya Charlton OL 43 Mac Chiumento P 4 Keon Colem		Emile Aime	
72 Julian Armella OL 61 Mason Arnold LS 27 Ashlynd Barker DB 6 Jaheim Bell TE 3 Trey Benson RB 15 Tatum Bethune LB 46 Ashton Bracewell LB 46 Ashton Bracewell LB 48 Jayden Bradford DB 6 Dennis Briggs Jr. DL 97 Dylan Brown DL 38 Shyheim Brown DB 35 Dylan Brown-Turner LB 81 Joshua Burrell ATH 63 Jeremiah Byers OL 22 CJ Campbell Jr. RB 47 Jimmy Casey TE 69 Kanaya Charlton OL 43 Mac Chiumento P 4 Keon Coleman WR 41 AJ Cottrill LB 86 Brian Courtney TE 28 Justin Cryer<			
61 Mason Arnold LS 27 Ashlynd Barker DB 6 Jaheim Bell TE 3 Trey Benson RB 15 Tatum Bethune LB 46 Ashton Bracewell LB 48 Jayden Bradford DB 6 Dennis Briggs Jr. DL 97 Dylan Brown DL 38 Shyheim Brown DB 35 Dylan Brown-Turner LB 81 Joshua Burrell ATH 63 Jeremiah Byers OL 22 CJ Campbell Jr. RB 47 Jimmy Casey TE 69 Kanaya Charlton OL 43 Mac Chiumento P 4 Keon Coleman WR 41 AJ Cottrill LB 86 Brian Courtney TE 28 Justin Cryer LB 23 Fentrell Cypress II DB 45 Preston Dani			
27 Ashlynd Barker DB 6 Jaheim Bell TE 3 Trey Benson RB 15 Tatum Bethune LB 46 Ashton Bracewell LB 48 Jayden Bradford DB 6 Dennis Briggs Jr. DL 97 Dylan Brown DL 38 Shyheim Brown DB 35 Dylan Brown-Turner LB 81 Joshua Burrell ATH 63 Jeremiah Byers OL 22 CJ Campbell Jr. RB 47 Jimmy Casey TE 69 Kanaya Charlton OL 43 Mac Chiumento P 4 Keon Coleman WR 41 AJ Cottrill LB 86 Brian Courtney TE 28 Justin Cryer LB 28 Justin Cryer LB 29 Ja'Khi Douglas WR 45 Preston Daniel <td></td> <td></td> <td></td>			
6 Jaheim Bell TE 3 Trey Benson RB 15 Tatum Bethune LB 46 Ashton Bracewell LB 48 Jayden Bradford DB 6 Dennis Briggs Jr. DL 97 Dylan Brown DL 38 Shyheim Brown DB 35 Dylan Brown-Turner LB 81 Joshua Burrell ATH 63 Jeremiah Byers OL 22 CJ Campbell Jr. RB 47 Jimmy Casey TE 69 Kanaya Charlton OL 43 Mac Chiumento P 4 Keon Coleman WR 41 AJ Cottrill LB 86 Brian Courtney TE 28 Justin Cryer LB 23 Fentrell Cypress II DB 45 Preston Daniel TE 4 Kalen Deloach LB 45 Preston Dani			DR
15 Tatum Bethune LB 46 Ashton Bracewell LB 48 Jayden Bradford DB 6 Dennis Briggs Jr. DL 97 Dylan Brown DL 38 Shyheim Brown DB 35 Dylan Brown-Turner LB 81 Joshua Burrell ATH 63 Jeremiah Byers OL 22 CJ Campbell Jr. RB 47 Jimmy Casey TE 69 Kanaya Charlton OL 43 Mac Chiumento P 4 Keon Coleman WR 41 AJ Cottrill LB 86 Brian Courtney TE 28 Justin Cryer LB 23 Fentrell Cypress II DB 45 Preston Daniel TE 44 Kalen DeLoach LB 1 Akeem Dent DB 0 Ja'Khi Douglas WR 85 Markeston	6		
46 Ashton Bracewell LB 48 Jayden Bradford DB 6 Dennis Briggs Jr. DL 97 Dylan Brown DL 38 Shyheim Brown DB 35 Dylan Brown-Turner LB 81 Joshua Burrell ATH 63 Jeremiah Byers OL 22 CJ Campbell Jr. RB 47 Jimmy Casey TE 69 Kanaya Charlton OL 43 Mac Chiumento P 4 Keon Coleman WR 41 AJ Cottrill LB 86 Brian Courtney TE 28 Justin Cryer LB 23 Fentrell Cypress II DB 24 Kalen DeLoach LB 4 Kalen DeLoa			
48 Jayden Bradford DB 6 Dennis Briggs Jr. DL 97 Dylan Brown DL 38 Shyheim Brown DB 35 Dylan Brown-Turner LB 81 Joshua Burrell ATH 63 Jeremiah Byers OL 22 CJ Campbell Jr. RB 47 Jimmy Casey TE 69 Kanaya Charlton OL 43 Mac Chiumento P 4 Keon Coleman WR 41 AJ Cottrill LB 86 Brian Courtney TE 28 Justin Cryer LB 23 Fentrell Cypress II DB 44 Kalen DeLoach LB 45 Preston Daniel TE 44 Kalen DeLoach LB 1 Akeem Dent DB 0 Ja'Khi Douglas WR 85 Markeston Douglas TE 10 AJ Duffy			
6 Dennis Briggs Jr. DL 97 Dylan Brown DL 38 Shyheim Brown DB 35 Dylan Brown-Turner LB 81 Joshua Burrell ATH 63 Jeremiah Byers OL 22 CJ Campbell Jr. RB 47 Jimmy Casey TE 69 Kanaya Charlton OL 43 Mac Chiumento P 4 Keon Coleman WR 41 AJ Cottrill LB 86 Brian Courtney TE 28 Justin Cryer LB 24 Keon Coleman WR 41 AJ Cottrill LB 86 Brian Courtney TE 28 Justin Cryer LB 36 Brian Courtney TE 28 Justin Cryer LB 44 Kaleen Deloach LB 45 Preston Daniel TE 44 Kaleen Deloach <td>46</td> <td></td> <td></td>	46		
97 Dylan Brown DL 38 Shyheim Brown DB 35 Dylan Brown-Turner LB 81 Joshua Burrell ATH 63 Jeremiah Byers OL 22 CJ Campbell Jr. RB 47 Jimmy Casey TE 69 Kanaya Charlton OL 43 Mac Chiumento P 4 Keon Coleman WR 41 AJ Cottrill LB 86 Brian Courtney TE 28 Justin Cryer LB 23 Fentrell Cypress II DB 45 Preston Daniel TE 4 Kalen DeLoach LB 45 Preston Daniel TE 4 Kalen Deloach LB 1 Akeem Dent DB 0 Ja'Khi Douglas WR 85 Markeston Douglas TE 10 AJ Duffy QB 54 Jaylen Early			
Shyheim Brown DB Shyheim Brown-Turner BB Joshua Burrell ATH Joshua Burrell ATH SJeremiah Byers OL CJ Campbell Jr. RB Kanaya Charlton Jimmy Casey FE Kanaya Charlton Coleman KR Joshua Burrell Keon Coleman KR Joshua Chiumento P Keon Coleman KR Justin Cryer Justin Cryer BB Justin Cryer BB Fentrell Cypress II BB Freston Daniel Kalen DeLoach Kalen DeLoach Kalen Deloach BB Ja'Khi Douglas KR Markeston Douglas KR Markeston Douglas TE Joshua Jaylen Early Jaylen Early Jaylen Early Joshua Farmer DL Gilber Edmond DL The Wiltri Emmanuel The Wiltri Emmanuel CL RB Joshua Farmer DL RB Grant Fielder DL SS Braden Fiske DL RB Ryan Fitzgerald K Joshua Farmer DL RB Grant Fielder DL SS Braden Fiske DL RB Ryan Fitzgerald K Joshua Farmer DL RB Grant Fielder DL SS Braden Fiske DL RB Ryan Fitzgerald K Ryan Fitzgerald R R Caziah Holmes R R Renardo Green BB Rena			
35Dylan Brown-TurnerLB81Joshua BurrellATH63Jeremiah ByersOL22CJ Campbell Jr.RB47Jimmy CaseyTE69Kanaya CharltonOL43Mac ChiumentoP4Keon ColemanWR41AJ CottrillLB86Brian CourtneyTE28Justin CryerLB23Fentrell Cypress IIDB45Preston DanielTE4Kalen DeLoachLB1Akeem DentDB0Ja'Khi DouglasWR85Markeston DouglasTE10AJ DuffyQB54Jaylen EarlyOL19Gilber EdmondDL71D'Mitri EmmanuelOL77Bryson EstesOL44Joshua FarmerDL98Grant FielderDL55Braden FiskeDL88Ryan FitzgeraldK39Jaden FloydDB32Jeremiah GiedrysWR11Brock GlennQB36Omar Graham Jr.LB12Michael GrantQB35Beless HarrisOL47Donny HiebertDB58Bless HarrisOL47Donny HiebertDB57Aaron HesterDL47Donny HiebertDB58Bless HarrisOL47	38	Shyheim Brown	
G3 Jeremiah Byers OL 22 CJ Campbell Jr. RB 47 Jimmy Casey TE 69 Kanaya Charlton OL 43 Mac Chiumento P 4 Keon Coleman WR 41 AJ Cottrill LB 86 Brian Courtney TE 28 Justin Cryer LB 23 Fentrell Cypress II DB 45 Preston Daniel TE 4 Kalen DeLoach LB 1 Akeem Dent DB 0 Ja'Khi Douglas WR 85 Markeston Douglas TE 10 AJ Duffy QB 54 Jaylen Early OL 19 Gilber Edmond DL 71 D'Mitri Emmanuel OL 77 Bryson Estes OL 44 Joshua Farmer DL 98 Grant Fielder DL 55 Braden Fiske DL 88 Ryan Fitzgerald K 39 Jaden Floyd DB 32 Jeremiah Giedrys WR 11 Brock Glenn QB 36 Omar Graham Jr. LB 12 Michael Grant QB 45 Lamont Green Jr. DL 8 Renardo Green DB 58 Bless Harris OL 57 Aaron Hester DL 58 Rodney Hill WR 29 Rodney Hill RB 26 Caziah Holmes RB 17 Destyn Hill WR 29 Rodney Hill RB 26 Caziah Holmes RB 27 Jarrian Jones DB 28 Grant Fioles OL 29 Jarrian Jones DB 20 Jarrian Jones DB 21 Jarrian Jones DB			
22 CJ Campbell Jr. RB 47 Jimmy Casey TE 69 Kanaya Charlton OL 43 Mac Chiumento P 4 Keon Coleman WR 41 AJ Cottrill LB 86 Brian Courtney TE 28 Justin Cryer LB 23 Fentrell Cypress II DB 45 Preston Daniel TE 44 Kalen DeLoach LB 1 Akeem Dent DB 0 Ja'Khi Douglas WR 85 Markeston Douglas TE 10 AJ Duffy QB 54 Jaylen Early OL 19 Gilber Edmond DL 71 D'Mitri Emmanuel OL 71 Bryson Estes OL 98 Grant Fielder DL 98 Grant Fielder DL 98 Grant Fielder DL 88 Ryan Fitzgerald			
47 Jimmy Casey TE 69 Kanaya Charlton OL 43 Mac Chiumento P 4 Keon Coleman WR 41 AJ Cottrill LB 86 Brian Courtney TE 28 Justin Cryer LB 23 Fentrell Cypress II DB 24 Kalen DeLoach LB 4 Kalen DeLoach LB 1 Akeem Dent DB 0 Ja'Khi Douglas WR 85 Markeston Douglas TE 10 AJ Duffy QB 54 Jaylen Early OL 19 Gilber Edmond DL 71 D'Mitri Emmanuel OL 71 Bryson Estes OL 98 Grant Fielder DL 98 Grant Fielder DL 98 Grant Fielder DL 88 Ryan Fitzgerald K 39 Jaden Floyd <	63		
69 Kanaya Charlton OL 43 Mac Chiumento P 4 Keon Coleman WR 41 AJ Cottrill LB 86 Brian Courtney TE 28 Justin Cryer LB 23 Fentrell Cypress II DB 23 Fentrell Cypress II DB 44 Kalen DeLoach LB 1 Akeem Dent DB 0 Ja'Khi Douglas WR 85 Markeston Douglas TE 10 AJ Duffy QB 54 Jaylen Early OL 19 Gilber Edmond DL 71 D'Mitri Emmanuel OL 71 Bryson Estes OL 98 Grant Fielder DL 98 Grant Fielder DL 98 Grant Fielder DL 88 Ryan Fitzgerald K 39 Jaden Floyd DB 32 Jeremiah Giedrys <td></td> <td></td> <td></td>			
43 Mac Ćhiumento P 4 Keon Coleman WR 41 AJ Cottrill LB 86 Brian Courtney TE 28 Justin Cryer LB 23 Fentrell Cypress II DB 24 Kalen DeLoach LB 4 Kalen DeLoach LB 1 Akeem Dent DB 0 Ja'Khi Douglas WR 85 Markeston Douglas TE 10 AJ Duffy QB 54 Jaylen Early OL 19 Gilber Edmond DL 71 D'Mitri Emmanuel OL 77 Bryson Estes OL 98 Grant Fielder DL 98 Grant Fielder DL 98 Grant Fielder DL 98 Ryan Fitzgerald K 39 Jaden Floyd DB 32 Jeremiah Giedrys WR 11 Brock Glenn			
4 Keon Coleman WR 41 AJ Cottrill LB 86 Brian Courtney TE 28 Justin Cryer LB 23 Fentrell Cypress II DB 45 Preston Daniel TE 4 Kalen DeLoach LB 1 Akeem Dent DB 0 Ja'Khi Douglas WR 85 Markeston Douglas TE 10 AJ Duffy QB 54 Jaylen Early QL 19 Gilber Edmond DL 71 D'Mitri Emmanuel OL 77 Bryson Estes OL 98 Grant Fielder DL 98 Grant Fielder DL 98 Braden Fiske DL 98 Ryan Fitzgerald K 39 Jaden Floyd DB 32 Jeremiah Giedrys WR 11 Brock Glenn QB 36 Omar Graham Jr.		Mac Chiumento	
86 Brian Courtney TE 28 Justin Cryer LB 23 Fentrell Cypress II DB 45 Preston Daniel TE 4 Kalen DeLoach LB 1 Akeem Dent DB 0 Ja'Khi Douglas WR 85 Markeston Douglas TE 10 AJ Duffy QB 54 Jaylen Early OL 19 Gilber Edmond DL 71 D'Mitri Emmanuel OL 71 D'Mitri Emmanuel OL 77 Bryson Estes OL 98 Grant Fielder DL 98 Grant Fielder DL 98 Grant Fielder DL 98 Bratt Fielder DL 88 Ryan Fitzgerald K 39 Jaden Floyd DB 32 Jeremiah Giedrys WR 11 Brock Glenn QB 36 Omar Graham Jr. <td></td> <td></td> <td></td>			
28 Justin Cryer LB 23 Fentrell Cypress II DB 45 Preston Daniel TE 4 Kalen DeLoach LB 1 Akeem Dent DB 0 Ja'Khi Douglas WR 85 Markeston Douglas TE 10 AJ Duffy QB 54 Jaylen Early OL 19 Gilber Edmond DL 71 D'Mitri Emmanuel OL 71 Bryson Estes OL 98 Grant Fielder DL 98 Grant Fielder DL 98 Grant Fielder DL 98 Grant Fielder DL 88 Ryan Fitzgerald K 39 Jaden Floyd DB 32 Jeremiah Giedrys WR 11 Brock Glenn QB 32 Jeremiah Giedrys WR 11 Brock Glenn QB 45 Lamont Green Jr.			
23 Fentrell Cypress II DB 45 Preston Daniel TE 4 Kalen DeLoach LB 1 Akeem Dent DB 0 Ja'Khi Douglas WR 85 Markeston Douglas TE 10 AJ Duffy QB 54 Jaylen Early OL 19 Gilber Edmond DL 71 D'Mitri Emmanuel OL 71 Bryson Estes OL 72 Bryson Estes OL 98 Grant Fielder DL 98 Grant Fielder DL 98 Grant Fielder DL 98 Braden Fiske DL 88 Ryan Fitzgerald K 39 Jaden Floyd DB 32 Jeremiah Giedrys WR 11 Brock Glenn QB 36 Omar Graham Jr. LB 12 Michael Grant QB 45 Lamont Green Jr.			
45 Preston Daniel TE 4 Kalen DeLoach LB 1 Akeem Dent DB 0 Ja'Khi Douglas WR 85 Markeston Douglas TE 10 AJ Duffy QB 54 Jaylen Early OL 19 Gilber Edmond DL 71 D'Mitri Emmanuel OL 77 Bryson Estes OL 44 Joshua Farmer DL 98 Grant Fielder DL 55 Braden Fiske DL 88 Ryan Fitzgerald K 39 Jaden Floyd DB 32 Jeremiah Giedrys WR 11 Brock Glenn QB 36 Omar Graham Jr. LB 12 Michael Grant QB 45 Lamont Green Jr. DL 8 Renardo Green DB 58 Bless Harris OL 47 Donny Hiebert	58		
4 Kalen DeLoach LB 1 Akeem Dent DB 0 Ja'Khi Douglas WR 85 Markeston Douglas TE 10 AJ Duffy QB 54 Jaylen Early OL 19 Gilber Edmond DL 71 D'Mitri Emmanuel OL 77 Bryson Estes OL 44 Joshua Farmer DL 98 Grant Fielder DL 55 Braden Fiske DL 88 Ryan Fitzgerald K 39 Jaden Floyd DB 32 Jeremiah Giedrys WR 11 Brock Glenn QB 32 Jeremiah Giedrys WR 11 Brock Glenn QB 36 Omar Graham Jr. LB 12 Michael Grant QB 45 Lamont Green Jr. DL 8 Renardo Green DB 58 Bless Harris OL 57 Aaron Hester DL 47 Donny Hiebert DB 7 Destyn Hill WR 29 Rodney Hill RB 26 Caziah Holmes RB 12 Conrad Hussey DB 14 Darrell Jackson Jr. DL 19 Vandrevius Jacobs WR 87 Xavier Johnson WR 22 Jaden Jones DL 7 Jarrian Jones DB 75 Keiondre Jones DL 16 Quindarrius Jones DB			
1 Akeem Dent DB 0 Ja'Khi Douglas WR 85 Markeston Douglas TE 10 AJ Duffy QB 54 Jaylen Early OL 19 Gilber Edmond DL 71 D'Mitri Emmanuel OL 77 Bryson Estes OL 44 Joshua Farmer DL 98 Grant Fielder DL 55 Braden Fiske DL 88 Ryan Fitzgerald K 39 Jaden Floyd DB 32 Jeremiah Giedrys WR 11 Brock Glenn QB 32 Jeremiah Giedrys WR 11 Brock Glenn QB 36 Omar Graham Jr. LB 17 Michael Grant QB 45 Lamont Green Jr. DL 8 Renardo Green DB 8 Bless Harris OL 57 Aaron Hester DL 47 Donny Hiebert DB 7 Destyn Hill WR 29 Rodney Hill RB 26 Caziah Holmes RB 12 Conrad Hussey DB 14 Darrell Jackson Jr. DL 19 Vandrevius Jacobs WR 87 Xavier Johnson WR 28 Jaden Jones DL 7 Jarrian Jones DB 75 Keiondre Jones OL 16 Quindarrius Jones DB			
OJa'Khi DouglasWR85Markeston DouglasTE10AJ DuffyQB54Jaylen EarlyOL19Gilber EdmondDL71D'Mitri EmmanuelOL77Bryson EstesOL44Joshua FarmerDL98Grant FielderDL55Braden FiskeDL88Ryan FitzgeraldK39Jaden FloydDB32Jeremiah GiedrysWR11Brock GlennQB36Omar Graham Jr.LB12Michael GrantQB45Lamont Green Jr.DL8Renardo GreenDB58Bless HarrisOL57Aaron HesterDL47Donny HiebertDB7Destyn HillWR29Rodney HillRB26Caziah HolmesRB12Conrad HusseyDB14Darrell Jackson Jr.DL19Vandrevius JacobsWR87Xavier JohnsonWR22Jaden JonesDL7Jarrian JonesDB75Keiondre JonesOL16Quindarrius JonesDB	<u> </u>		
10 AJ Duffy QB 54 Jaylen Early OL 19 Gilber Edmond DL 71 D'Mitri Emmanuel OL 77 Bryson Estes OL 44 Joshua Farmer DL 98 Grant Fielder DL 55 Braden Fiske DL 88 Ryan Fitzgerald K 39 Jaden Floyd DB 32 Jeremiah Giedrys WR 11 Brock Glenn QB 36 Omar Graham Jr. LB 12 Michael Grant QB 45 Lamont Green Jr. DL 8 Renardo Green DB 58 Bless Harris OL 47 Donny Hiebert DB 7 Destyn Hill WR 29 Rodney Hill RB 26 Caziah Holmes RB 12 Conrad Hussey DB 14 Darrell Jackson Jr.			
54 Jaylen Éarly ÔL 19 Gilber Edmond DL 71 D'Mitri Emmanuel OL 77 Bryson Estes OL 44 Joshua Farmer DL 98 Grant Fielder DL 55 Braden Fiske DL 88 Ryan Fitzgerald K 39 Jaden Floyd DB 32 Jeremiah Giedrys WR 11 Brock Glenn QB 36 Omar Graham Jr. LB 12 Michael Grant QB 45 Lamont Green Jr. DL 8 Renardo Green DB 58 Bless Harris OL 57 Aaron Hester DL 47 Donny Hiebert DB 7 Destyn Hill WR 29 Rodney Hill RB 26 Caziah Holmes RB 12 Conrad Hussey DB 14 Darrell Jackson Jr.			
19 Gilber Edmond DL 71 D'Mitri Emmanuel OL 77 Bryson Estes OL 444 Joshua Farmer DL 98 Grant Fielder DL 55 Braden Fiske DL 88 Ryan Fitzgerald K 39 Jaden Floyd DB 32 Jeremiah Giedrys WR 11 Brock Glenn QB 36 Omar Graham Jr. LB 12 Michael Grant QB 45 Lamont Green Jr. DL 8 Renardo Green DB 58 Bless Harris OL 57 Aaron Hester DL 47 Donny Hiebert DB 7 Destyn Hill WR 29 Rodney Hill RB 26 Caziah Holmes RB 12 Conrad Hussey DB 14 Darrell Jackson Jr. DL 19 Vandrevius Jacobs<			
71 D'Mitri Emmanuel OL 77 Bryson Estes OL 444 Joshua Farmer DL 98 Grant Fielder DL 55 Braden Fiske DL 88 Ryan Fitzgerald K 39 Jaden Floyd DB 32 Jeremiah Giedrys WR 11 Brock Glenn QB 36 Omar Graham Jr. LB 12 Michael Grant QB 45 Lamont Green Jr. DL 8 Renardo Green DB 58 Bless Harris OL 57 Aaron Hester DL 47 Donny Hiebert DB 7 Destyn Hill WR 29 Rodney Hill RB 26 Caziah Holmes RB 12 Conrad Hussey DB 14 Darrell Jackson Jr. DL 19 Vandrevius Jacobs WR 87 Xavier Johnson			
77 Bryson Estes OL 44 Joshua Farmer DL 98 Grant Fielder DL 55 Braden Fiske DL 88 Ryan Fitzgerald K 39 Jaden Floyd DB 32 Jeremiah Giedrys WR 11 Brock Glenn QB 36 Omar Graham Jr. LB 12 Michael Grant QB 45 Lamont Green Jr. DL 8 Renardo Green DB 58 Bless Harris OL 57 Aaron Hester DL 47 Donny Hiebert DB 7 Destyn Hill WR 29 Rodney Hill RB 12 Conrad Hussey DB 14 Darrell Jackson Jr. DL 19 Vandrevius Jacobs WR 87 Xavier Johnson WR 22 Jaden Jones DL 7 Jarrian Jones DB 75 Keiondre Jones OL 16 Quindarrius Jones DB			
44 Joshua Farmer DL 98 Grant Fielder DL 55 Braden Fiske DL 88 Ryan Fitzgerald K 39 Jaden Floyd DB 32 Jeremiah Giedrys WR 11 Brock Glenn QB 36 Omar Graham Jr. LB 12 Michael Grant QB 45 Lamont Green Jr. DL 8 Renardo Green DB 58 Bless Harris OL 57 Aaron Hester DL 47 Donny Hiebert DB 7 Destyn Hill WR 29 Rodney Hill RB 26 Caziah Holmes RB 12 Conrad Hussey DB 14 Darrell Jackson Jr. DL 19 Vandrevius Jacobs WR 87 Xavier Johnson WR 22 Jaden Jones DL 7 Jarrian Jones DB 75 Keiondre Jones OL 16 Quindarrius Jones DB			
55Braden FiskeDL88Ryan FitzgeraldK39Jaden FloydDB32Jeremiah GiedrysWR11Brock GlennQB36Omar Graham Jr.LB12Michael GrantQB45Lamont Green Jr.DL8Renardo GreenDB58Bless HarrisOL57Aaron HesterDL47Donny HiebertDB7Destyn HillWR29Rodney HillRB26Caziah HolmesRB12Conrad HusseyDB14Darrell Jackson Jr.DL19Vandrevius JacobsWR87Xavier JohnsonWR22Jaden JonesDL7Jarrian JonesDB75Keiondre JonesOL16Quindarrius JonesDB	44		
88Ryan FitzgeraldK39Jaden FloydDB32Jeremiah GiedrysWR11Brock GlennQB36Omar Graham Jr.LB12Michael GrantQB45Lamont Green Jr.DL8Renardo GreenDB58Bless HarrisOL57Aaron HesterDL47Donny HiebertDB7Destyn HillWR29Rodney HillRB26Caziah HolmesRB12Conrad HusseyDB14Darrell Jackson Jr.DL19Vandrevius JacobsWR87Xavier JohnsonWR22Jaden JonesDL7Jarrian JonesDB75Keiondre JonesOL16Quindarrius JonesDB			
39 Jaden Floyd DB 32 Jeremiah Giedrys WR 11 Brock Glenn QB 36 Omar Graham Jr. LB 12 Michael Grant QB 45 Lamont Green Jr. DL 8 Renardo Green DB 58 Bless Harris OL 57 Aaron Hester DL 47 Donny Hiebert DB 7 Destyn Hill WR 29 Rodney Hill RB 26 Caziah Holmes RB 12 Conrad Hussey DB 14 Darrell Jackson Jr. DL 19 Vandrevius Jacobs WR 87 Xavier Johnson WR 22 Jaden Jones DL 7 Jarrian Jones DB 75 Keiondre Jones OL 16 Quindarrius Jones DB	55		
32 Jeremiah Giedrys WR 11 Brock Glenn QB 36 Omar Graham Jr. LB 12 Michael Grant QB 45 Lamont Green Jr. DL 8 Renardo Green DB 58 Bless Harris OL 57 Aaron Hester DL 47 Donny Hiebert DB 7 Destyn Hill WR 29 Rodney Hill RB 26 Caziah Holmes RB 12 Conrad Hussey DB 14 Darrell Jackson Jr. DL 19 Vandrevius Jacobs WR 87 Xavier Johnson WR 22 Jaden Jones DL 7 Jarrian Jones DB 75 Keiondre Jones OL 16 Quindarrius Jones DB	20		
11 Brock Glenn QB 36 Omar Graham Jr. LB 12 Michael Grant QB 45 Lamont Green Jr. DL 8 Renardo Green DB 58 Bless Harris OL 57 Aaron Hester DL 47 Donny Hiebert DB 7 Destyn Hill WR 29 Rodney Hill RB 26 Caziah Holmes RB 12 Conrad Hussey DB 14 Darrell Jackson Jr. DL 19 Vandrevius Jacobs WR 87 Xavier Johnson WR 87 Xavier Johnson WR 22 Jaden Jones DL 7 Jarrian Jones DB 75 Keiondre Jones OL 16 Quindarrius Jones DB			
36 Omar Graham Jr. LB 12 Michael Grant QB 45 Lamont Green Jr. DL 8 Renardo Green DB 58 Bless Harris OL 57 Aaron Hester DL 47 Donny Hiebert DB 7 Destyn Hill WR 29 Rodney Hill RB 26 Caziah Holmes RB 12 Conrad Hussey DB 14 Darrell Jackson Jr. DL 19 Vandrevius Jacobs WR 87 Xavier Johnson WR 87 Xavier Johnson WR 22 Jaden Jones DL 7 Jarrian Jones DB 75 Keiondre Jones OL 16 Quindarrius Jones DB			
12Michael GrantQB45Lamont Green Jr.DL8Renardo GreenDB58Bless HarrisOL57Aaron HesterDL47Donny HiebertDB7Destyn HillWR29Rodney HillRB26Caziah HolmesRB12Conrad HusseyDB14Darrell Jackson Jr.DL19Vandrevius JacobsWR87Xavier JohnsonWR22Jaden JonesDL7Jarrian JonesDB75Keiondre JonesOL16Quindarrius JonesDB			
8 Renardo Green DB 58 Bless Harris OL 57 Aaron Hester DL 47 Donny Hiebert DB 7 Destyn Hill WR 29 Rodney Hill RB 26 Caziah Holmes RB 12 Conrad Hussey DB 14 Darrell Jackson Jr. DL 19 Vandrevius Jacobs WR 87 Xavier Johnson WR 22 Jaden Jones DL 7 Jarrian Jones DB 75 Keiondre Jones OL 16 Quindarrius Jones DB	12		QB
58 Bless Harris OL 57 Aaron Hester DL 47 Donny Hiebert DB 7 Destyn Hill WR 29 Rodney Hill RB 26 Caziah Holmes RB 12 Conrad Hussey DB 14 Darrell Jackson Jr. DL 19 Vandrevius Jacobs WR 87 Xavier Johnson WR 22 Jaden Jones DL 7 Jarrian Jones DB 75 Keiondre Jones OL 16 Quindarrius Jones DB			
57 Aaron Hester DL 47 Donny Hiebert DB 7 Destyn Hill WR 29 Rodney Hill RB 26 Caziah Holmes RB 12 Conrad Hussey DB 14 Darrell Jackson Jr. DL 19 Vandrevius Jacobs WR 87 Xavier Johnson WR 22 Jaden Jones DL 7 Jarrian Jones DB 75 Keiondre Jones OL 16 Quindarrius Jones DB			
47 Donny Hiebert DB 7 Destyn Hill WR 29 Rodney Hill RB 26 Caziah Holmes RB 12 Conrad Hussey DB 14 Darrell Jackson Jr. DL 19 Vandrevius Jacobs WR 87 Xavier Johnson WR 22 Jaden Jones DL 7 Jarrian Jones DB 75 Keiondre Jones OL 16 Quindarrius Jones DB			
7 Destyn Hill WR 29 Rodney Hill RB 26 Caziah Holmes RB 12 Conrad Hussey DB 14 Darrell Jackson Jr. DL 19 Vandrevius Jacobs WR 87 Xavier Johnson WR 22 Jaden Jones DL 7 Jarrian Jones DB 75 Keiondre Jones OL 16 Quindarrius Jones DB		Nonny Hiehert	
29 Rodney Hill RB 26 Caziah Holmes RB 12 Conrad Hussey DB 14 Darrell Jackson Jr. DL 19 Vandrevius Jacobs WR 87 Xavier Johnson WR 22 Jaden Jones DL 7 Jarrian Jones DB 75 Keiondre Jones OL 16 Quindarrius Jones DB			
12 Conrad Hussey DB 14 Darrell Jackson Jr. DL 19 Vandrevius Jacobs WR 87 Xavier Johnson WR 22 Jaden Jones DL 7 Jarrian Jones DB 75 Keiondre Jones OL 16 Quindarrius Jones DB		Rodney Hill	
14 Darrell Jackson Jr. DL 19 Vandrevius Jacobs WR 87 Xavier Johnson WR 22 Jaden Jones DL 7 Jarrian Jones DB 75 Keiondre Jones OL 16 Quindarrius Jones DB	26		
19Vandrevius JacobsWR87Xavier JohnsonWR22Jaden JonesDL7Jarrian JonesDB75Keiondre JonesOL16Quindarrius JonesDB			
87 Xavier Johnson WR 22 Jaden Jones DL 7 Jarrian Jones DB 75 Keiondre Jones OL 16 Quindarrius Jones DB			
22 Jaden Jones DL 7 Jarrian Jones DB 75 Keiondre Jones OL 16 Quindarrius Jones DB			
7 Jarrian Jones DB 75 Keiondre Jones OL 16 Quindarrius Jones DB			
75 Keiondre Jones OL 16 Quindarrius Jones DB			
16 Quindarrius Jones DB	75	Keiondre Jones	OL
13 Edwin Joseph DB	16	Quindarrius Jones	
	13	Edwin Joseph	<u>DB</u>

PRONUNCIATIONS

EMILE AIME	EE-mil Aim
DANJ ALTINE	Don-Jay ALL-tih-nay
JAHEIM Bell	jah-HEEM
Joshua BURRELL	Burr-L
KANAYA Charlton	kuh-NIE-uh
Mac CHIUMENTO	Shuh-men-toe
FENTRELL Cynress IT	fen-TRFII

JA'KHI Douglas	juh-Ki
MARKESTON Douglas	Mar-KEE-ston
Bryson ESTES	Ess-teez
Braden FISKE	FISK
Jeremiah GIEDRYS	Ghee-dris
Donny HIEBERT	Hee-bert
VANDREVIUS Jacobs	van-DRE-vee-us

JARRIAN Jones	JAR-ee-un
QUINDARRIUS Jones	QUIN-dare-ee-us
Kevin KNOWLES II	NOLES
Alex MASTROMANNO	mas-truh-MAHN-oh
Kentron POITIER	Por-teer
Tate RODEMAKER	ROD-uh-maker
George SKLAVENITIS	Skle-vuh-nee-tees

AZAREYE'H Thomas	uh-ZAR-ee-yay
AYOBAMI TIFASE	Eye-O-bah-mee Te-fa-say
Lawrance TOAFILI	Toe-uh-fill-ee
HYKEEM Williams	HI-keem
DARION Williamson	DARE-ee-on



No 43	<i>Name</i> Danj Altine	<i>Pos</i> DB	Ht 5-9	<i>Wt</i> 190	<i>CI</i> r-SR	Hometown/HS/Previous School Miami, Fla./Miami Killian		ALPHA
43		<u> </u>	6-4	219	r-FR	Daytona Beach, Fla./Seabreeze	00	T.I I/- II
43	Mac Chiumento	DL	6-3	311	r-S0		98	Tyler Kelt
44 45	Joshua Farmer Preston Daniel	TE	6-4	236	r-JR	Port St. Joe, Fla./Gadsden County	24	K.J. Kirkla
		DL	6-3			Memphis, Tenn./Evangelical Christian	3	Kevin Kn
45	Lamont Green Jr.			223	FR	Miami, Fla./Gulliver Prep	99	Max Lars
46	Ashton Bracewell	LB	6-3	227 237	FR	Palm Coast, Fla./Flagler-Palm Coast	80	Goldie La
47	Jimmy Casey	TE	6-7		r-FR	Quakertown, Pa./The Peddie School	0	Fabien Lo
47	Donny Hiebert	DB	6-2	196	FR	Gainesville, Fla./Buchholz	31	Solomon
48	Jayden Bradford	DB	6-0	172	FR	Kissimmee, Fla./Osceola	10	DJ Lundy
48	Jackson West	TE	6-4	244	r-SO	Huntsville, Ala./Huntsville	95	Daniel Ly
49	James Rosenberry Jr.	LS	6-0	230	r-SR	Delaware, Ohio/Olentangy/Maryland	29	Alex Mas
52	Robert Scott Jr.	OL	6-5	313	r-JR	Conway, Ark./Conway	92	Liam Mcl
53	Maurice Smith	OL	6-3	296	r-JR	Miami, Fla./Miami Central	83	Zamari N
53	Brandon Torres	LB	6-1	225	FR	Naples, Fla./Barron Collier	16	Dylan Mo
54	Jaylen Early	OL	6-4	299	r-FR	Duncanville, Texas/Duncanville	93	Malakai I
54	Byron Turner Jr.	DL	6-4	244	r-SO	Port Sulphur, La./St. Augustine	84	Kyle Mor
55	Braden Fiske	DL	6-5	297	r-SR	Michigan City, Ind./Michigan City/Western Michigan	60	Peyton N
55	Qae'shon Sapp	OL	6-4	325	r-FR	Leesburg, Ga./Lee County	18	Blake Nic
56	KJ Sampson	DL	6-3	304	FR	New Bern, N.C./New Bern	39	Vance Ni
57	Aaron Hester	DL	6-2	241	r-FR	Jacksonville, Fla./Fletcher	66	Ben Osta
58	Emile Aime	LB	5-9	550	r-SO	Miami Gardens, Fla./University School	65	Andre' Ot
58	Bless Harris	OL	6-5	326	r-SR	New Orleans, La./St. Augustine/Lamar	11	Patrick P
60	Peyton Naylor	LS	5-10	191	FR	Tallahassee, Fla./Maclay	89	Xavier Pe
61	Mason Arnold	LS	6-0	215	r-S0	Tampa, Fla./Carrollwood/Ohio State	82	Carson P
63	Jeremiah Byers	OL	6-4	325	r-JR	Austin, Texas/L.C. Anderson/UTEP	88	Kentron
64	David Stickle	OL	6-3	285	r-JR	Pace, Fla./Pace	89	Jerrale P
65	Andre' Otto	OL	6-5	326	FR	Key West, Fla./Key West	30	Ja'Bril Ra
66	Ben Ostaszewski	OL	6-3	291	r-JR	Cumming, Ga./North Forsyth	99	Malcolm
67	Thomas Shrader	OL	6-5	295	r-JR	Venice, Fla./Venice	78	Daughtry
68	LaNard Toney	OL OL	6-0	306	r-FR	Rockledge, Fla./Cocoa	70	Casey Ro
69	Kanaya Charlton	OL OL	6-5	338	r-FR	Brunswick, Ga./Brunswick	18	Tate Rod
70	Casey Roddick	OL OL	6-4	309	r-SR	Ojai, Calif./St. Bonaventure/Colorado	49	James Ro
71	D'Mitri Emmanuel	OL OL	6-2	309	r-SR	Charlotte, N.C./Marvin Ridge/Charlotte	56	KJ Samps
72	Julian Armella	OL OL	6-6	320	r-FR	Miami, Fla./St. Thomas Aquinas	55	Qae'shon
75	Keiondre Jones	OL OL	6-3	332	r-JR	LaGrange, Ga./Callaway/Auburn	52	Robert S
76	Darius Washington	OL OL	6-4	306	r-JR	Pensacola, Fla./West Florida	67	Thomas S
77	Bryson Estes	OL OL	6-3	300	r-S0	McDonough, Ga./Eagle's Landing Christian Academy	79	Lucas Sir
78	Daughtry Richardson	OL OL	6-5	316	r-FR	Miami, Fla./Miami Central	28	Samuel S
79	Lucas Simmons	OL OL	6-8	313	FR	Stockholm, Sweden/Clearwater Academy Int'l (Fla.)	94	George S
80	Goldie Lawrence	WR	6-0	193	FR	Sanford, Fla./Seminole	53	Maurice
81	Joshua Burrell	ATH	6-2	216	r-S0	Blythewood, S.C./Blythewood	5	Deuce Sp
85	Carson Pielock	WR	6-l	192	r-FR	Lake Nona, Fla./Lake Nona	33	Demetric
83	Zamari McKenley	WR	5-10	167	FR	Fort Lauderdale, Fla./Stranahan	64	David Sti
	Kyle Morlock		6-6	239	r-JR	Blairsville, Ga./Union County/Shorter	42	Harold St
84 85	Markeston Douglas	<u>TE</u> TE	6-4	285	r-JR	Brownsville, Tenn./Haywood	50	Azareye'h
86	Brian Courtney	TE	6-3	238	SO SO	Ashburn, Va./Independence	91	Ayobami
87	Xavier Johnson	WR	6-2	196	JR	Chandler, Arizona/San Tan Charter School	9	Lawrance
	Ryan Fitzgerald	K	6-l	198	r-JR		68	LaNard To
88		WR	6-3	205	r-JR	Coolidge, Ga./Colquitt County Coconut Grove, Fla./Miami Palmetto	53	Brandon
88	Kentron Poitier				FR	Tampa, Fla./Berkeley Prep	13	Jordan Tr
89	Xavier Perkins	DL	6-4	245			54	Byron Tui
89	Jerrale Powers	TE	6-4	236	r-FR	Fort Worth, Texas/Duncanville	21	Greedy Va
91	Ayobami Tifase	DL	6-4	299	r-FR	Baltimore, Md./Concordia Prep	5	Jared Ver
92	Liam McCormick	DL	6-3	283	r-SO	Islip, N.Y./IMG Academy (Fla.)	31	DeMarco
93	Malakai Menzer	DL	6-1	247	r-JR	Punta Gorda, Fla./Charlotte	35	Peter Wa
94	George Sklavenitis	DL	6-2	242	r-FR	Cooper City, Fla./Chaminade-Madonna	76	Darius W
95	Daniel Lyons	DL	6-4	288	r-FR	Miami, Fla./Homestead Senior	26	Dwayne \
96	Dante Anderson	DL	6-3	240	r-FR	Miami, Fla./Homestead Senior	48	Jackson
97	Dylan Brown	DL	6-2	335	r-SR	Tampa, Fla./The Hotchkiss School (Conn.)/Rhode Island	37	Christiar
98	Grant Fielder	DL	6-2	235	FR	Smyrna, Ga./Campbell	8	Hykeem \
98	Tyler Keltner	K	5-11	188	r-SR	Tallahassee, Fla./Chiles/ETSU	21	Darion W
99	Max Larson	K	6-0	196	r-SO	Davie, Fla./St. Thomas Aquinas	14	Johnny W
99	Malcolm Ray	DL	6-2	292	r-JR	Miami Gardens, Fla./Miami Carol City		
						:		

	ALPHABETICAL	
98	Tyler Keltner	K
<u>24</u> 3	K.J. Kirkland Kevin Knowles II	DB DB
99	Max Larson	K
80	Goldie Lawrence	WR
0	Fabien Lovett	DL
31	Solomon Lowery Jr.	WR
10	DJ Lundy	LB
95 29	Daniel Lyons	DL P
95	Alex Mastromanno Liam McCormick	DL
83	Zamari McKenley	WR
16	Dylan McNamara	QB
93	Malakai Menzer	DL
84	Kyle Morlock	TE
60	Peyton Naylor	LS
18	Blake Nichelson	<u>LB</u> TE
39 66	Vance Nicklaus Ben Ostaszewski	OL OL
65	Andre' Otto	OL
11	Patrick Payton	DL
89	Xavier Perkins	DL
85	Carson Pielock	WR
88	Kentron Poitier	WR
89	Jerrale Powers	TE
30	Ja'Bril Rawls	DB
99 78	Malcolm Ray	DL OL
70	Daughtry Richardson Casey Roddick	OL OL
18	Tate Rodemaker	QB
49	James Rosenberry Jr.	LS
56	KJ Sampson	DL
55	Qae'shon Sapp	OL
52	Robert Scott Jr.	OL
67	Thomas Shrader	OL
79 28	Lucas Simmons	OL RB
94	Samuel Singleton Jr. George Sklavenitis	DL
53	Maurice Smith	OL
5	Deuce Spann	WR
33	Demetric Stephens	RB
64	David Stickle	OL
42	Harold Stubbs IV	<u>DB</u>
20	Azareye'h Thomas	DB
<u>91</u> 9	Ayobami Tifase	DL RB
68	Lawrance Toafili LaNard Toney	OL ND
53	Brandon Torres	LB
13	Jordan Travis	QB
54	Byron Turner Jr.	DL
21	Greedy Vance Jr.	DB
5	Jared Verse	DL
31	DeMarco Ward	LB
32	Peter Warrick Jr.	DB
<u>76</u> 26	Darius Washington Dwayne Wells Jr.	OL DB
48	Jackson West	TE
37	Christian White	DB
8	Hykeem Williams	WR
21	Darion Williamson	WR
14	Johnny Wilson	WR

PRONUNCIATIONS

EMILE AIME	EE-mil Aim
DANJ ALTINE	Don-Jay ALL-tih-nay
JAHEIM Bell	jah-HEEM
Joshua BURRELL	Burr-L
KANAYA Charlton	kuh-NIE-uh
Mac CHIUMENTO	Shuh-men-toe
FENTRELL Cypress II	fen-TRELL

JA'KHI Douglas	juh-Ki
MARKESTON Douglas	Mar-KEE-ston
Bryson ESTES	Ess-teez
Braden FISKE	FISK
Jeremiah GIEDRYS	Ghee-dris
Donny HIEBERT	Hee-bert
VANDREVIUS Jacobs	van-DRE-vee-us

JARRIAN Jones	JAR-ee-un
QUINDARRIUS Jones	QUIN-dare-ee-us
Kevin KNOWLES II	NOLES
Alex MASTROMANNO	mas-truh-MAHN-oh
Kentron POITIER	Por-teer
Tate RODEMAKER	ROD-uh-maker
George SKLAVENITIS	Skle-vuh-nee-tees

AZAREYE'H Thomas	uh-ZAR-ee-yay
AYOBAMI TIFASE	Eye-O-bah-mee Te-fa-say
Lawrance TOAFILI	Toe-uh-fill-ee
HYKEEM Williams	HI-keem
DARION Williamson	DARE-ee-on





6 JAHEIM BELL 6-3 - 239 · r-Junior · Lake City, Fla. · Valdosta (Ga.)/South Carolina	4 KEON COLEMAN W. 6-4-215-Junior-Opelousas, La Opelousas Catholic/Michigan State	<u>2020 8 6 11 1.8 0 5 1.4</u>
RECEIVING YR. G REC YDS AVG TD LG AVG/G 2020* 5 1 29 29.0 0 29 5.8 2021* 13 30 497 16.6 5 82 38.2		2022 7 1 8 8.0 0 8 1.1
2022* 12 25 231 19.3 2 46 19.3 2023 12 39 503 12.9 2 49 41.9 TOT 42 95 1,260 13.3 9 82 30.0	2023 11 46 639 13.9 11 58 5 TOT 33 111 1,487 13.4 19 58 4 RUSHING	I KICKOFF RETURNS YR. G RET YDS AVG TD LG AVG/G 2020 8 8 158 19.8 0 28 19.8 2021 12 6 96 16.0 0 24 8.0
RUSHING YR. G RUSH YDS AVG TD LG AVG/G C020* 5 0 0 0.0 0 0 0.0	2022 12 0 0 0.0 0 0 2023 11 1 2 2.0 0 2	76 2022 7 0 0 0.0 0 0 0.0 2023 8 2023 8 2023 8 2024 18.1 254 18.1 28 7.2 28 7.2 29 29 29 29 29 29 29
TOT 42 84 303 3.6 4 20 7.2 Receptions	PUNT RETURNS YR. G RET YDS AVG TD LG AVG 2021 10 - - - - - - 2022 12 - - - - - - 2023 11 25 300 12.0 0 72 2	Long Rush
Receiving Touchdowns 2 (2x), last Tennessee, 11/19/2022* Rush Attempts .17, Tennessee, 11/19/2022* Rush Yards .82, Tennessee, 11/19/2022* Rush Touchdowns .1 (4x), last vs. LSU, 9/3/2023 Long Rush .20, vs. North Carolina, 12/30/2021 (Duke's Mayo Bowl)*		Long Kick Return
*at South Carolina 3 TREY BENSON 61 · 223 · r-Junior · Greenville, Miss. · St. Joseph Catholic/Oregon	Receiving Touchdowns 3, vs. LSU. 9/3/20 Rushing Attempts 1, at Boston College, 9/17/20 Rushing Yards Net 2, at Boston College, 9/17/20 Long Rush 2, at Boston College, 9/17/20 Long Punt Return 72. Syracuse, 10/14/20	64 • 285 • r-Junior • Brownsville, Tenn. • Haywood 23 RECEIVING
RUSHING YR. G RUSH YDS AVG TD LG AVG/G 2021* 10 6 22 3.7 1 9 2.2 2022 13 154 990 6.4 9 45 76.2	All-Purpose Yards247, Syracuse, 10/14/20 *at Michigan State	
2023 12 138 838 6.1 14 85 69.8 TOT 35 298 1,850 6.2 24 85 52.9 RECEIVING	63 · 238 · Sophomore · Ashburn, Va. · Independence RECEIVING YR. G REC YDS AVG TD LG AVG	Receptions
YR. 6 REC YDS AVG TD LG AVG/6 2021* 10 0 0 0.0 0 0 0.0 2022* 13 13 144 11.1 0 34 11.1 2023 12 18 212 11.8 1 80 17.7 TOT 35 31 356 11.5 1 80 10.2	2023 12 - <td></td>	
KICKOFF RETURNS YR. G RET YDS AVG TD LG 2021* 10 0 0 0.0 0 0 2022* 13 5 192 384 1 93	Receiving Yards	P2 YR. G COM ATT PCT YDS TD INT LG AVG/G
2023	6-4 • 236 • r-Junior • Memphis, Tenn. • Evangelical Christian RECEIVING	RUSHING YR. G RUSH YDS AVG TD LG AVG/G 2022 3 1 5 5.0 0 5 1.7
Rush Attempts 20, Florida, 11/25/2022 Rush Yards 200, Virginia Tech, 10/7/2023 Rush Touchdowns .3 (3x), last at Florida, 11/26/2023 Long Rush 85, Virginia Tech, 10/7/2023 Receptions 4, at Wake Forest, 10/28/2023 Receiving Yards 100, at Wake Forest, 10/28/2023 Receiving Touchdowns 1, at Wake Forest, 10/28/2023	2021 12 1 5 5.0 0 5 2022 13 3 15 5.0 1 7 2023 12 1 4 4.0 1 4 TOT 46 7 69 9.9 2 36	0.0
Long Reception. 80, at Wake Forest, 10/28/2023 Long Kick Return 93, Boston College, 9/24/2022 Kick Return Touchdowns 1, Boston College, 9/24/2022 All-Purpose Yards. 200, Virginia Tech, 10/7/2023 Total Touchdowns 3 (3x), last Florida, 11/25/2023	Receptions 1 (7x), last at Boston College, 9/17/20 Receiving Yards 36, North Carolina, 10/17/20 Receiving Touchdowns 1 (2x), last at Boston College, 9/17/20 All-Purpose Yards 36, North Carolina, 10/17/20 Long Kick Return 14, at Boston College, 9/17/20 Tackles 1 (3x) last at Louisville, 9/16/20	Pass Touchdowns
22 CJ CAMPBELL JR 59 · 196 · r-Sophomore · Kaplan, La. · Bay (Fla.)	O Ja'KHI DOUGLAS 59·189·r-Junior·Houma, La.·Terrebonne	7 6-2 • 209 • Freshman • Covington, Tenn. • Lausanne Collegiate PASSING
RUSHING YR. G RUSH YDS AVG TD LG AVG/G 2022 6 18 64 3.6 2 15 10.7 2023 9 7 117 16.7 1 70 13.0 TOT 15 25 181 7.2 3 70 12.1	RECEIVING YR. G REC YDS AVG TD LG AVC 2020 8 7 116 16.6 2 68 1. 2021 12 14 255 18.2 1 60 2	5 3 Rushing
Rush Attempts 8, at Miami, 11/5/2022 Rush Yards 78, North Alabama, 11/18/2023 Rush Touchdowns 1 (3x), last North Alabama, 11/18/2023 Long Rush 70, North Alabama, 11/18/2023 Tackles 2 (2x), last Virginia Tech, 10/7/2023	2022 7 10 123 12.3 2 27 1 2023 8 12 230 19.2 0 62 20	YR. G RUSH YDS AVG TD LG AVG/G 2023 3 6 37 6.2 1 34 12.3 TOT 3 6 37 6.2 1 34 12.3



WR

RB



7 DESTYN HILL 6-0 • 195 • Freshman • New Orleans, La. • Edna Karı	WR
Pass Yards Longest Pass	
Completed Passes	
Total Passes	
Long Rush	34, Southern Miss, 9/9/2023
Rush Touchdowns	
Rush AttemptsRush Yards	
	// N . / A . / 33/20/0000

RECEIV	ING						
YR.	G	REC	YDS	AVG	TD	LG	AVG/G
2023	9	6	87	14.5	0	30	9.7
TOT	9	6	87	14.5	0	30	9.7

		DNE Y			Academv		RB		
RUSHII	NG		,						
YR.	G	RUSH	YDS	AVG	TD	LG	AVG/G		
5055	4	27	144	5.3	1	18	36.0		
2023	11	47	181	3.9	1	19	16.4		
TOT	15	74	325	4.4	5	19	21.6		
RECEIV	RECEIVING								
YR.	G	REC	YDS	AVG	TD	LG	AVG/G		
5ሀ55	4	Π	Π	NΠ	Π	Π	NΠ		

5055	4	0	0	0.0	0	0	0.0
5053	11	5	83	16.6	0	48	7.5
TOT	15	5	83	16.6	0	48	5.5
KICKOF	FF RETUR	NS					
YR.	G	RET	YDS		AVG	TD	LG
5055	4	-	-		-	-	
5053	11	5	42	ά	21.0	0	27
TOT	15	2	42	2	1.0	0	27

Rush Attempts	
Rush Yards	55, Duquesne, 8/27/2022
Rush Touchdowns	1 (2x),last Duke , 10/21/2023
Long Rush	19, Southern Miss, 9/9/2023
Receptions	2, at Pittsburgh, 11/4/2023
Receiving Yards	
Long Reception	48, at Pittsburgh, 11/4/2023
Long Kick Return	27, Duke, 10/21/2023

26 5-11 · 20	RB										
RUSHING											
YR.	G	RUSH	YDS	AVG	TD	LG	AVG/G				
2020*	9	51	227	4.5	2	36	25.2				
2021*	3	5	27	5.4	0	9	9.0				
5053	12	21	156	7.4	2	40	13.0				
TOT	24	77	410	5.3	4	40	17.1				
RECEIV	RECEIVING										
YR.	G	REC	YDS	AVG	TD	LG	AVG/G				
5050*	9	6	37	6.2	0	12	4.1				
2021*	3	0	0	0.0	0	0	0.0				
5053	12	4	56	14.0	5	26	4.7				
TOT	24	10	93	9.3	5	26	3.9				
Ruch A	Homnte					12 Illinnie	*ncnc/pr/cr				

INOIS, 12/19/2020"
inois, 12/19/2020*
inois, 12/19/2020*
ern Miss, 9/9/2023
Iowa, 11/21/2020*
abama, 11/18/2023
abama, 11/18/2023
abama, 11/18/2023
, vs. LSU, 9/3/2023

19 VANDREVIUS Jacobs	WI
6-0 • 175 • Freshman • Fort Pierce, Fla. • Vero Beach	

RECEIVING									
YR.	G	REC	YDS	AVG	TD	LG	AVG/G		
5053	4	3	60	20.0	1	28	15.0		
TOT	4	3	60	20.0	1	28	15.0		

Receptions	
Receiving Yards	28, North Alabama, 11/18/2023
Long Reception	28, North Alabama, 11/18/2023
3	

84 KYLE MORLOCK	TE
6-6 • 239 • r-Junior • Blairsville, Ga. • Union County/Shorter	

RECEIVING							
YR.	G	REC	YDS	AVG	TD	LG	AVG/G
5050*	3	6	82	13.7	0	31	27.3
2021*	10	21	362	17.2	5	45	36.2
5055*	11	30	446	14.9	6	48	40.5
5053	12	19	255	13.4	0	63	21.3
TOT	36	76	1,145	15.1	11	63	31.8

Receptions	7, Erskine College, 11/13/2021*
Receiving Yards	
Long Reception	63. at Pittsburgh. 11/4/2023
Receiving Touchdowns	
*at Shorter	. 3

WR 88 KENTRON **POITIER**

6-3 • 205 • r-Junior • Coconut Grove, Fla. • Miami Palmetto

RECEIV	ING						
YR.	G	REC	YDS	AVG	TD	LG	AVG/G
5050	6	4	39	9.8	0	14	6.5
2021	11	4	55	5.5	0	7	2.0
5055	13	14	283	20.2	4	48	21.8
5053	9	5	52	26.0	0	33	5.8
TOT	39	24	396	16.5	4	48	10.2

Receptions	4, Duquesne, 8/27/2022
Receiving Yards	
Receiving Touchdowns	
Long Reception	48, Duquesne, 8/27/2022

QB 18 TATE **RODEMAKER** 6-4 • 196 • r-Junior • Valdosta, Ga. • Valdosta

PASSI	PASSING									
YR.	G	COM	ATT	PCT	YDS	TD	INT	LG	AVG/G	
5050	4	17	29	58.6	130	0	3	23	32.5	
2021	3	1	5	50.0	7	0	0	7	2.3	
5055	7	18	31	58.1	254	2	5	69	36.3	
5053	9	32	56	57.1	510	5	0	49	56.7	
TOT	23	68	118	57.6	901	7	5	69	39.2	

RUSHIN	IG						
YR.	G	RUSH	YDS	AVG	TD	LG	AVG/G
5050	4	8	(-13)	(-1.6)	0	17	(-3.2)
2021	3	0	0	0	0	0	0.0
5055	7	10	14	1.4	0	55	2.0
5053	9	9	(-18)	(-2.0)	0	10	(-2.0)
TOT	23	27	(-17)	(-0.4)	0	55	(-0.7)

Pass Attempts	25, at Florida, 11/25/2023
Pass Completions	13, North Alabama, 11/18/2023
Pass Yards	217, North Alabama, 11/18/2023
Pass Touchdowns	2 (3x), last North Alabama, 11/18/2023
Long Pass	69, at Louisville, 9/16/2022
Rush Attempts	5, at Florida, 11/25/2023
Rush Yards	17, at Miami, 11/5/2022
Long Rush	22, at Miami, 11/5/2022
Total Offense Yards	227, North Alabama, 11/18/2023

5 DEUCE **SPANN** 64 • 207 • r-Junior • St. Petersburg, Fla. • Lakewood/Illinois

RECEIV	ING						
YR.	G	REC	YDS	AVG	TD	LG	AVG/G
2020*	1	0	0	0.0	0	0	0.0
2021*	9	5	124	24.8	5	45	13.8
5055	12	8	64	8.0	0	50	5.3
2023	9	1	23	23.0	0	23	2.6
TOT	31	14	211	15.1	5	45	6.8
RUSHIN	IG						

÷	KUSHIN	lli						
:	YR.	G	RUSH	YDS	AVG	TD	LG	AVG/G
i	2020*	1	1	1	1.0	0	1	1.0
:	2021*	9	0	0	0.0	0	0	0.0
:	5055	12	5	28	5.6	0	16	2.3
:	2023	9	3	17	5.7	0	15	1.9
i	TOT	31	9	46	5.1	0	16	1.5
:								

KICKOF	F RETUR	ins				
YR.	G	RET	YDS	AVG	TD	LG
2020*	1	-	-	-	-	-
2021*	9	-	-	-	-	-
5055	12	-	-	-	-	-
5053	9	6	555	37.0	l	99
TOT	31	6	555	37.0	1	99

Receptions	
Receiving Yards	45. Nebraska 8/28/2021*
Long Reception	
Receiving Touchdowns	1 (2x), last at Virginia 9/11/2021*
Rushing Attempts	2, vs. LSU 9/4/2022
Rushing Yards	
Longest Rush	16, vs. LSU 9/4/2022
Total Passes	1, vs. LSU, 9/3/2023
Completed Passes	1, vs. LSU, 9/3/2023
Pass Yards	17, vs. LSU, 9/3/2023
Long Pass	17, vs. LSU, 9/3/2023
Long Kick Return	99, Duke, 10/21/2023
Kick Return for Touchdown	
*at Illinois	

9 LAWRANCE TOAFILI 6-0 · 188 · r-Junior · St. Petersburg, Fla. · Pinellas Park

RUSHI	NG						
YR.	G	RUSH	YDS	AVG	TD	LG	AVG/G
5050	8	37	356	9.6	2	73	44.5
2021	9	32	163	5.1	1	38	18.1
5055	13	93	457	4.9	5	33	35.2
2023	12	59	345	5.8	3	50	28.8
TOT	42	221	1,321	6.0	11	73	31.7

RECEIV	/ING						
YR.	G	REC	YDS	AVG	TD	LG	AVG/G
5050	8	12	120	10.0	0	31	15.0
2021	9	10	116	11.6	5	75	12.9
5055	13	24	268	11.2	1	65	20.6
2023	12	21	186	8.9	1	41	15.5
TOT	42	67	690	10.3	4	75	16.4

Rush Attempts	14, at Miami, 11/5/2022
	117. Duke. 12/12/2020
Rush Touchdowns	1 (11x), last North Alabama, 11/18/2023
Long Rush	73, Duke, 12/12/2020
Receptions	
Receiving Yards	
Long Reception	75, at Clemson, 10/30/2021
Receiving Touchdowns	1 (4x), last Duke, 10/21/2023
All-Purpose Yards	154, Georgia Tech, 10/29/2022

13 JORDAN **TRAVIS** 61-212-r-Senior - West Palm Beach, Fla. - The Benjamin School/Louisville

PASSIN	IG									
YR.	G	COM	ATT	PCT	YDS	YD/CMP	TD	INT	LG	AVG/G
2018*	3	4	14	28.6	71	17.8	1	1	31	23.6
2019	4	6	11	54.5	79	13.2	0	0	63	19.8
5050	8	72	131	55.0	1,056	14.7	6	6	68	132.0
2021	10	155	194	62.9	1,539	12.6	15	6	75	153.9
5055	13	556	353	64.0	3,214	14.2	24	5	78	247.2
2023	11	207	324	63.9	2,756	13.3	50	5	80	250.5
TOT	49	637	1,027	62.0	8,715	13.7	66	50	80	177.9





	GM.	. 13 A	CC CHA	MPIO	NSHI	P GAME	VS. LO
RUSHIN	NG						
YR.	G	RUSH	YDS	AVG	TD	LG	AVG/G
2018*	3	8	40	5.0	0	25	13.3
2019	4	23	228	9.9	3	66	57.0
5050	- 8	97	559	5.8	7	88	69.9
2021	10	134	530	4.0	. 7	53	53.0
5055	13	82	417	5.1	7	71	32.1
2023	11	73	176	2.4	. 7	50	16.0
TOT	49	417	1.950	4.7	31	88	39.8
*at Lou		121	1,000		-		00.0
						42, Clemson	
						2x),last Duke	
						/29/2022 (Ch	
						4, vs. L9	
						Wake Forest,	
						22, Miami	
						lorth Carolin	
						ast Syracuse,	
						88, Pit	
						t at Syracuse	
						te, 12/21/2019	
						, at Syracuse	
						/29/2022 (Ch	
						lorth Carolin	
louchd	lown Ke	sponsibility	!		ხ (მ	lx), last vs. L9	50, 9/3/2023
2023 TOT	7 7	4 4	71 71	17.8 17.8	1 1	44 44	10.1 10. 1
Recept	ions					2, Duke	, 10/21/2023
						44, Syracuse	
						44, Syracuse	
Receivi	ing Touc	hdowns				1, Syracuse,	, 10/14/2023
		RION for • Browns			IMS	ON	WR
RECEIV	ING						
YR.	G	REC	YDS	AVG	TD	LG	AVG/G
2020	3	5	15	7.5	0	8	5.0
2021	12	11	110	10.0	0	17	9.6
2022	5	8	131	16.4	0	52	26.2
2023	10	7	89	12.7	1	23	8.8
TOT	30	28	345	12.3	1	52	11.5
						oston Collegi	
						oston Collegi	
						oston Collegi Southern Mis	
1/1	INI	HNNY	/ I// //	cn.	N		WR
		11 V I V I or • Pacoima				e	<i>VVI</i> I
RECEIV	ING						
YR.	G	REC	YDS	AVG	TD	LG	AVG/G
2020*	3	6	89	14.3	0	37	29.7
2021*	5	12	154	12.8	1	28	30.8
5055	13	43	897	20.9	5	78	69.0
2023	9	39	596	15.3	5	44	66.2
TOT	20	100	1720	10.0		70	UU.C

Receivi Long Ro	ng Yards. eception					2, Duke 14, Syracuse, 14, Syracuse, 1, Syracuse,	10/14/2023 10/14/2023
			VVI ville, Tenn. •		MS	ON	WR
RECEIV	TNG						
YR.	G	REC	YDS	AVG	TD	LG	AVG/G
2020	3	2	15	7.5	0	8	5.0
2021	12	11	110	10.0	0	17	9.2
5055	5	8	131	16.4	0	52	26.2
5053	10	7	89	12.7	1	23	8.9
TOT	30	28	345	12.3	1	52	11.5
Receivi						oston Collegi oston Collegi	e, 9/24/2022
Receivi	eception ing Toucho	lowns		. 50 1	52, B 1,	oston Colleg Southern Mis	
Receivi	JOH 7 · r-Junior	lowns	'WII	. 50 1	52, B 1,	oston Colleg Southern Mis	ss, 9/9/2023
14 6-7 · 23	JOH 7 · r-Junior	lowns	'WII	. 50 1	52, B 1,	oston Colleg Southern Mis	ss, 9/9/2023
14 6-7 · 23	JOH 7 · r-Junior	NNY • Pacoima	VVI , Calif. • Cala	L SO basas/Ariz	52, B 1, V cona State	oston Collegi Southern Mis	WR WR
Receiving 14 6-7 · 23 RECEIV YR.	JOH JOH 7 · r-Junior ING G	NNY Pacoima	, Calif. • Cala	L SO labasas/Ariz	52, B 1, vona Stato	oston Colleg Southern Mis	N/R AVG/G
Receivi 14 6-7 · 23 RECEIV VR. 2020* 2021* 2022	JOH 7 · r-Junior ING 6 3	NNY Pacoima, REC 6 12 43	, Calif. • Cala YDS 89	L SO lbasas/Ariz	TD 0 1 5	oston Colleg Southern Mis B B B B B B B B B B B B B B B B B B B	NR AVG/G 29.7
Receivi 14 6-7 · 23 RECEIV YR. 2020* 2021*	JOH JOH 7·r-Junior ING 6 3	NNY Pacoima, REC 6 12	YDS 89 154 897 596	L 50 lbasas/Ariz AVG 14.3 12.8	TD 0	oston Colleg Southern Mis B B B B B B B B B B B B B B B B B B B	WR AVG/G 29.7 30.8
Receivi 14 6-7 · 23 RECEIV VR. 2020* 2021* 2022 2023 TOT	JOH 7·r-Junior ING 6 3 5 13 9	NNY Pacoima, REC 6 12 43	VVII , Calif. • Cala VDS 89 154 897	AVG 14.3 12.8 20.9	TD 0 1 5	oston Colleg Southern Mis B B B B B B B B B B B B B B B B B B B	AVG/G 29.7 30.8 69.0
Receivi 14 6-7 · 23 RECEIV VR. 2020* 2021* 2022 2023 TOT	JOH 7 · r-Junior ING 6 3 5 13 9	NNY Pacoima REC 6 12 43 39	YDS 89 154 897 596	AVG 14.3 12.8 20.9 15.3	TD 0 1 5 2	oston Colleg Southern Mis B B B B B B B B B B B B B B B B B B B	AVG/G 29.7 30.8 69.0 66.2

07	4.	211		<u> </u>	D		_			
					BAK us, Ga. • Nor			lestern	CC	DB
/R.	G	UA	Α	TOT	TFL-YDS	PBU	FF	FR	INT	SACKS
2023 T ot	12 12	6 6	0 0	6 6	1.0-4 1.0-4	0 0	0 0	0 0	0 0	1.0-4 1. 0-4
Tackles							2,	North A	labama, 1	1/18/2023
15	TA	171	JM	B	ETH Miami Cen	UN	E		3 /	LB
/R.	G	UA	A	TOT	TFL-YDS	PBU	FF	FR	INT	SACKS
2019* 2020*	13 10	15 28	5 29	20 57	0.5-2 7.0-37	<u>1</u>	1 0	0	0 1-6	0.0-0 2.5-20
021*	12	60	48	108	5.5-19	l	1	0	2-23	2.0-11
022	13 12	43 32	41	84	9.5-29	3	0	1	0	3.0-14
023 OT	60	178	30 153	62 331	5.0-17 27.5-104	<u>2</u> 9	<u>2</u>	1	3- 29	0.0-0 7.5-45
acks							1.5	i, Georg	ia Tech, 10	0/29/2022
ass Br	reaku	ıps					1 (0.	2, at Ho	uston, 10,	/31/2020*
orced	eptio Fuml	oles				1	1 (a) .(2x), I	o, iast ast at 1	emple, 10	/13/2021*
	s Re									
					RIG		JR			DL
					, Fla. • Gatev			- FD	7117	DAGUG
/R. 2018	G 4	UA O	A 2	TOT 2	TFL-YDS 0.0-0	PBU 1	FF O	FR 0	INT O	SACKS 0.0-0
019	13	15	13	28	3.5-9	1	l	1	0	1.0-7
2020 2021	5 4	3 0	<u>3</u>	6 6	0.0-0 0.5-1	<u>0</u> 1	1 0	<u>0</u> 1	<u> </u>	0.0-0 0.0-0
022	13	5	16	21	3.5-6	1	0	0	0	3.0-6
1023 T nt	8 47	3 26	10 50	13 76	1.5-6 9.0-22	0	0	0 2	0 n	1.5-6 5.5-19
Gacks Fumble Fumble Pass Br	s For s Re reak	ced covere ups	4/\	BI	ROW	1(2) 1(2) 1	 2x), last x), last (4x), la	1.0 (4x) st at Lo at Wak ast Wak	l, last LSU, uisville, 10 e Forest, e Forest,	9/3/2023 0/24/2020 9/18/2021
					• The Hotch					0401/0
/R.	G 12	UA 1	A 4	TOT 5	TFL-YDS 0.5-1	QBH 1	FR O	FF 0	INT O	SACKS 0.5-1
			1	6	1.0-2	0	0	0	0	0.0-0
2019* 2020*	3	5	7		7 0 0	- 1	^			
2019* 2020* 2021*		7	7	14 14	1.0-3 1.0-1	1	0	<u>0</u> 0	<u> </u>	
2019* 2020* 2021* 2022* 2023	3 11 11 1	7 3 1	11 0	14 1	1.0-1 0.0-0	0	0	0	0	0.0-0 0.0-0
2019* 2020* 2021* 2022* 2023	3 11 11	7	ll	14	1.0-1	0	0	0	0	0.0-0 0.0-0
2019* 2020* 2021* 2022* 2023 TOT	3 11 11 1 38	7 3 1 17	11 0 23	14 1 40	1.0-1 0.0-0 3.5-7	0 0	0 0 0 4 (i	0 0 0 2x), last	0 0 0 t at Pitt, 9	0.0-0 0.0-0 1.5-4 /24/2022*
2019* 2020* 2021* 2022* 2023 TOT Tackles	3 11 11 1 38	7 3 1 17 Loss	11 0 23	14 1 40	1.0-1 0.0-0 3.5-7	0 0 2 (3x), las	0 0 0 4 (i	O O O 2x), last	0 0 0 t at Pitt, 9 6 Mary, 10	0.0-0 0.0-0 1.5-4 /24/2022* /29/2022*
2019* 2020* 2021* 2022* 2023 TOT Tackles Sacks	3 11 11 1 38 38	7 3 1 17 Loss	11 0 23	14 1 40	1.0-1 0.0-0 3.5-7	0 0 2 (3x), las	0 0 0 4 (i	O O O 2x), last	0 0 0 t at Pitt, 9 6 Mary, 10	0.0-0 0.0-0 1.5-4 /24/2022* /29/2022*
2019* 2020* 2021* 2022* 2023 TOT Fackles Fackles Gacks	3 11 11 38 38 5 for	7 3 1 17 Loss	11 0 23	14 1 40	1.0-1 0.0-0 3.5-7	0 0 2 (3x), las	0 0 0 4 (i st at W	O O O 2x), last	0 0 0 t at Pitt, 9 6 Mary, 10	0.0-0 0.0-0 1.5-4 /24/2022* /29/2022* /18/2021*
2019* 2020* 2021* 2022* 2023 TOT Tackles Sacks *at Rho	3 11 11 38 38 5 for	7 3 1 17 Loss	11 0 23	14 1 40 Lake C	1.0-1 0.0-0 3.5-7 1.0 BR	0 0 2 (3x), las	0 0 0 4 (i st at W	O O O 2x), last	0 0 0 t at Pitt, 9 6 Mary, 10	0.0-0 0.0-0 1.5-4 /24/2022** /29/2022* /18/2021*
2019* 2020* 2021* 2022* 2023 207 208 208 208 208 208 208 208 208 208 208	3 11 11 1 38 38 5 for	7 3 1 17 Loss	11 0 23 WHE	14 1 40 	1.0-1 0.0-0 3.5-7 1.0 1.0 1.0 1.0 1.0 1.0 1.0 1.0 1.0 1.0	0 0 2 (3x), las	0 0 0 4 (; st at W	O O O 2x), lasi /illiam { 1.0, a	0 0 0 c at Pitt, 9 G Mary, 10, t Brown, 9	/29/2022* /18/2021* DB SACKS 0.0-0
1019* 1020* 1021* 1022* 1023 100T 100T 100T 100T 100T 100T 100T 100	3 11 11 1 38 38 3 5 rest of story	7 3 1 17 Loss	11 0 23 /HE more ·	14 1 40 40 Lake C	1.0-1 0.0-0 3.5-7 1.0 1.0 1.0 1.0 1.0 1.0 1.0 1.0 1.0 1.0	0 0 2 (3x), las (3x), las pbu 0 2	0 0 0 4 (; st at W	0 0 0 2x), lass Jilliam 8 1.0, a	0 0 0 c at Pitt, 9 G Mary, 10, t Brown, 9 INT 0	0.0-0 0.0-0 1.5-4 /24/2022* /29/2022* /18/2021* DB SACKS 0.0-0 1.5-8
1019* 1020* 1021* 1022* 1023 100T 100T 100T 100T 100T 100T 100T 100	3 11 11 1 38 38 5 for	7 3 1 17 17 Loss Cophor UA 1 19 20	11 0 23 7 4 More ·	14 1 40 	1.0-1 0.0-0 3.5-7 1.0 1.0 1.0 1.0 1.0 1.0 1.0 1.0 1.0 1.0	0 0 2 (3x), las	0 0 0 4 (; st at W	O O O 2x), lasi /illiam { 1.0, a	0 0 0 c at Pitt, 9 G Mary, 10, t Brown, 9	0.0-0 0.0-0 1.5-4 /24/2022* /29/2022* /18/2021* DB SACKS 0.0-0 1.5-8 2.0-10
2019* 2020* 2021* 2021* 2022* 2023 207 Fackles Fackle	3 11 11 138 38 36 55 or 6 3 13 12 28	7 3 1 17 Loss	11 0 23 7 HE more · · · · · · · · · · · · · · · · · · ·	14 1 40 	1.0-1 0.0-0 3.5-7 1.0 1.0 1.0 1.0 1.0 1.0 1.0 1.0 1.0 1.0	0 0 2 (3x), last	0 0 0 0 0 1 1 1 1 1 1 1 1 1 1 1 1 1 1 1	0 0 0 2x), lassi 3:1.0, a	0 0 0 c at Pitt, 9, 6 Mary, 10, t Brown, 9 INT 0 0 1	0.0-0 0.0-0 1.5-4 /24/2022* /29/2022* /18/2021* SACKS 0.0-0 1.5-8 2.0-10 3.5-18
2019* 2020* 2021* 2022* 2022* 2023 TOT fackless fackless fackles	3 11 11 1 38 38 36 55 rest 6 3 13 12 28	7 3 1 17 Loss Loss January 19 20 40 Loss	11 0 23 	14 1 40 	1.0-1 0.0-0 3.5-7 1.0 1.0 1.0 1.0 1.0 1.0 1.0 1.0 1.0 1.0	0 0 2 2 (3x), last	0 0 0 0 1 1 1 1 1 1 1 1 1 1 1 1 1 1 1 1	0 0 0 2x), last i/illiam t 1.0, a	O O O S at Pitt, 9, 6 Mary, 10, t Brown, 9 INT O O 1 1	0.0-0 0.0-0 1.5-4 1/24/2022* 1/8/2021* SACKS 0.0-0 1.5-8 2.0-10 3.5-18
2019* 2020* 2021* 2022* 2023 TOT Fackles Fack	3 11 11 1 38 38 36 50 50 60 13 12 28 60 60 70 70 70 70 70 70 70 70 70 70 70 70 70	7 3 1 17 Loss Loss HY Sophor UA 1 19 20 40 Loss Loss Loss Loss Loss	11 0 23	14 1 40 Lake C DT 3 36 44 33	1.0-1 0.0-0 3.5-7 1.0 BR ity, Fla Col TFL-YDS 0.0-0 2.5-9 2.0-10 4.5-19	0 0 2 (3x), las (3x), las	0 0 0 0 0 1 8 (2x) 5 (2x)	0 0 0 0 (iilliam 8 1.0, a	O O O Stat Pitt, 9 G Mary, 10, t Brown, 9 INT O O 1 1 Florida, 1 gracuse, 1 gracuse, 1 gracuse, 1	0.0-0 0.0-0 1.5-4 1/24/2022* 2/18/2021* DB SACKS 2.0-10 3.5-18 2.0-10 3.5-18 2.0-10 3.5-18 2.0-10
2019* 2020* 2021* 20212* 20222* 2023 2023 2024 2024 2024 2024 2022 2023 2021 2022 2023 2021 2022 2023 2023	3 11 11 1 38 38 3 5 for 4 for 5 for 6 3 13 12 28 3 reaku	7 3 1 17 Loss Loss Loss UA 1 1 9 20 40 Loss	11 0 23	14 1 40 Lake C 0 T 3 3 36 44 33	1.0-1 0.0-0 3.5-7 1.0 BR ity, Fla Col 17FL-YDS 0.0-0 2.5-9 2.0-10 4.5-19	0 0 2 (3x), last	0 0 0 0 1 1 1 1 1 1 1 1 1 1 1 1 1 1 1 1	0 0 0 1 1 1 1 2 1 2 1,last at last S; last S;	O O O Stat Pitt, 9 G Mary, 10 t Brown, 9 INT O O 1 1 Florida, 1 Florida, 1 Florida, 1 Florida, 1 Florida, 1	0.0-0 0.0-0 1.5-4 124/2022* 269/2022* DB SACKS 0.0-0 1.5-8 2.0-10 3.5-18 1/25/2023 1/14/2023 1/14/2023 1/25/2029 9/4/2022

28 JUSTIN CRYE 61 • 225 • Freshman • Katy, Texas • Royal	R	LB					
YR. G UA A TOT TFL-YDS	PBU FF	FR INT SACKS					
2023 11 2 4 6 0.0-0	0 0	0 0 0.0-0					
TOT 11 2 4 6 0.0-0	0 0	0 0 0.0-0					
Tackles		3, Syracuse 10/14/2023					
OO FENTDELL OV	DDEO	9 TT DD					
23 FENTRELL CY 6-0 · 187 · r-Junior · Rock Hill, S.C. · Northw	PKE5. estern/Virginia	5 II DB					
YR. G UA A TOT TFL-YDS	PBU FF	FR INT SACKS					
2019* 2 0 0 0 0.0-0	0 0	0 0 0.0-0					
2020* 1 1 1 2 0.0-0 2021* 6 11 5 16 0.5-3	0 0	0 0 0.0-0 0 1-66 0.5-3					
2022* 9 28 11 39 0.0-0	14 0	1 0 0.0-0					
2023 12 25 11 36 1.5-6	8 1	1 0 0.0-0 2 1-66 0.5-3					
TOT 30 65 28 93 2.0-9	22 1	2 1-66 0.5-3					
Tackles 8, Richmond, 9/30/2022* Tackles for Loss .0.5 (4x), last at Florida, 11/25/2023 Sacks .0.5, William 6 Mary, 9/4/2021* Pass Breakups 3 (3x), last at Georgia Tech, 10/20/2022* Interceptions .1, at North Carolina, 9/18/2021* Fumbles Forced .1, at Pittsburgh, 11/4/2023 *at Virginia .1 (2x), last at Pittsburgh, 11/4/2023							
4 KALEN DeLOA 61 • 212 • r-Senior • Savannah, Ga. • Islands		LB					
YR. G UA A TOT TFL-YDS	PBU FF FI	R INT SACKS					
2019 8 2 1 3 0.0-0		0 0.0-0					
2020 9 6 1 7 0.0-0		0 0.0-0					
2021 12 38 31 69 6.5-17 2022 13 33 32 65 7.5-33		0 1-0 1.0-3 0 3.0-20					
2023 11 31 32 63 10.5-67	1 2 1-5						
TOT 53 110 97 207 24.5-117	10 2 1-5	3 2-6 11.0-83					
Tackles 10, Miami, 11/11/2023 Tackles for Loss .2.0 (5x), last Miami, 11/11/2023 Sacks .2.0 Miami, 11/11/2023 Pass Breakups .2, Boston College, 9/24/2022 Forced Fumbles 1 (2x), last at Pittsburgh, 11/4/2023 Fumbles Recovered .1, at Clemson, 9/23/2023 Fumble Returned for Touchdown .1, at Clemson, 9/23/2023 Interceptions 1 (2x), last at Florida, 11/25/2023							
1 AKEEM DENT 6-1 · 191 · r-Senior · Pahokee, Fla . • Palm Be	each Central	DB					
YR. G UA A TOT TFL-YDS	PBU FF FI	R INT SACKS					
<u>2019 13 21 14 35 1.5-3</u>	7 0	0 0.0-0					
2020 7 8 5 13 0.0-0 2021 10 24 20 44 0.5-5		0 0.0-0 1-0 0.5-5					
2022 13 29 24 53 0.5-0		0.0-0					
2023 10 22 15 37 2.0-5		0 0.5-2					
TOT 53 104 78 182 4.5-13		1-0 1.0-7					
Tackles							
Tackles for Loss	1.0 (2	x), last Miami, 11/11/2023					
Tackles for Loss Sacks Pass Breakups	1.0 (2 0.5 (2x) last N 2 (x), last Miami, 11/11/2023 orth Alabama, 11/18/2023 4x), last vs. LSU, 9/4/2022					
Tackles for Loss Sacks Pass Breakups Interceptions	1.0 (2 0.5 (2x) last N 2 (1, at B	x), last Miami, 11/11/2023 orth Alabama, 11/18/2023 4x), last vs. LSU, 9/4/2022 oston College, 11/20/2021					
Tackles for Loss Sacks Pass Breakups	1.0 (2 0.5 (2x) last N 2 (1, at B	x), last Miami, 11/11/2023 orth Alabama, 11/18/2023 4x), last vs. LSU, 9/4/2022 oston College, 11/20/2021					
Tackles for Loss Sacks Pass Breakups Interceptions		x), last Miami, 11/11/2023 orth Alabama, 11/18/2023 4x), last vs. 15U, 9/4/2022 oston College, 11/20/2021 ast at Florida, 11/25/2023					
Tackles for Loss		x), last Miami, 11/11/2023 orth Alabama, 11/18/2023 4x), last vs. 15U, 9/4/2022 oston College, 11/20/2021 ast at Florida, 11/25/2023					
Tackles for Loss		k), last Miami, 11/11/2023 orth Alabama, 11/18/2023 4x), last vs. LSU, 9/4/2022 oston College, 11/20/2021 ast at Florida, 11/25/2023					
Tackles for Loss		k), last Miami, 11/11/2023 orth Alabama, 11/18/2023 4x), last vs. LSU, 9/4/2022 oston College, 11/20/2021 ast at Florida, 11/25/2023 FR INT SACKS 0 0 0.0-0 0 0.0-0					
Tackles for Loss		k), last Miami, 11/11/2023 orth Alabama, 11/18/2023 4x), last vs. LSU, 9/4/2022 oston College, 11/20/2021 ast at Florida, 11/25/2023					
Tackles for Loss Sacks Pass Breakups Interceptions Fumbles Forced 19 GILBER EDIN 6-4 • 257 • r-Junior • Fort Pierce, Fla. • West YR. 6 UA A TOT TFLYDS 2020* 2 0 2 2 0.0-0 2021* 7 1 2 3 0.5-0 2022* 12 15 24 39 9.0-36		k), last Miami, 11/11/2023 orth Alabama, 11/18/2023 4x), last vs. LSU, 9/4/2022 oston College, 11/20/2021 ast at Florida, 11/25/2023 FR INT SACKS 0 0 0.0-0 0 0 0.0-0 0 0 2.0-23					
Tackles for Loss Sacks Pass Breakups Interceptions Fumbles Forced 19 GILBER EDIN 6-4 · 257 · r-Junior · Fort Pierce, Fla. · Westo YR. 6 UA A TOT TFL-YOS 2020* 2 0 2 2 0.0-0 2021* 7 1 2 3 0.5-0 2022* 12 15 24 39 9.0-36 2023 12 7 14 21 1.5-18 TOT 33 23 42 65 11-54		k), last Miami, 11/11/2023 orth Alabama, 11/18/2023 4x), last vs. LSU, 9/4/2022 oston College, 11/20/2021 ast at Florida, 11/25/2023 FR INT SACKS 0 0 0.0-0 0 0 0.0-0 0 0 0.0-0 0 0 1.0-15 0 0 3.0-38					
Tackles for Loss Sacks Pass Breakups Interceptions. Fumbles Forced 19 GILBER EDIVIOUS Fort Pierce, Fla. West YR. 6 UA A TOT TFLYOS 2020* 2 0 2 2 0.0-0 2021* 7 1 2 3 0.5-0 2022* 12 15 24 39 9.0-36 2023 12 7 14 21 1.5-18		k), last Miami, 11/11/2023 orth Alabama, 11/18/2023 4th, last vs. LSU, 9/4/2022 ston College, 11/20/2021 ast at Florida, 11/25/2023 FR INT SACKS 0 0 0.0-0 0 0 0.0-0 0 0 0.0-0 0 0 0.0-0 0 0 0.0-0 0 0 3.0-38 at Kentucky, 10/8/2022* 2.5, Charlotte, 9/24/2022*					





44 JOSHUA FARMER 63 • 311 • r-Sophomore • Port St. Joe, Fla. • Gadsden County	12 CONRAD HUSSEY 6-0 · 190 · Freshman · Sunrise, Fla. · St. Thomas Aquinas	O FABIEN LOVETT 6-4 · 318 · r·Senior · Vicksburg, Miss. · Olive Branch/Mississippi State
YR. G UA A TOT TFL-YDS PBU FF FR INT SACKS 2021 4 0 1 1 0.0-0 0 0 0 0 0.0-0 2022 13 10 5 15 6.0-23 0 0 0 0 2.0-10 2023 12 10 2 1 0 0 5.0-27 TOT 29 20 27 47 12.5-53 2 1 0 0 7.0-37 Tackles	VR. G UA A TOT TFLYDS PBU FF FR INT SACKS 2023 12 8 7 15 0.0-0 2 2 1 1-2 0.0-0 TOT 12 8 7 15 0.0-0 2 2 1 1-2 0.0-0 Tackles .3 (3x), last Duke, 10/21/2023 3 3(3x), last Duke, 10/21/2023 1/2/2023 Forced Fumbles .1(2x), last at Pittsburgh, 11/4/2023 1.1(2x), last Duke, 10/21/2023 1.1(2x), last Duke, 10/21/2023 Fumbles Recovered .1, Virginia Tech, 10/7/2023 1.1(2x), last Virginia Tech, 10/7/2023 Pass Breakups .1 (2x), last Virginia Tech, 10/7/2023 Interceptions .1, at Pittsburgh, 11/4/2023	2018* 2 0 0 0 0.0-0 0 0 0 0.0-0
Pass Breakups	14 DARRELL JACKSON JR. 6-5-334-Junior-Havana, Fla Gadsden County (Maryland/Miami) VR. G UA A TOT TEL-YOS PBU FF FR INT SACKS	Sacks
YR. G UA A TOT TFLYDS PBU FF FR INT SACKS 2018* 2 0 0 0 0.0-0 2 2.5-13 0 0 0 0 0 2 2.5-13 2 1 0 6 0 4.0-24 1 0 6 0 0 0 0 0 0 0 0 0 0 0 0 <td> Coll 13 15 7 22 0.0-0 0 0 0 0 0 0 0 0 0</td> <td>10 DJ LUNDY LB</td>	Coll 13 15 7 22 0.0-0 0 0 0 0 0 0 0 0 0	10 DJ LUNDY LB
2023 12 12 22 34 4.5-22 0 0 0 0 3.0-20 TOT 57 88 95 182 32.0-138 3 3 2 0 16.5-103 Tackles 7 (2x), last Toledo, 11/25/2022* Tackles for Loss 2.5, Toledo, 11/25/2022*	Sacks 1.0 (3x), last Duke, 10/22/2022** Pass Breakups 1, at Clemson, 11/19/2022** "at Maryland **at Miami 7 JARRIAN JONES DE	2020 7 8 4 12 0.5-3 0 0 0 0 0 0.5-3 2021 12 32 36 68 5.0-12 2 0 1 0 1.0-5 2022 13 24 24 48 5.0-14 2 1 0 0 1.5-8 2023 12 15 37 52 5.0-25 4 0 0 1-0 2.0-20
Sacks .2.5, Toledo, 11/25/2022* Fumbles Forced .1 (2x), last Toledo, 11/25/2022* Fumbles Recovered .1 (2x), last at Ball State, 9/10/2022* Pass Breakups .1 (3x), last Toledo, 11/25/2022* Blocked Kicks .1, Toledo, 11/11/2020* *at Western Michigan	Color Colo	RUSHING YR. G RUSH YDS AVG TD LG 2020 7 0 0 0.0 0 0 2021 12 0 0 0.0 0 0 2022 13 3 2 1.0 2 1
36 OMAR GRAHAM JR 61 · 225 · r-Freshman · Ft. Lauderdale, Fla. · Stranahan	2022 12 13 6 19 0.0-0 4 0 0 1-0 0.0-0	TOT 444 4 3 0.8 3 1 RECEIVING
YR. G UA A TOT TFL-YDS PBU FF FR INT SACKS 2022 3 4 4 8 0.0-0 0 0 0 0 0.0-0 2023 12 9 11 20 1.0-1 0 0 0 0 0.0-0 TOT 15 13 15 28 1.0-1 0 0 0 0 0.0-0 Tackles	Tackles .6 (2x), last at Wake Forest, 9/18/202 Tackles for Loss .3.0,North Alabama, 11/18/2023 Sacks .1.0, North Alabama, 11/18/2023 Interceptions .1 (5x), last North Alabama, 11/18/2023 Interceptions for Touchdown .1, Southern Miss, 9/9/2023 Fumbles Recovered .1, (2x) last North Alabama, 11/18/2023 Fumbles Forced .1, North Alabama, 11/18/2023	VR. G REC VDS AVG TD LG 2020 7 0 0 0.0 0 0 2021 12 0 0 0.0 0 0 2022 13 1 2 2.0 1 2 2023 12 - - - - - - TOT 444 1 2 2.0 1 2 Tackles
8 RENARDO GREEN 60 · 186 · r·Senior · Orlando, Fla. · Wekiva	Pass Breakups	Tackles for Loss .1.5 (2x), last vs. LSU, 9/3/2023 Sacks .1.5, Louisiana, 11/19/2022 Forced Fumbles .1, at Louisville, 9/16/2022 Interceptions .1, at Boston College, 9/16/2023 Rush Attemps .1 (4x) last at Boston College, 9/17/2023
VR. 6 UA A TOT TFLYDS PBU FF FR INT SACKS 2019 13 5 1 6 1.0-2 2 0 0 0 0.0-0 2020 5 18 9 27 0.5-2 1 1 0 0 0.0-0 2021 9 4 10 14 0.0-0 1 0 0 0 0.0-0 2022 13 42 16 58 3.0-7 5 0 0 0 0.0-0 2023 12 32 11 43 2.5-8 10 0 0 1-0 0.5-4 TOT 52 101 47 148 7.0-19 19 1 0 1-0 0.5-4	6-1 · 196 · Freshman · Jacksonville, Fla. · Raines YR. G UA A TOT TFL-YDS PBU FF FR INT SACKS 2023 4 1 1 2 0.0-0 0 0 0 0 0.0-0 TOT 4 1 1 2 0.0-0 0 0 0 0 0.0-0 Tackles 2, Southern Miss, 9/9/2023	
Tackles 9 (3x), last Wake Forest, 10/1/2022 Tackles for Loss 1.0 (6x), last Miami, 11/11/2023 Sacks 0.5, at Boston College, 9/17/2023 Interceptions 1, vs. ISU, 9/3/2023 Fumbles Forced 1, at Miami, 9/26/2020	3 KEVIN KNOWLES II 511·187·Junior·Hollywood, Fla.·McArthur YR. G UA A TOT TFLYDS PBU FF FR INT SACKS	2023 12 6 5 11 0.0-0 0 0 0 0 0.0-0 TOT 16 7 8 15 0.0-0 0 0 0 0 0.0-0
Pass Breakups	2021 12 15 11 26 1.5-1 2 0 0 0 0.0-6 2022 13 16 8 24 0.0-0 2 0 0 1-0 0.0-6 2023 11 13 15 28 0.5-1 3 0 0 0 0.0-6 TOT 36 44 34 78 2.0-2 7 0 0 1-0 0.0-6	18 RIAKE NTCHEI GON I R
YR. G UA A TOT TFL-YDS PBU FF FR INT SACKS 2023 12 3 2 5 0.0-0 0 0 0 0 0.0-0 TOT 12 3 2 5 0.0-0 0 0 0 0 0.0-0 Tackles	Tackles 8, at Clemson, 9/23/2023 Tackles for Loss 1.0, UMass, 10/23/202 Pass Breakups 1 (6x), last Miami, 11/11/2023 Interceptions 1, at Louisville, 9/16/2023	Tackles
		Pass Breakups





11 PATRICK **Payton** 6-5 • 239 • r-Sophomore • Miami, Fla. • Miami Northwestern SACKS A TOT TFL-YDS PBU FF INT 0 0 0 0.0-0 0 0.0-0 2022 13 22 9 31 2023 12 22 13 35 6.0-49 5.0-48 11.5-35 5.0-19 TOT 26 44 22 66 17.5-84 12 10.0-67 Tackles....7, North Alabama, 11/18/2023

99 MALCOLM RAY	DL
0.0.000 1 1 881 10 1 Ft 881 10 1011	

6-2 • 292 • r-Junior • Miami Gardens, Fla. • Miami Carol City	6-2 • 292 • r-Junior •	Miami Gardens, Fla	. • Miami Carol City
---	------------------------	--------------------	----------------------

YR.	G	UA	Α	TOT	TFL-YDS	PBU	FF	FR	INT	SACKS
5050	6	5	0	2	0.0-0	0	0	0	0	0.0-0
2021	10	12	12	24	5.5-22	0	0	0	0	1.5-13
5055	13	8	7	15	2.5-12	0	0	1	0	2.0-12
2023	12	5	13	18	1.5-5	1	0	0	0	0.0-0
TOT	41	27	32	59	9.5-39	1	0	1	0	3.5-25

Tackles	
Tackles for Loss	2.0, at Boston College, 11/20/2021
Sacks	
Fumbles Recovered	1, at Miami, 11/5/2022
Pass Breakups	1, Virginia Tech, 10/7/2023

20 AZAREYE'H THOMAS

6-2 • 194 • Sophomore • Niceville, Fla. • Niceville

YR.	G	UA	Α	TOT	TFL-YDS	PBU	FF	FR	INT	SACKS
5055	11	8	6	14	2.0-2	1	0	0	1-0	0.0-0
5053	12	14	6	50	3.5-11	8	0	1	0	0.5-7
TOT	23	55	12	34	5.5-13	9	0	1	1-0	0.5-7

Tackles	
Tackles for Loss	2.0, Boston College, 9/24/2022
Interceptions	
Sacks	
Pass Breakups	2, vs. LSU, 9/3/2023
Fumbles Recovered	1, vs. LSU, 9/3/2023

54 BYRON **TURNER JR.** DL

UTL	יו דד	ιυμποπ	1016	I UI L UL	iipiiui, La.	Jt. nugt	JULIUG			
YR.	G	UA	A	TOT	TFL-YDS	PBU	FF	FR	QBH	SACKS
5055	8	0	3	3	0.0-0	0	0	0	0	0.0-0
5053	11	9	12	21	2.0-8	0	0	0	0	1.0-6
TOT	19	9	15	24	2.0-8	0	0	0	0	1.0-6

Tackles	
	1.0 (2x), last at Wake Forest, 10/28/2023
Sacks	1.0, at Wake Forest, 10/28/2023

DB 21 GREEDY **VANCE JR.**

5-11 • 170 • r-Junior • Kenner, La. • Edna Karr/Louisville

YR.	G	UA	Α	TOT	TFL-YDS	PBU	FF	FR	INT	SACKS
5050*	5	1	0	1	0.0-0	0	0	0	0	0.0-0
5051*	12	33	3	36	1.0-2	7	0	1	0	0.0-0
5055	13	12	4	16	0.0-0	5	0	0	3-10	0.0-0
5053	12	10	5	15	0.0-0	3	0	0	1-13	0.0-0
TOT	42	56	12	68	1.0-2	12	0	1	4-23	0.0-0

Tackles	8, at Duke, 11/18/2021*
	1.0, Kentucky, 11/27/2021*
Fumbles Recovered	1, Syracuse, 11/13/2021*
	2 (2x), last at NC State 10/30/2021*
Interceptions	1 (4x), last Syracuse, 10/14/2023
*at Louisville	•

5 Jared **Verse**

6-4 • 260 • r-Junior • Dayton, Ohio • Central Columbia (Pa.)/Albany

YR. 2020*	G 4	UA 15	A 7	TOT 22	TFL-YDS 10.0-36	PBU 0	FF 1	FR 0	BLK 1	SACKS 4.0-16
5051*	11	31	21	52	11.5-74	1	1	0	0	9.5-70
5055	12	55	26	48	17.0-91	0	0	1	1	9.0-72
5053	12	18	17	35	9.5-49	3	1	1-11	1	7.0-42
TOT	39	86	71	157	48.0-250	4	3	2-11	3	29.5-200

Tackles	10, Stony Brook 3/27/2021*^
Tackles for Loss	4.0, Rhode Island 3/20/2021*^
Sacks	2.5, at Florida, 11/25/2023
Fumbles Forced	1 (3x), last at Florida, 11/25/2023
Fumbles Recovered	1(2x), last Syracuse, 10/14/2023
Pass Breakups	1 (3x), last Miami, 11/11/2023
	1 (3x), last North Alabama, 11/18/2023
*at Albany	

43 MAC **CHIUMENTO**

6-4 • 219 • r-Freshman • Daytona Beach, Fla. • Seabreeze

KICKOF Yr.	F G	КО	YDS	AVG	TB	OB
5055	3	6	378	63.0	4	0
5053	5	4	252	63.0	1	0
TOT	5	10	630	63.0	5	0

K/P

6-1 · 198 · r-Junior · Coolidge, Ga. · Colquitt County

YR.	G	FGM	FGA	FG%	LONG	PAT	XP%
5050	5	4	7	57.1	42	12-13	92.3
2021	12	10	13	77.0	53	37-40	92.5
5055	13	12	50	60.0	47	57-58	98.2
5053	12	15	16	93.7	48	57-57	100.0
TOT	42	41	56	73.2	53	163-168	97.0

KICKOF	F					
YR.	G	KO	YDS	AVG	TB	OB
5050	5	0	0	-	0	0
2021	12	0	0	-	0	0
5055	13	76	4,892	64.4	50	3
5053	12	79	5,056	64.0	50	1
TOT	42	155	9,948	64.1	100	4

Points Scored	11 (5x), last Syracuse, 10/14/2023
PATs	
Field Goals Made	3, Miami, 11/13/2021
Field Goals Attempted	4, Miami, 11/13/2021
Longest Field Goal	

5-11 • 188 • r-Senior • Tallahassee, Fla. • Chiles/ETSU

YR.	G	FGM	FGA	FG%	LONG	PAT	XP%
2019*	12	14	18	77.8	48	27-27	100.0
5050*	6	7	10	70.0	54	15-15	100.0
2021*	13	18	23	78.3	51	51-51	100.0
5055*	11	17	23	73.9	49	38-38	100.0
5053	1	0	0	0.0	0	1-1	100.0
TOT	42	56	74	75.7	54	132-132	100.0

:	KICKOF	F					
:	YR.	G	KO	YDS	AVG	TB	OB
	2019*	12	5	126	63.0	1	0
:	5050*	6	27	1,573	58.3	10	5
	2021*	13	80	4,665	58.3	16	0
:	5055*	11	65	3,945	60.7	23	4
:	5053	1	-	-	-	-	-
:	TOT	42	174	10.309	59.2	50	ĥ

FUIILS 300180	14, dt vivi1, 10/0/cucc
PATs	8, at Western Carolina, 11/13/2021*
Field Goals Made	4, at Mercer, 10/15/2022*
Field Goals Attempted	5, at Mercer, 10/15/2022*
Longest Field Goal	54, Western Carolina, 3/7/2021*
*at FTSII	

1/I a+ V/MT 10/0/2022*

29 ALEX MASTROMANNO 61 · 235 · r-Junior · Melbourne, Australia · Brighton Grammar

YR.	G	PUNTS	YDS	AVG	LONG	120	50+
5050	8	35	1,523	43.5	54	7	4
2021	12	61	2,606	42.7	65	18	8
5055	13	34	1,422	41.8	53	14	5
2023	12	51	2,347	46.0	59	22	17
TOT	45	191	7 2 2 2	113 B	65	R1	3/1

Punt Attempts	9, NC State, 11/6/2021
Punt Yards	
Longest Punt	65, Jacksonville State, 9/11/2021
Inside 20	5, Miami, 11/11/2023
Punts of 50+	4 (2x), last Miami, 11/11/2023





RUSHING	
400+ RUSHING YARDS FSU: 406 vs. Duquesne	5055
Opp: 401, Georgia Tech	2009
300+ RUSHING YARDS FSU: 306 vs. Southern Miss	2023
Opp: 353, Notre Dame	5050
200+ RUSHING YARDS FSU: 248 vs. North Alabama	2023
Opp: 209, Virginia Tech	5053
100 OR FEWER RUSHING YARDS	2020
FSU: 90 at Florida Opp: 89, Pitt	5053 5053
50 OR FEWER RUSHING YARDS	
FSU: 22 at Clemson Opp: 43, Miami	2023
NEGATIVE RUSHING YARDS	
FSU: -21 vs. Clemson Opp: -27, Colorado	2018 2007
70+ RUSH ATTEMPTS FSU: 72 vs. Western Carolina	1005
Opp: 71, LSU	1985 1982
60+ RUSH ATTEMPTS	2010
FSU: 63 at USF Opp: 60, Oklahoma (Cheez-It)	5055
50+ RUSH ATTEMPTS	2022
FSU: 54 vs. Duquesne Opp: 60, Oklahoma (Cheez-It)	5055 5055
7+ RUSH TOUCHDOWNS FSU: 7 vs. Murray State	2012
Opp: 7, Louisville	2016
6+ RUSH TOUCHDOWNS FSU: 6 vs. Duquesne	2022
Opp: 7, Louisville	2016
5+ RUSH TOUCHDOWNS	0000
FSU: 5 vs. North Alabama Opp: 7, Louisville	2023 2016
4+ RUSH TOUCHDOWNS	0000
FSU: 5 vs. North Alabama Opp: 4, Pitt	2020 2023
30+ CARRIES FSU: 30, Cam Akers at Wake Forest	2019
Opp: 40, AJ Dillon, Boston College	2019
200+ RUSHING YARDS FSU: 200, Trey Benson vs. Virginia Tech	2023
Opp: 202, Dexter Williams, Notre Dame	2018
QB RUSHED FOR 100+ YARDS FSU: 108, Jordan Travis at NC State	2022
Opp: 127, Malik Cunningham, Louisville	5055
4+ RUSHING TOUCHDOWNS FSU: 4, Cam Akers vs. Syracuse	2019
Opp: 4, Lamar Jackson, Louisville	2016
3+ RUSHING TOUCHDOWNS FSU: 3, Trey Benson at Florida	2023
Opp: 3, Garrett Shrader, Syracuse	2021
2+ PLAYERS WITH 100+ RUSH YARDS FSU: Treshaun Ward (127), Trey Benson (105), Lawra	nce
Toafili (101) vs. Duquesne Opp: Jovantae Barnes (108), Gavin Sawchuk (100),	5055
Oklahoma (Cheez-It)	5055

5+ PLAYERS SCORED RUSHING TOUCHDOWN	
FSU: Trey Benson, CJ Campbell, Brock Glenn, Cazi Holmes, Lawrance Toafili vs. North Alabama	2023
Opp: Bo Jackson (2), Brent Fullwood, Demetrius Thi Reggie Ware, Freddy Weygand, Auburn	reatt, 1985
PASSING	
500+ PASSING YARDS	0000
FSU: 521 vs. Clemson Opp: 532, Arizona State	2000 1984
400+ PASSING YARDS FSU: 418 vs. Oklahoma (Cheez-It)	2022
Opp: 407, Boise State	2019
300+ PASSING YARDS FSU: 363 at Wake Forest	2023
Opp: 305, Boston College	5053
75 OR FEWER PASSING YARDS	2011
FSU: 65 at Florida Opp: 65, Syracuse	5055
50+ PASS ATTEMPTS	2010
FSU: 52 vs. Ole Miss Opp: 52, NC State	2016 2019
30+ COMPLETIONS	2010
FSU: 30 vs. ULM Opp: 33, Miami	2020 2019
10 OR FEWER COMPLETIONS FSU: 8 vs. North Carolina	5050
Opp: 9, Florida	2023
6+ PASS TOUCHDOWNS FSU: 6 vs. Charleston Southern	2011
Opp: Never	COII
5+ PASS TOUCHDOWNS FSU: 5 vs. Boston College	2016
Opp: 5, Clemson	2018
4+ PASS TOUCHDOWNS FSU: 4 vs. Southern Miss	2023
Opp: 4, Miami	2021
6+ PASSES HAD INTERCEPTED	1000
FSU: 6 at NC State Opp: 6, Wake Forest	1998 2013
5+ PASSES HAD INTERCEPTED	2000
FSU: 5 vs. Wake Forest Opp: 6, Wake Forest	2013 2008
COMPLETED PASSES TO 10+ PLAYERS	2020
FSU: 10 vs. Syracuse Opp: 10, Boston College	2023
400+ PASSING YARDS	ากาา
FSU: 418, Jordan Travis vs. Oklahoma (Cheez-It) Opp: 407, Hank Bachmeier, Boise State	2019 2022
300+ PASSING YARDS	2020
FSU: 360, Jordan Travis at Pitt Opp: 305, Thomas Castellanos, Boston College	5053 5053
30+ COMPLETIONS FSU: 30, James Blackman vs. ULM	2010
Opp: 30, Kyle Trask, Florida	2019 2019
4+ TOUCHDOWN PASSES	2000
FSU: 4, Jordan Travis vs. LSU Opp: 4, Tyler Van Dyke, Miami	2023 2021
4+ INTERCEPTIONS THROWN	2010
FSU: 4, James Blackman vs. Arizona State (Sun) Opp: 4, Devlin Hodges, Samford	2019 2018

RECEIVING	
10+ RECEPTIONS FSU: 10, D.J. Matthews at NC State	2018
Opp: 11, Thayer Thomas, NC State	2020
200+ RECEIVING YARDS FSU: 202, Johnny Wilson vs. Oklahoma (Cheez-It)	2022
Opp: 215, Kelvin McKnight, Samford	5050
3+ RECEIVING TOUCHDOWNS	0000
FSU: 3, Keon Coleman vs. LSU Opp: 3, James Quick, Louisville	2023 2015
2+ PLAYERS WITH 100+ RECEIVING YARDS	
FSU: Keon Coleman (122) & Johnny Wilson (104) vs. LSU	5053
Opp: Kelvin McKnight (215), Andrew Harris (122),	
Samford	2018
TOTAL OFFENSE	
700+ TOTAL OFFENSE FSU: 771 vs. Clemson	2000
Opp: Never	2000
600+ TOTAL OFFENSE	
FSU: 642 vs. Georgia Tech Opp: 621, Boise State	2019 2019
500+ TOTAL OFFENSE	
FSU: 521 vs. North Alabama Opp: 569, Louisville	2023
	EUEU
RAN 85+ PLAYS FSU: 89 at Wake Forest	2019
Opp: 85, Wake Forest	5055
500+ YARDS OF TOTAL OFFENSE FSU: 509, Chris Weinke vs. Clemson	2000
Opp: 532, Jeff Van Raaphorst, Arizona State	1984
400+ YARDS OF TOTAL OFFENSE	
FSU: 468, Jordan Travis vs. Oklahoma (Cheez-It) Opp: 400, Thomas Castellanos, Boston College	2023
SCORING	
60+ POINTS FSU: 66 vs. Southern Miss	2023
Opp: 63, Louisville	2016
50+ POINTS FSU: 58 vs. North Alabama	2023
Opp: 52, Miami	5050
<u>o points</u>	
FSU: vs. Wake Forest Opp: Boston College	2006 2015
WON BY 45+ POINTS	
FSU: 45 vs. North Alabama (58-13) Opp: 49, Clemson (59-10)	2023 2018
	C010
SCORED ON FIRST DRIVE OF GAME FSU: TD at Wake Forest	5053
Opp: TD, Duke	5053
SCORED ON FIRST OFFENSIVE PLAY OF GAME FSU: TD vs. North Carolina	2020
Opp: TD, Samford	2018
RECORDED A SAFETY	
FSU: at Boston College Opp: Florida	2023
••	





TU	RN	IOV	ERS
----	----	-----	------------

TURNOVERS LOST 6+ TURNOVERS	
FSU: 6 at Wake Forest (3 INT, 3 FUM) Opp: 7, Wake Forest (6 INT, 1 FUM)	2021 2013
LOST 5+ TURNOVERS FSU: 6 at Wake Forest (3 INT, 3 FUM) Opp: 5, Samford (4 INT, 1 FUM)	2021 2018
LOST 4+ FUMBLES FSU: 4 vs. Oregon (2015 Rose Bowl) Opo: 4. USC	2014 1998
THREW 4+ INTERCEPTIONS	1000
FSU: 4 vs. Arizona State (Sun Bowl) Opp: 4, Samford	2019 2018
LOST GAME W/O A TURNOVER FSU: at Florida	2019
Opp: Wake Forest	5053
2+ TURNOVERS RETURNED FOR TD FSU: at Florida (1 INT. 1 FUM)	2017
Opp: Wake Forest (1 INT, 1 FUM)	2004
TAKEAWAY ON FIRST DRIVE OF GAME	2022
FSU: INT vs. Boston College Opp: FUM, Pitt	2023
2+ INTERCEPTIONS	
FSU: 2, Asante Samuel Jr vs. Georgia Tech Opp: 2, Kyle Hamilton, Notre Dame	5051 5050
2+ FUMBLES FORCED FSU: 2, Hamsah Nasirildeen vs. Boise State Opp: 2, Gerrill Johnson, UMass	2019 2021
2+ FUMBLES RECOVERED	
FSU: 2, DeMarcus Walker vs. Florida Opp: 2, Will Harris, Boston College	2016 2017
INTERCEPTION FOR TOUCHDOWN FSU: 30 yards, Jarrian Jones vs. Southern Miss	2023
Opp: 13 yards, Chander Rivers, Duke	5053
FUMBLE RETURN FOR TOUCHDOWN FSU: 56 yards, Kalen DeLoach at Clemson Opp: 8 yards, Khari Johnson, Boston College	5053 5053
DEFENSE RECORDED 7+ SACKS	
FSU: 7 vs. Syracuse Opp: 7, Pitt	2019
RECORDED 10+ TACKLES FOR LOSS	LULU
FSU: 11 at Florida Opp: 11. Pitt	5053
BROKE UP 10+ PASSES	LULU
FSU: 12 vs. Miami Opp: 12, Louisville	2017 2020
4.0+ SACKS FSU: 4.0, Joshua Kaindoh vs. Delaware State	2017
Opp: 4.0, Brenton Cox Jr, Florida	2021
4.0+ TACKLES FOR LOSS FSU: 5.0. Jermaine Johnson II vs. Miami	2021
Opp: 4.0, Brenton Cox Jr, Florida	5051
15+ TACKLES FSU: 18, Jammie Robinson at Florida	2021
Opp: 15, Alonzo Saxton, Duke	2017

SPECIAL TEAMS RETURNED BLOCKED PUNT FOR TD	
FSU: vs. UCLA (Emerald Bowl) Opp: Virginia Tech	2006
BLOCKED PUNT FOR SAFETY	2010
FSU: vs. Colorado	2008
Opp: Clemson	2004
PUNTED 10+ TIMES FSU: 12 vs. Clemson	2018
Opp: 10, Syracuse	2016
DID NOT PUNT	
FSU: vs. Georgia Tech	5055
Opp: Georgia Tech	2010
RECOVERED AN ONSIDE KICK	
FSU: vs. Southern Miss	2023
Opp: Boston College	2023
MADE 4+ FIELD GOALS	2017
FSU: 4 at Wake Forest Opp: 4, NC State	5055
	LOLL
4+ FIELD GOALS MADE FSU: 4, Ricky Aguayo at Wake Forest	2017
Opp: 4, Christopher Dunn, NC State	5055
MADE FIELD GOAL OF 60+ YARDS	
FSU: 60 yards, Gary Cismesia at Florida	2007
Opp: 61 yards, Wayne Latimer, Virginia Tech	1975
PUNT OF 70+ YARDS	
FSU: 76, Sean Liss at Miami	1996
Opp: 73, Mark Vassett, Louisville	2021
KICKOFF RETURN TOUCHDOWN	
FSU: 99 yards, Deuce Spann vs. Duke	2023
Opp: 99 yards, Bhayshul Tuten, Virginia Tech	2023
PUNT RETURN TOUCHDOWN	0010
FSU: 74 yards, D.J. Matthews at Miami Opp: 69 yards, Jaire Alexander, Louisville	2018 2016
	LUIU
BLOCKED A PUNT FSU: Marvin Wilson vs. North Carolina	2020
Opp: Rasheem Biles, Pitt	2023
BLOCKED A FIELD GOAL	
FSU: Liam McCormick vs. North Alabama	2023
Opp: Chase Lucas, Arizona State (Sun Bowl)	2019
BLOCKED FIELD GOAL RETURN TOUCHDOWN	
FSU: 50 yards, Quindarrius Jones vs. N. Alabama	2023
Opp: 78 yards, Lance Austin, Georgia Tech	2015
BLOCKED PAT	
FSU: Jared Verse vs. North Alabama	2023
Opp: Myles Murphy, Clemson	2021
SCORED 2-POINT CONVERSION	0000
FSU: Brian Courtney run vs. Virginia Tech Opp: Brayden Willis rec., Oklahoma (Cheez-It)	2023
opp. 51 ayaon wiino 166., Onianoilla (611662 11)	LULL

MISCELL ANEOLIS

30+ FIRST DOWNS	
FSU: 32 vs. Duquesne	2022
Opp: 33, Miami	5050
10 OR FEWER FIRST DOWNS	
FSU: 10 at Clemson	2019
Opp: 9, Syracuse	5055
15+ PENALTIES	
FSU: 16 at NC State	2018
Opp: 18, Boston College	5053
100+ PENALTY YARDS	
FSU: 115 at Wake Forest	2023
Opp: 131, Boston College	5053
ZERO PENALTIES	
FSU: vs. Virginia Tech (ACC Championship)	2010
Opp: The Citadel	2014
40+ MINUTES OF POSSESSION	
FSU : 40:19 at USF	2016
Opp: 40:40, Alabama State	2019
SCORING DRIVE OF 99 YARDS	
FSU: 6 plays vs. Boston College	2012
Opp: 11 plays, LSU	5055
TDS ON OFFENSE, DEFENSE & SPECIAL TEAMS	
FSU: vs. Delaware State	2017
Opp: Miami	2001

60-69 YARD RUN	
FSU: 62, Trey Benson vs. Virginia Tech	2023
Opp: 64, J.J. Evans, North Alabama	2023
<u>70-79 YARD RUN</u>	
FSU: 70, CJ Campbell Jr. vs. North Alabama	2023
Opp: 70, Javian Hawkins, Louisville	5050
80-89 YARD RUN	
FSU: 85, Trey Benson vs. Virginia Tech	2023
Opp: 83, Josh Adams, Wake Forest	2007
90-99 YARD RUN	
FSU: 94, Dalvin Cook at Wake Forest	2015
Opp: 94, Roger Craig, Nebraska	1981
60-69 YARD PASS	
FSU: 62, J. Travis to J. Douglas vs. Miami	2023
Opp: 62, D. Leary to C. Riley, NC State	2021
70-79 YARD PASS	
FSU: 78, J. Travis to J. Wilson vs. Ga. Tech	5055
Opp: 75, J. Daniels to B. Thomas, LSU	5053
80-89 YARD PASS	
FSU: 80, J. Travis to T. Benson at Wake Forest	2023
Opp: 85, E. Williams to J. George, Miami	2023

90-99 YARD PASS

FSU: 91, J. Blackman to T. Terry vs. Ariz. State

Opp: 91, J. Blake to L. Fisher, East Carolina

2019

1990

LONG OFFENSIVE PLAYS





SINGLE GAME PASSING YARDS

		Opponent	Year	Yards
1.	Chris Weinke	Duke	2000	536
2.	Chris Weinke	Clemson	5000	521
3.	Bill Cappleman	Memphis State	1969	508
4.	Chris Weinke	Miami	5000	496
5.	Peter Tom Willis	Memphis State	1989	482
6.	Thad Busby	NC State	1997	463
7.	Danny Kanell	Virginia	1995	454
2. 3. 4. 5. 6. 7. 8.	Charlie Ward	Florida	1993	446
9.	Jameis Winston	Clemson	2013	444
10.	Chris Weinke	Georgia Tech	2000	443
11.	EJ Manuel	Boston College	2012	439
12.	Bill Cappleman	South Carolina	1968	437
13.	Danny Kanell	Maryland	1994	427
<u>14.</u> 15.	Peter Tom Willis	Nebraska ('90 Fiesta)	1989	422
15.	James Blackman	NC State	2018	421
	Danny Kanell	Florida	1994	421
17.	Deondre Francois	Ole Miss	2016	419
18.	Jordan Travis	Oklahoma (Cheez-It)	2022	418
19.	Gary Huff	Houston	1972	409
20.	Jameis Winston	Louisville	2014	401

SEASON PASSING YARDS

		Year	Yards
<u>l.</u>	Chris Weinke	2000	4167
1. 2. 3. 4. 5. 6. 7. 8.	Jameis Winston	2013	4057
3.	Jameis Winston	2014	3907
4.	EJ Manuel	2012	3392
5.	Deondre Francois	2016	3350
6.	Thad Busby	1997	3317
7.	Jordan Travis	2022	3214
8.	Drew Weatherford	2005	3208
	Peter Tom Willis	1989	3124
<u>10.</u>	Chris Rix	2003	3107
11.	Chris Weinke	1999	3103
12.	Charlie Ward	1993	3032
<u>13.</u>	Danny Kanell	1995	2957
14.	Gary Huff	1972	2893
15.	Danny Kanell	1994	2781
<u> 16.</u>		2023	2756
17.	Gary Huff	1971	2736
18.		2001	2734
<u> 19.</u>	Deondre Francois	2018	2731
<u>20.</u>	Christian Ponder	2009	2717

CAREER PASSING YARDS

		Years	Yards
1. Chris V	Veinke	1997-2000	9839
2. Chris V 2. Jordan 3. Chris R 4. Jameis 5. EJ Man 6. Drew V 7. Christi 8. Gary Hu 9. Danny	Travis	2019-PR	8644
3. Chris R	lix	2001-04	8390
4. Jameis	Winston	2013-14	7964
5. EJ Man	uel	2009-12	7736
6. Drew V	leatherford	2005-08	7567
7. Christi	an Ponder	2007-10	6872
8. Gary Hi	uff	1970-72	6378
9. Danny	Kanell	1992-95	6372
	re Francois	2016-18	6291
11. Thad B	usby	1994-97	5916
12. Charlie	Ward	1989-93	5747
13. James	Blackman	2017-20	5445
14. Bill Cap	opleman	1967-69	4904
15. Casey	Neldon	1988-91	4628
16. Peter T	om Willis	1986-89	4291
17. Jimmy		1976-79	4144
18. Chip Fe	rguson	1985-88	3846
19. Wally V	Voodham	1975, 77-79	3550
20. Kelly Lo	owrey	1980-83	3469

SINGLE GAME COMPLETIONS

		Opponent	Year	Comp.
1.	Danny Kanell	Georgia Tech	1995	41
2.	Danny Kanell	Florida	1994	40
1. 2. 3. 4.	Charlie Ward	Florida	1993	38
4.	Chris Weinke	Duke	5000	37
	Kim Hammond	Penn State (Gator)	1967	37
6.	Drew Weatherford	Duke	2007	35
	Drew Weatherford	Virginia	2005	35
8.	Deondre Francois	Ole Miss	2016	33
	Christian Ponder	North Carolina	2009	33
10.	Drew Weatherford	Boston College	2006	32
	Chris Weinke	BŸU	5000	32
	Danny Kanell	Virginia	1995	32
13.	Deondre Francois	Samford	2018	31
	Charlie Ward	Notre Dame	1993	31
	Bill Cappleman	Memphis State	1969	31
16.	James Blackman	ULM	2019	30
	Jameis Winston	Syracuse	2014	30
	Drew Weatherford	Troy	2006	30
	Chris Rix	Colorado	5003	30
	Thad Rushy	Georgia Tech	1997	30

SEASON COMPLETIONS

1. Jameis Winston 2014 467 305 2. Drew Weatherford 2005 469 276 3. Chris Weinke 2000 431 266 4. Charlie Ward 1993 380 264 5. EJ Manuel 2012 387 263 6. Danny Kanell 1995 402 257 Jameis Winston 2013 384 257 8. Deondre Francois 2016 400 235 Thad Busby 1997 390 235 10. Chris Weinke 1999 377 232 11. Deondre Francois 2018 396 227 Christian Ponder 2009 330 227 Danny Kanell 1994 380 227 14. Jordan Travis 2022 353 226 15. Chris Rix 2003 382 216 16. Peter Tom Willis 1989 346 211			Year	Att.	Сотр.
6. Danny Kanell 1995 402 257 Jameis Winston 2013 384 257 8. Deondre Francois 2016 400 235 Thad Busby 1997 390 235 10. Chris Weinke 1999 377 232 11. Deondre Francois 2018 396 227 Christian Ponder 2009 330 227 Danny Kanell 1994 380 227 14. Jordan Travis 2022 353 226 15. Chris Rix 2003 382 216	1.	Jameis Winston	2014	467	
6. Danny Kanell 1995 402 257 Jameis Winston 2013 384 257 8. Deondre Francois 2016 400 235 Thad Busby 1997 390 235 10. Chris Weinke 1999 377 232 11. Deondre Francois 2018 396 227 Christian Ponder 2009 330 227 Danny Kanell 1994 380 227 14. Jordan Travis 2022 353 226 15. Chris Rix 2003 382 216	2.	Drew Weatherford	2005	469	276
6. Danny Kanell 1995 402 257 Jameis Winston 2013 384 257 8. Deondre Francois 2016 400 235 Thad Busby 1997 390 235 10. Chris Weinke 1999 377 232 11. Deondre Francois 2018 396 227 Christian Ponder 2009 330 227 Danny Kanell 1994 380 227 14. Jordan Travis 2022 353 226 15. Chris Rix 2003 382 216	3.	Chris Weinke	5000	431	266
6. Danny Kanell 1995 402 257 Jameis Winston 2013 384 257 8. Deondre Francois 2016 400 235 Thad Busby 1997 390 235 10. Chris Weinke 1999 377 232 11. Deondre Francois 2018 396 227 Christian Ponder 2009 330 227 Danny Kanell 1994 380 227 14. Jordan Travis 2022 353 226 15. Chris Rix 2003 382 216	4.	Charlie Ward	1993	380	264
Jameis Winston 2013 384 257 8. Deondre Francois 2016 400 235 Thad Busby 1997 390 235 10. Chris Weinke 1999 377 232 11. Deondre Francois 2018 396 227 Christian Ponder 2009 330 227 Danny Kanell 1994 380 227 14. Jordan Travis 2022 353 226 15. Chris Rix 2003 382 216	5.		2012	387	263
8. Deondre Francois 2016 400 235 Thad Busby 1997 390 235 10. Chris Weinke 1999 377 232 11. Deondre Francois 2018 396 227 Christian Ponder 2009 330 227 Danny Kanell 1994 380 227 14. Jordan Travis 2022 353 226 15. Chris Rix 2003 382 216	6.	Danny Kanell	1995	402	257
Thad Busby 1997 390 235 10. Chris Weinke 1999 377 232 11. Deondre Francois 2018 396 227 Christian Ponder 2009 330 227 Danny Kanell 1994 380 227 14. Jordan Travis 2022 353 226 15. Chris Rix 2003 382 216		Jameis Winston	2013	384	257
10. Chris Weinke 1999 377 232 11. Deondre Francois 2018 396 227 Christian Ponder 2009 330 227 Danny Kanell 1994 380 227 14. Jordan Travis 2022 353 226 15. Chris Rix 2003 382 216	8.	Deondre Francois	2016	400	
11. Deondre Francois 2018 396 227 Christian Ponder 2009 330 227 Danny Kanell 1994 380 227 14. Jordan Travis 2022 353 226 15. Chris Rix 2003 382 216		Thad Busby	1997	390	235
Christian Ponder 2009 330 227 Danny Kanell 1994 380 227 14. Jordan Travis 2022 353 226 15. Chris Rix 2003 382 216	<u>10.</u>	Chris Weinke	1999	377	232
Danny Kanell 1994 380 227 14. Jordan Travis 2022 353 226 15. Chris Rix 2003 382 216	11.	Deondre Francois	2018	396	227
14. Jordan Travis 2022 353 226 15. Chris Rix 2003 382 216			2009	330	227
15. Chris Rix 2003 382 216		Danny Kanell	1994	380	227
	14.	Jordan Travis	2022	353	226
<u>16. Peter Tom Willis</u> <u>1989</u> <u>346</u> <u>211</u>	<u> 15.</u>	Chris Rix	2003	382	216
	<u>16.</u>	Peter Tom Willis	1989	346	211
<u>17. Jordan Travis</u> 2023 324 207		Jordan Travis	2023		207
<u>18. Gary Huff</u> <u>1972</u> <u>385</u> <u>206</u>	18.	Gary Huff	1972	385	206
<u>19. Charlie Ward</u> <u>1992</u> <u>365</u> <u>204</u>	<u> 19.</u>		1992	365	204
<u>20. EJ Manuel</u> <u>2011</u> <u>311</u> <u>203</u>	<u>20.</u>	EJ Manuel	2011	311	203

CAREER COMPLETIONS

		Years	Att.	Сотр.
1.	Chris Weinke	1997-2000	1107	650
2.	Drew Weatherford	2005-08	1128	644
2. 3.	Jordan Travis	2019-PR	1013	633
4.	EJ Manuel	2009-12	897	600
<u>4.</u> <u>5.</u> 6.	Christian Ponder	2007-10	965	596
6.	Chris Rix	2001-04	1042	575
7.	Jameis Winston	2013-14	851	562
8.	Danny Kanell	1992-95	851	529
9.	Deondre Francois	2016-18	829	481
10.	Charlie Ward	1989-93	759	473
11.	Gary Huff	1970-72	796	436
12.	James Blackman	2017-20	716	433
13.	Thad Busby	1994-97	715	421
14.	Bill Cappleman	1967-69	636	349
15.	Casey Weldon	1988-91	545	323
16.	Peter Tom Willis	1986-89	500	304
17.	Jimmy Jordan	1976-79	595	298
18.	Chip Ferguson	1985-88	496	281
19.	Wally Woodham	1975, 77-79	476	273
20.	Kelly Lowrey	1980-83	464	252
_	Steve Tensi	1962-64	472	252

SEASON PASSING TOUCHDOWNS

		Year	TDs
1.	Jameis Winston	2013	40
1. 2. 3. 4. 5.	Chris Weinke	2000	33
3.	Danny Kanell	1995	32
4.	Charlie Ward	1993	27
5.	Jameis Winston	2014	25
	Chris Weinke	1999	25
	Thad Busby	1997	25
	Gary Huff	1972	25
	Bill Cappleman	1968	25
10.	Jordan Travis	2022	24
	Chris Rix	2001	24
12.	EJ Manuel	2012	23
	Chris Rix	2003	23
	Gary Huff	1971	23
15.	Charlie Ward	1992	55
	Casey Weldon	1991	55
17.	Jordan Travis	2023	20
	Deondre Francois	2016	50
	Christian Ponder	2010	50
	Peter Tom Willis	1989	50

CAREER PASSING TOUCHDOWNS

		Years	TDs
1	Chris Weinke	1997-2000	79
2.	Jordan Travis	2019-PR	65
	Jameis Winston	2013-14	65
4.	Chris Rix	2001-04	63
5.	Danny Kanell	1992-95	57
<u>6.</u> 7.	Gary Huff	1970-72	52
	Charlie Ward	1989-93	49
<u>8.</u> 9.	EJ Manuel	2009-12	47
9.	Thad Busby	1994-97	46
	Christian Ponder	2007-10	45
<u>11.</u>	James Blackman	2017-20	43
<u>12.</u>		1988-91	41
13.	Jimmy Jordan	1976-79	39
	Bill Cappleman	1967-69	39
15.	Drew Weatherford	2004-07	37
<u>16.</u>	Deondre Francois	2016-18	36
17.	Chip Ferguson	1985-88	34
18.	Peter Tom Willis	1986-89	33
19.	Steve Tensi	1962-64	28
<u>20.</u>	Rick Stockstill	1977, 79-81	26

INDIVIDUAL GAME RECORDS

PASSING

	Most Touchdown Passes:	6	Peter Tom Willis vs. Memphis State, 1989
Ė		6	Chris Weinke vs. Maryland, 1999
Ė	Passing Yards:	536	Chris Weinke vs. Duke, 2000
	Completions:	41	Danny Kanell vs. Georgia Tech, 1995
	Attempts:	67	Danny Kanell vs. Virginia, 1995
-	Completion Pct.	92.6	Jameis Winston at Pitt, 2013
	RUSHING		
	Most Rushing Yards:	322	Greg Allen vs. Western Carolina, 1981
	Most Rushes:	36	Cam Akers vs. ULM, 2019
	Rushing TDs:	4	6x, last Cam Akers vs. Syracuse, 2019
	Most All-Purpose Yards:	417	Greg Allen vs. Western Carolina, 1981
	RECEIVING		
	Receptions:	16	Ron Sellers vs. South Carolina, 1968
	Receiving Yards:	260	Ron Sellers vs. Wake Forest, 1968
	Receiving TDs:	5	Ron Sellers vs. Wake Forest, 1968
	DEFENSE		
	Most Tackles:	29	Dale McCullers vs. Texas A&M, 1968
	Most Sacks:	6	Dale McCullers vs. Memphis State, 1967
	Most TFLs:	6	Dale McCullers vs. Memphis State, 1967
1	Interceptions:	4	Mario Edwards vs. Wake Forest, 1998





SINGLE GAME RUSHING YARDS

		Opponent	Year	Yards
1.	Greg Allen	Western Carolina	1981	322
2.	Dalvin Cook	USF	2016	267
1. 2. 3. 4. 5. 6. 7.	Dalvin Cook	USF	2015	266
4.	Sammie Smith	East Carolina	1987	244
5.	Dalvin Cook	Syracuse	2016	225
6.	Greg Allen	Arizona State	1984	223
7.	Dalvin Cook	Miami	2015	555
8.	Sammie Smith	Tulane	1988	515
	Victor Floyd	South Carolina	1985	212
10.	Sammie Smith	Indiana (All-American)	1986	205
11.	Greg Allen	Louisiana State	1981	505
12.	Greg Allen	Louisiana State	1983	201
	Tony Smith	Oklahoma State (Gator)	1982	201
14.	Trey Benson	Virginia Tech	2023	200
15.	Cam Akers	Syracuse	2017	199
16.	Chris Thompson	Wake Forest	5015	197
17.	Leon Washington	West Virginia ('05 Gator)	2004	<u> 195</u>
18.	Dalvin Cook	Clemson	2015	194
19.	Cam Akers	ULM	2019	193
20.	Greg Jones	Miami	5005	189
	Sammie Smith	Miami	1987	189

SEASON RUSHING YARDS

	Year	Att.	Yards
1. Dalvin Cook	2016	288	1765
2. Dalvin Cook	2015	229	1691
3. Warrick Dunn	1995	166	1242
4. Sammie Smith	1987	172	1230
5. Warrick Dunn	1996	189	1180
6 Cam Akers	2019	231	1144
2. Dalvin Cook 3. Warrick Dunn 4. Sammie Smith 5. Warrick Dunn 6 Cam Akers 7. Greg Allen	1983	200	1134
8. Larry Key 9. Warrick Dunn	1977	239	1117
	1994	152	1026
10. Cam Akers	2017	194	1024
11. Devonta Freeman	2013	173	1016
12. Mark Lyles	1979	225	1011
13. Dalvin Cook	2014	170	1008
14. Trey Benson	2022	154	990
15. Sam Platt	1980	224	983
16. Amp Lee	1991	186	977
17. Greg Allen	1984	133	971
18. Leon Washington	2004	138	951
19. Hodges Mitchell	1972	192	944
20. Greg Jones	5005	161	938

CAREER RUSHING YARDS

		Years	Att.	Yards
1.	Dalvin Cook	2014-16	687	4464
2.	Warrick Dunn	1993-96	575	3959
3. 4. 5. 6. 7. 8.	Greg Allen	1981-84	624	3769
4.	Travis Minor	1997-2000	664	3218
5.	Larry Key	1974-77	625	2953
6.	Cam Akers	2017-19	586	2874
7.	Sammie Smith	1985-88	411	2539
8.	Greg Jones	2000-03	480	2535
9.	Lorenzo Booker	2003-06	477	2389
10.	Devonta Freeman	2011-13	404	2255
	Antone Smith	2005-08	493	2255
12.	Mark Lyles	1976-79	515	2218
13.	Sean Jackson	1990-93	347	2133
14.	Amp Lee	1989-91	405	2092
<u>15.</u>	Jermaine Thomas	2008-11	379	2083
16.	Leon Washington	2001-05	369	2078
<i>17.</i>	Jordan Travis	2019-PR	409	1910
<u> 18.</u>	Trey Benson	2022-PR	292	1828
19.	Jacques Patrick	2015-18	366	1790
<u>20.</u>	Dexter Carter	1986-89	327	1788

SEASON RUSHING TOUCHDOWNS

1	Crox Allon	Year	TDs
<u>l. </u>	Greg Allen	1982	<u>20</u> 19
۲.	Dalvin Cook Dalvin Cook	2016 2015	10
11	Amp Loo	1990	19 16 15 15 14
<u>4.</u> 5.	Amp Lee Antone Smith	2008	10
J.	Allulle Jillull		10
7.	Dayne Williams	1987 2023	10
7.	Tréy Benson	2023	14
	Cam Akers	2019	14
10	Devonta Freeman	2013	14
10.	Warrick Dunn	1995	13 13 12 12
10	Greg Allen	1983	<u> 13</u>
12.	Warrick Dunn	1996	17
7/1	Pooh Bear Williams	1995	
14.	Karlos Williams	2014	11
	Karlos Williams	2013	11
	James Wilder Jr.	2012	11
	Zack Crockett	1994	11
	Amp Lee	1991	
19.	Trey Benson	2022	9
	Jermaine Thomas	2009	9
	Travis Minor	1997	9
	Rock Preston	1994	11 9 9 9 9
	William Floyd	1992	9

CAREER RUSHING TOUCHDOWNS

		Years	TDs
1.	Dalvin Cook	2014-16	46
1. 2. 3. 4. 5.	Greg Allen	1981-84	44
3.	Warrick Dunn	1993-96	37
4.	Jordan Travis	2019-PR	31
5.	Devonta Freeman	2011-13	30
	Amp Lee	1989-91	30
7. 8. 9. 10.	Travis Minor	1997-2000	28
8.	Cam Akers	2017-19	27
9.	Antone Smith	2005-08	26
10.	Dayne Williams	1986-88	24
11.		2022-PR	23
	Greg Jones	2000-03	23
<u>13.</u>	Karlos Williams	2013-14	23 22
14.		2011-13	50
	Mark Lyles	1976-79	20
<u>16.</u>	Jermaine Thomas	2008-11	19
17.		2009-12	18
18.		2015-18	17
	Rock Preston	1994-96	17
	Pooh Bear Williams	1993, 95-96	17
	Dexter Carter	1986-89	17

SINGLE GAME RECEPTIONS

		Opponent	Year	Rec.
1.	Ron Sellers	South Carolina	1968	16
2.	Ron Sellers	Wake Forest	1968	14
	Ron Sellers	Houston	1968	14
	Ron Sellers	Penn State (Gator)	1967	14
5.	Travis Rudolph	Wake Forest	2016	13
	Rashad Greene	Virginia	2014	13
	Lawrence Dawsey	Miami	1990	13
	Kent Gaydos	Houston	1969	13
	Ron Sellers	Memphis State	1968	13
	Ron Sellers	. Alabama	1967	13
	Ron Sellers	Virginia Tech	1966	13
	Fred Biletnikoff	Oklahoma ('65 Gator)	1964	13

SEASON RECEPTIONS

		Year	Rec.
1.	Rashad Greene	2014	99
2. 3. 4. 5.	Ron Sellers	1968	86
3.	Rashad Greene	2013	76
4.	Kez McCorvey	1993	74
5.	Peter Warrick	1999	71
	Andre Cooper	1995	71
7.	Ron Sellers	1967	70
7. 8. 9.	Barry Smith	1972	69
9.	Anguan Boldin	5005	65
	Lawrence Dawsey	1990	65
11.	Snoop Minnis	2000	63
12.	Preston Parker	2007	62
	Rhett Dawson	1971	62
14.	Rod Owens	2009	61
	Peter Warrick	1998	61
16.	Tamorrion Terry	2019	60
	Bert Reed	2009	60
	E.G. Green	1995	60
19.	Travis Rudolph	2015	59
	Kez McCorvey	1994	59
	-		

CAREER RECEPTIONS

		Years	Rec.
1.	Rashad Greene	2011-14	270
1. 2. 3. 4. 5. 6. 7. 8. 9. 10. 11.	Ron Sellers	1966-68	212
3.	Peter Warrick	1996-99	207
4.	Kez McCorvey	1991-94	189
5.	Bert Reed	2008-11	170
6.	E.G. Green	1994-97	166
7.	Travis Rudolph	2014-16	153
8.	Greg Carr	2005-08	148
9.	Chris Davis	2003-06	137
10.	Mike Shumann	1973-75, 77	134
<u>11.</u>	Jesus Wilson	2013-16	133
12.		2004-07	132
	Andre Cooper	1993-96	132
	Warrick Dunn	1993-96	132
15.	Lawrence Dawsey	1987-90	128
	Rhett Dawson	1969-71	128
17.	Nyqwan Murray	2015-18	124
	Kenny Shaw	2010-13	124
19.	Craphonso Thorpe	2001-04	123
20.	Barry Smith	1970-72	119
_	Johnny Wilson	2022-PR	82

SINGLE GAME RECEIVING YARDS

		Opponent	Year	Yards
<u>l.</u>	Ron Sellers	Wake Forest	1968	260
	Ron Sellers	South Carolina	1968	259
2. 3. 4. 5. 6. 7. 8. 9.	Peter Warrick	Clemson	1997	249
4.	Travis Rudolph	Wake Forest	2016	238
5.	Ron Sellers	Virginia Tech	1967	229
6.	Ron Sellers	Memphis State	1968	218
7.	Craphonso Thorpe	Notre Dame	2003	217
8.	Ron Sellers	Houston	1968	214
	Kelvin Benjamin	Florida	2013	212
10.	Kez McCorvey	Duke	1994	207
11.	Craphonso Thorpe	Colorado	2003	205
12.	Rashad Greene	Oklahoma State	2014	203
13.	Johnny Wilson	Oklahoma (Cheez-It)	2022	202
14.	Travis Rudolph	Houston (Peach)	2015	201
<u>15.</u>	Rod Owens	North Carolina	2009	199
	Javon Walker	Virginia Tech	2001	195
17.	Fred Biletnikoff	Oklahoma ('65 Gator)	1964	192
18.	Travis Rudolph	Syracuse	2015	191
19.	Peter Warrick	Miami	1998	190
20.	Snoop Minnis	Florida	5000	187





SEASON RECEIVING YARDS				
	Year	Yards		
1. Ron Sellers	1968	1496		
 Rashad Greene Snoop Minnis Barry Smith Peter Warrick Ron Sellers 	2014	1365		
3. Snoop Minnis	2000	1340		
4. Barry Smith	1972	1243		
5. Peter Warrick	1998	1232		
6. Ron Sellers	1967	1228		
7. Tamorrion Terry	2019	1188		
8. Rashad Greene 9. E.G. Green	2013	1128		
9. E.G. Green	1997	1059		
10. Kelvin Benjamin	2013	1011		
Anquan Boldin	5005	1011		
12. E.G. Green	1995	1007		
13. Andre Cooper	1995	1002		
14. Lawrence Dawsey	1990	999		
15. Craphonso Thorpe	2003	994		
16. Fred Biletnikoff	1964	987		
17. Kez McCorvey	1993	966		
18. Rhett Dawson	1970	946		
19. Javon Walker	2001	944		
20. Peter Warrick	1999	934		

CAREER RECEIVING YARDS				
	Years	Yards		
1. Rashad Greene	2011-14	3830		
Rashad Greene Ron Sellers Peter Warrick	1966-68	3598		
3. Peter Warrick	1996-99	3517		
4. E.G. Green 5. Kez McCorvey 6. Greq Carr	1994-97	2920		
5. Kez McCorvey	1991-94	2660		
6. Greg Carr	2005-08	2574		
7. Barry Smith	1970-72	2392		
8. Travis Rudolph	2014-16	2311		
9. Mike Shumann	1973-75, 77	2306		
10. Tamorrion Terry	2017-20	2221		
11. Craphonso Thorpe	2001-04	2153		
12. Lawrence Dawsey	1987-90	2129		
13. Jessie Hester	1981-84	2100		
14. Snoop Minnis	1997-2000	2098		
15. Bert Reed	2008-11	5055		
16. Kenny Shaw	2010-13	1919		
17. Rhett Dawson	1969-71	<u> 1915</u>		
18. Chris Davis	2003-06	1842		
19. Nyqwan Murray	2015-18	1819		
20. Andre Cooper	1993-96	1810		
Johnny Wilson	2022-PR	1493		

	SEASON RECEIV	/ING TOUCHDOW	NS
		Year	TDs
1.	Kelvin Benjamin	2013	15
	Andre Cooper	1995	15
3.	Anquan Boldin	2002	13
	Barry Smith	1972	13 12
5.	Greg Carr	2006	
	Peter Warrick	1998	12
	Ron Sellers	1968	12
8.	Keon Coleman	2023	11
	Craphonso Thorpe	2003	11
	Talman Gardner	2001	11
	Snoop Minnis	5000	11
	E.G. Green	1997	11
	Fred Biletnikoff	1964	11
14.	Auden Tate	2017	10
	Atrews Bell	5000	10
	E.G. Green	1995	10
17.	Tamorrion Terry	2019	9
	Rashad Greene	2013	9
	Greg Carr	2005	9
	Lawrence Dawsey	1988	9
	Jessie Hester	1984	9

	CAREER RECEIVING TOUCHDOWNS				
		Year	TDs		
1.	Peter Warrick	1996-99			
<u>l.</u> 2.	Rashad Greene	2011-14	31 29 29 25 24 23 21 21 20 19 19		
	Greg Carr	2005-08	29		
	Ł.G. Green	1994-97	29		
<u>5.</u> 6. 7.	Barry Smith	1970-72	25		
6.	Andre Cooper Ron Sellers	1993-96	24		
7.	Ron Sellers	1966-68	23		
8.	Anquan Boldin	1999-2002	21		
	Jessie Hester	1981-84	<u>21 </u>		
10.	Lawrence Dawsey	1987-90	20		
11.	Talman Gardner	1999-2002	19		
	Kelvin Benjamin	2012-13	19		
13.	Tamorrion Terry	2017-20	18		
	Travis Rudolph	2014-16	18		
	Craphonso Thorpe Snoop Minnis	2001-04	18		
16.	Snoop Minnis	1999-2000	1/		
	Terry Anthony	1986-89	17		
	Hassan Jones	1982-85	17		
	Nick O'Leary Auden Tate	2011-14	17_		
20.	Auden late	2015-17	16		
	Kez McCorvey	1991-94	16		
	Mike Shumann	1973-75, 77	16		
	Fred Biletnikoff	1962-64	16		
	Keon Coleman	2023-PR	11		

	SEASON TACKLES					
		Year	Solo	Ast	Total	
<u>l.</u>	Aaron Carter	1977	82	99	181	
2.	Dale McCullers	1967	108	72	180	
2. 3. 4. 5. 6.	Reggie Herring	1980	92	78	170	
4.	Dale McCullers	1968	102	61	163	
5.	Henry Taylor	1984	80	79	159	
6.	Jimmy Heggins	1977	67	90	157	
7.	Paul McGowan	1987	97	53	<u>150</u>	
8.	Tommy Young	1982	77	72	149	
9.	Ken Roe	1983	82	64	146	
10.	Aaron Carter	1975	68	77	145	
	Ken Roe	1982	74	71	145	
	Kirk Carruthers	1989	77	68	145	
<u>13.</u>	Reggie Herring	1979	70	74	144	
14.	Reggie Herring	1978	70	67	137	
15.	Paul McGowan	1985	80	56	136	
16.	Bill Lohse	1970	81	54	135	
	Aaron Carter	1976	76	59	135	
18.	Marvin Jones	1990	73	60	133	
19.	Robert McEachern	1970	64	68	132	
	Ron Hester	1981	75	57	132	

CAREER TACKLES					
		Years	Total		
<u>l.</u>	Aaron Carter	1974-77	512		
2.	Reggie Herring	1977-80	452		
3.	Paul McGowan	1984-87	446		
<u>4.</u> 5.	Kirk Carruthers	1988-91	435		
5.	Ron Simmons	1977-80	383		
6.	Ken Roe	1980-83	379		
7.	Marvin Jones	1990-92	369		
8.	Daryl Bush	1994-97	361		
9.	Kendyll Pope	2000-03	352		
10.	Henry Taylor	1981-84	344		
11.	Dale McCullers	1966-68	343		
12.	Michael Boulware	2000-03	340		
	Paul Piurowski	1977-80	340		
14.	Bradley Jennings	1998-2001	339		
15.	Sam Cowart	1993-97	338		
16.	Fred Jones	1983-86	326		
17.	Nigel Bradham	2008-11	306		
18.	Scott Warren	1976-79	300		
19.	Tommy Polley	1996-2000	289		
20.		1974-77	288		
_	Kalen DeLoach	2019-PR	207		

	SEASON SACKS				
		Year	Sacks		
1.	Peter Boulware	1996	19.0		
2.	DeMarcus Walker	2016	16.0		
	Andre Wadsworth	1997	16.0		
4.	Brandon Jenkins	2010	13.5		
	Everette Brown	2008	13.5		
	Reinard Wilson	1996	13.5		
7.	Bjoern Werner	2012	13.0		
	Alonzo Jackson	2002	13.0		
9.	Jermaine Johnson	2021	12.0		
	Jamal Reynolds	5000	12.0		
	Ron Simmons	1977	12.0		

	CAREER SACKS					
1. 2. 3. 4. 5. 6.	Reinard Wilson Peter Boulware DeMarcus Walker Ron Simmons Brian Burns Bjoern Werner Jamal Reynolds	Years 1993-96 1994-96 2013-16 1977-80 2016-18 2010-12 1997-2000	Sacks 35.5 34.0 28.5 25.0 24.0 23.5 23.5			
8.	Everette Brown Alonzo Jackson Andre Wadsworth Jared Verse	2006-08 1999-2002 1994-97 2022-PR	23.0 23.0 23.0 16.0			

	SEASON TACKLES FOR LOSS				
		Year	TFLs		
1.	Brodrick Bunkley	2005	25.0		
2.	Darnell Dockett	2001	22.0		
3.	DeMarcus Walker	2016	21.5		
	Brandon Jenkins	2010	21.5		
	Everette Brown	2008	21.5		
6.	Corey Simon	1999	21.0		
7.	Darnell Dockett	2000	19.0		
	David Warren	2000	19.0		
	Andre Wadsworth	1997	19.0		
10.	Alonzo Jackson	5005	18.5		

	CAREER TACKLES FOR LOSS				
		Years	TFLs		
1.	Darnell Dockett	2000-03	65.0		
2.	Everette Brown	2006-08	46.5		
1. 2. 3. 4.	DeMarcus Walker	2013-16	45.0		
4.	Corey Simon	1996-99	44.0		
	Ron Śimmons	1977-80	44.0		
6.	Travis Johnson	2001-04	42.5		
6. 7. 8.	Kevin Emanuel	2000-03	41.0		
8.	Brian Burns	2016-18	39.5		
	Brandon Jenkins	2009-12	37.5		
10.	Brodrick Bunkley	2002-05	37.0		
	Jared Verse	2022-PR	26.5		

	CAREER	INTERCEPTIONS	
		Years	TFLs
1.	Terrell Buckley	1989-91	21
2.	Monk Bonasorte	1977-80	15
3.	Deion Sanders	1985-88	14
	Lee Corso	1953-56	14
5.	Corey Sawyer	1991-93	13
6.	Tay Cody	1997-2000	12
	Samari Rolle	1994-97	12
	Brian McCrary	1981-84	12
	Keith Jones	1978-80	12
	Curt Campbell	1950-52	12
_	Jarrian Jones	2020-PR	5





	LSU	USM	: BC	: CLEM	:VT	SYR	: DUKE	: WF	PITT	: UM	: UNA	: UF	: LOU	: BOWL
QB	Travis	Travis	Travis	Travis	Travis	Travis	Travis	Travis	Travis	Travis	Travis	Rodemaker		
RB	Benson	Benson	Benson	Benson	Benson	Benson	Bell	Benson	Toafili	Benson	Benson	Benson		
WR	Wilson	Wilson	Wilson	Wilson	Wilson	Poitier	Wilson	Poitier	J. Douglas	Wilson	Wilson	Wilson		
WR	Coleman	Coleman	Coleman	Coleman	Coleman	Coleman	Coleman	Coleman	Williamson	Coleman	Coleman	Coleman		
TE	Morlock	Morlock	Morlock	Morlock	Morlock	Bell	Toafili (WR)	Morlock	Morlock	Bell	Bell	Bell		
TE	Bell	Bell	Bell	Toafili (RB)	D. Hill (WR)	D. Hill (WR)	J. Douglas (WR)	Bell	M. Douglas	Toafili (WR)	Morlock	Morlock	:	:
LT	Scott Jr.	Harris	Harris	Harris	Washington	Washington	Harris	Harris	Washington	Washington	Washington	Washington		
LG	Roddick	Roddick	Roddick	Roddick	Roddick	Roddick	Roddick	Roddick	Roddick	Roddick	Roddick	Emmanuel	:	:
C	Smith	Washington	Washington	Smith	Smith	Smith	Smith	Smith	Smith	Smith	Smith	Smith		
RG	Emmanuel	Emmanuel	Emmanuel	Emmanuel	Emmanuel	Emmanuel	Emmanuel	Emmanuel	Emmanuel	Emmanuel	Emmanuel	K. Jones	:	:
RT	Byers	Byers	Byers	Byers	Byers	Byers	Byers	Byers	Byers	Byers	Byers	Byers		
DE	Verse	Verse	Verse	Verse	Verse	Verse	Verse	Verse	Verse	Verse	Verse	Verse	:	:
DT	Fiske	Fiske	Fiske	Fiske	Fiske	Fiske	Fiske	Fiske	Fiske	Fiske	Fiske	Fiske		
DT	Farmer	Farmer	Farmer	Farmer	Farmer	Farmer	Farmer	Farmer	Farmer	Farmer	Farmer	Farmer	:	:
DE	Payton	Payton	Payton	Payton	Payton	Payton	Payton	Payton	Payton	Payton	Payton	Payton		
LB	DeLoach	DeLoach	DeLoach	DeLoach	DeLoach	DeLoach	DeLoach	DeLoach	DeLoach	DeLoach	Lundy	DeLoach	:	:
LB	Lundy	Bethune	Bethune	Bethune	Lundy	Lundy	Bethune	Bethune	Bethune	Bethune	Bethune	Bethune		
NICK	Vance Jr.	Vance Jr.	Vance Jr.	Jar. Jones	Jar. Jones	Jar. Jones	Jar. Jones	Jar. Jones	Vance Jr.	Jar. Jones	Jar. Jones	Jar. Jones	:	:
CB	Cypress II	Cypress II	Cypress II	Cypress II	Cypress II	Cypress II	Cypress II	Cypress II	Cypress II	Cypress II	Cypress II	Cypress II		
FS	Dent	Dent	Knowles II	Knowles II	Knowles II	Dent	Dent	Dent	Dent	Dent	Dent	Dent	:	:
BUCK	S. Brown	S. Brown	S. Brown	S. Brown	S. Brown	S. Brown	S. Brown	S. Brown	S. Brown	S. Brown	S. Brown	S. Brown		
CB	Green	Green	Green	Green	Green	Green	Green	Green	Green	Green	Green	Green	:	<u>:</u>
PK	Fitzgerald	Fitzgerald	Fitzgerald	Fitzgerald	Fitzgerald	Fitzgerald	Fitzgerald	Fitzgerald	Fitzgerald	Fitzgerald	Fitzgerald	Fitzgerald		
SNP	Rosenberry	Arnold	Rosenberry	Arnold	Estes	Arnold	Rosenberry	Rosenberry	Rosenberry	Rosenberry	Rosenberry	Rosenberry		
Н	Mastromanno	Mastromanno	Mastromanno	Mastromanno	Mastromanno	Mastromanno	Mastromanno	Mastromanno	Mastromanno	Mastromanno	Mastromanno	Mastromanno		
KO	Fitzgerald	Fitzgerald	Fitzgerald	Fitzgerald	Fitzgerald	Fitzgerald	Fitzgerald	Fitzgerald	Fitzgerald	Fitzgerald	Fitzgerald	Fitzgerald	:	:
P	Mastromanno	Mastromanno	Mastromanno	Mastromanno	Mastromanno	Mastromanno	Mastromanno	Mastromanno	Mastromanno	Mastromanno	Mastromanno	Mastromanno	:	<u>:</u>

-c	I - OA			e Ye 'e d Vi	TOSS
- I- 4 IV	IF I 4	$\boldsymbol{\nu}$	15/1	-IIIM	11155
UNIV	1-2-7-1	/		70,444	IUUU

Opponent	Game Captains	Coin Toss
vs. LSU	Trey Benson, Fabien Lovett, Jared Verse, Johnny Wilson	FSU won, deferred
Southern Miss	Trey Benson, Tatum Bethune, Fabien Lovett, Johnny Wilson	USM won, deferred
at Boston College	Trey Benson, Tatum Bethune, Fabien Lovett, Johnny Wilson	FSU won, deferred
at Clemson	Tatum Bethune, Fabien Lovett, Jared Verse, Johnny Wilson	FSU won, deferred
Virginia Tech	Tatum Bethune, Fabien Lovett, Jared Verse, Johnny Wilson	VT won, deferred
Syracuse	Trey Benson, Kalen DeLoach, Jared Verse, Johnny Wilson	FSU won, deferred
Duke	Kalen DeLoach, Fabien Lovett, Jared Verse, Johnny Wilson	Duke won, deferred
at Wake Forest	Tatum Bethune, Keon Coleman, Fabien Lovett, Jared Verse	WF won, deferred
at Pitt	Trey Benson, Kalen DeLoach, Fabien Lovett, Jared Verse	Pitt won, deferred
Miami	Kalen DeLoach, Fabien Lovett, Jared Verse, Johnny Wilson	Miami won, deferred
North Alabama	Trey Benson, Fabien Lovett, Jared Verse, Johnny Wilson	UNA won, received
at Florida	Kalen DeLoach, Fabien Lovett, Jared Verse, Johnny Wilson	FSU won, deferred
vs. Louisville (ACC)	-	

TOUCHDOWN BREAKDOWN

Total Touchdowns in 2023		
Offensive	56	
Rushing	31	
Passing	25_	
Defensive	5	
Interception	1	
Fumble	<u>l</u>	
Special Teams	5	
Blocked Field Goal	1	
Kickoff Return	1	

Longest Touchdown Deuce Spann 99-yard kickoff return	vs. Duke
PLAYS: Longest 14 plays, 96 yards in 6:18 Jordan Travis 2-yard run	vs. Duke
PLAYS: Shortest 1 play (5 times), last: 1 play, 70 yards in 0:11 CJ Campbell Jr. 70-yard run	vs. North Alabama
YARDS: Longest 96 yards, 14 plays in 6:18 Jordan Travis 2-yard run	vs. Duke

YARUS: Shortest	
7 yards, 2 plays in 0:33	vs. North Alabam
Trey Benson 4-yard run	

TIME: I	Longest	
3:29. 13 p	lavs. 85 vards	

vs. Duke Caziah Holmes 7-yard reception from Jordan Travis

TIME: Shortest

0:05, 1 play, 24 yards vs. North Alabama Keon Coleman 24-yard reception from Tate Rodemaker

TDs by Yardage	
0-9 Yards	55
10-19 Yards	10
20-39 Yards	12
40-49 Yards	6
<u>50-99 Yards</u>	10
	10

TD Drives by Plays 0-3 Plays 15 4-6 Plays 15 7-9 Plays 14 10+ Plays 12

TD Drives by	
Distance	
0-19 Yards	2
20-39 Yards	3 (1 ot)
40-59 Yards	11
60-79 Yards	26
80-99 Yards	14

TD Drives by Time	
:00-:59	10
1:00-1:59	10
2:00-2:59	11
3:00-3:59	7
4:00+	17
OT	1





					FLOR	RIDA S	STATE	
Орр.	Plays	Yards		Result	Qtr.	Time	How Scored	QB
LŚÜ		86 75	4:01 5:01	TD TD	<u>1</u> 2	7:53 1:01	Coleman 40-yd rec Coleman 21-yd rec	<u>Travis</u> Travis
LSU LSU LSU LSU LSU	9	60	5:41	FG	3	9:19	Fitzgerald 33-yd	Travis
LSU	7	87	3:45 4:32	TD	3	2:42	Travis 1-yd run	Travis
15U 15H	8	57 57	4:32 1:01	TD TD	4	10:18 7:00	Coleman 7-yd rec Bell 44-yd rec	Travis Travis
LSU	6	54	3:21	TD	4	1:26	Bell 4-yd run	Travis
USM USM	8 12	76	3:26	TD	1	11:29	Williamson 10-yd rec	Travis
USM	7	53 69	3:37	TD TD	<u>1</u>	7:42	Benson 19-yd run Benson 3-yd run	Travis Travis
USM	6	65	3:21 3:26 5:23 3:37 2:15 2:33	TD	5	2:44 7:42 3:36	Coleman 6-yd rec	Travis
USM USM	10 2	39 45	2:33 0:53	FG TD	3	0:00 13:06	Fitzgerald 35-yd Benson 42-yd run	<u>Travis</u> Travis
USM	-		-	TD	3	12:17	J. Jones 30-yd INT return	-
USM	1	42	0:10	TD	3	10:26	M. Douglas 42-yd rec	Rodemaker
USM USM	9	83 72	5:27 1:17	TD TD	<u>4</u>	14:09 11:00	Jacobs 13-yd rec Holmes 40-yd run	<u>Rodemaker</u> Glenn
RC.	11	61	4:49 2:59 3:27	FG	1	5:59	Fitzgerald 30-yd	Travis
BC BC	6 8	75 88	2:59	TD TD	5	10:23	Bell 19-yd rec Benson 2-yd run	<u>Travis</u> Travis
BC	6	74	2:32	TD	3	1:27 12:28	Daniel 4-yd rec	Travis
BC	5	40	1:02	TD	3	11.5U	Lundy 1-yd run	Travis
CLEM	13	75 75	6:23 1:50	TD TD	5	5:10 0:22	Coleman 7-yd rec Travis 2-yd run	<u>Travis</u> Travis
CLEM	5	45	3:00	FG	3	12:00	Fitzgerald 48-yd	Travis
CLEM	2	 25	-	TD TD	3 OT	0:31	DeLoach 56-yd FUM return	 Trouio
VT	13	75	5·47	TD	<u>UI</u>	9:13	Coleman 24-yd rec Wilson 7-yd rec	<u>Travis</u> Travis
VT	7	66	2:58 2:16	TD	1	4:44 1:34	Toafili 28-yd run	Travis
VT VT	<u>7</u> 2	45 75	0:58	TD TD	<u>1</u> 3	1:34 14:19	Wilson 18-yd rec Benson 62-yd run	<u>Travis</u> Travis
VT	11	71	5:36	FG	3	6:23	Fitzgerald 26-yd	Travis
VT	<u>1</u> 9	85	0:11	TD	4	8:28	Benson 85-yd run	Travis
SYR SYR	8	80 51	4:19 2:49	TD FG	<u>1</u>	9:05 14:55	Travis 2-yd run Fitzgerald 48-yd	<u>Travis</u> Travis
SYR SYR SYR	4	75	1:45	TD	5	7:41	Coleman 58-yd rec	Travis
SYR	6	<u>70</u> -2	2:12 1:16	TD FG	3	9:11 14:06	Travis 2-yd run Fitzgerald 29-yd	<u>Travis</u> Travis
SYR SYR	6	80	2:34	TD	4	9:47	Toafili 50-yd run	Travis
<u>SYR</u> DU	13	7 <u>1</u> 85	2:03 6:29	TD TD	<u>4</u> 1	5:57 0:13	Williams 44-yd rec Holmes 7-yd rec	Rodemaker Travis
DU	-			TD	5	12:51	Spann 99-yd kickoff return	-
DU DU	6	45	2:44 6:18	FG	2	7:31	Fitzgerald 32-yd	Travis
DU	14 7	96 74	3:12	TD TD	4	13:03 8:23	Travis 2-yd run Toafili 21-yd rec	<u>Travis</u> Travis
DU	5	32	2:57	TD	4	4:15	R. Hill 9-yd run	Travis
WF WF	<u>9</u> 7	<u>/5</u> 21	4:22 2:08	TD FG	<u>l</u> l	10:38 1:11	<u>Iravis 13-yd run</u> Fitzgerald 46-yd	<u>Iravis</u> Travis
WF	3	57	1:18	TD	2	10:41	Coleman 29-yd rec	Travis
WF WF	<u>1</u> 5	80	0:15 1:29	TD	5	4:16	Benson 80-yd rec	Travis
WF	<u></u>	<u>66</u> 21	0:46	TD FG	5	1:16 0:02	Coleman 14-yd rec Fitzgerald 34-yd	<u>Travis</u> Travis
WF	10	75	4:43	TD	- 4	11:09	Benson 18-yd run	Travis
UP UP	10 7	75 61	4:28 1:36	TD FG	5	4:10 0:30	Travis 1-yd run Fitzgerald 32-yd	<u>Travis</u> Travis
UP	11	80	5:13	TD	3	3:26	M. Douglas 22-yd rec	Travis
UP UM	2 10	85 55	0:39	TD TD	3	1:11 7:13	Benson 55-yd run	Travis
UM	11	52 52	4:38 4:32	FG	<u>1</u>	14:09	Benson 5-yd run Fitzgerald 33-yd	<u>Travis</u> Travis
UM	6	71	2:39	FG	3	9:32	Fitzgerald 22-yd	Travis
UM UM	3	65 10	1:19 1:24	TD TD	3	5:48 11:00	Benson 38-yd run Coleman 6-yd rec	<u>Travis</u> Travis
UNA	10	60	4:26	FG	2	12:31	Fitzgerald 23-yd	Rodemaker
UNA	2	<u>7</u> 52	0:33 1:42	TD TD	2	8:38 5:04	Benson 4-yd run	Rodemaker
UNA	4	80	0:41	TD	5	0:40	Holmes 3-yd run Toafili 17-yd run	Rodemaker Rodemaker
UNA	15	76	4:32	TD	3	2:16	Holmes 26-yd rec	Rodemaker
UNA	<u>l</u> 	24 70	0:05 0:11	TD TD	3	1:12 14:37	Coleman 24-yd rec Campbell 70-yd run	Rodemaker Rodemaker
UNA	8	70	4:45	TD	4	3:43	Glenn 11-yd run	Glenn
UNA UF	10	90	3:36	TD TD	<u>4</u> 2	0:00 0:26	Q. Jones 50-yd blocked FG Benson 1-yd run	Rodemaker
UF	6	75	2:29	TD	3	12:31	Benson 1-ya run Benson 36-yd run	Rodemaker Rodemaker
UF	12	55	5:58	FG	4	7:17	Fitzgerald 19-yd	Rodemaker
UF		66	2:49	TD_	4	2:48	Benson 26-yd run	Rodemaker

	OPPONENTS										
Орр.	Plays	Yards	TOP	Result	Qtr.	Time	How Scored	QB			
LSU	9	75	4:05	TD	1	3:48	Bradford 1-yd run	Daniels			
LSU	5	51	1:47	TD	2	6:02	Cain 1-yd run	Daniels			
LSU	10	67	0:57	FG	2	0:00	Ramos 36-yd	Daniels			
LSU	1	75	0:11	TD	4	1:15	Thomas 75-yd rec	Daniels			
USM	9	57	4:26	FG	2	11:28	Stein 30-yd	Wiles			
USM	13	89	5:41	TD	3	4:41	Clark 12-yd run	Wiles			
USM	9	52	5:28	FG	4	5:32	Stein 40-yd	Wiles			
BC	7	75	4:07	TD	1	10:53	Bond 32-yd rec	Castellanos			
BC	16	72	7:37	FG	2	13:22	Connor 21-yd	Castellanos			
BC	12	80	5:32	TD	3	1:02	Robichaux 1-yd run	Castellanos			
BC	-	-	-	TD	4	11:18	Johnson 8-yd FUM return	-			
BC	9	95	2:11	TD	4	5:19	Castellanos 7-yd run	Castellanos			
CLEM	15	79	6:01	FG	1	1:47	Weitz 30-yd	Klubnik			
CLEM	7	51	3:20	TD	2	11:33	Klubnik 1-yd run	Klubnik			
CLEM	7	71	2:51	TD	2	2:12	Shipley 10-yd rec	Klubnik			
CLEM	11	77	4:54	TD	3	3:32	Shipley 1-yd run	Klubnik			
VT	8	76	4:02	TD	2	9:37	Love 29-yd	Drones			
VT	16	70	6:55	TD	2	0:46	Tuten 5-yd run	Drones			
VT	-	-	-	TD	3	14:47	Tuten 99-yd kickoff return				
SYR	10	55	5:29	FG	2	9:26	Denaburg 37-yd	Shrader			
DU	6	64	2:06	TD	1	9:50	Moore 42-yd run	Leonard			
DU	4	7	1:29	FG	1	6:48	Pelino 45-yd	Leonard			
DU	-	_		TD	2	13:04	Rivers 13-yd INT return	-			
DU	14	58	6:49	FG	2	0:36	Pelino 33-yd	Leonard			
WF	7	75	4:05	TD	2	12:06	Williams 2-yd run	Griffis			
WF	11	69	3:49	FG	3	11:11	Dennis 24-yd	Griffis			
WF	10	80	3:48	TD	3	0:52	Carney 2-yd run	Griffis			
UP	4	64	1:48	TD	2	8:38	Mumpfield 9-yd rec	Veilleux			
UM	11	82	6:05	TD	2	2:42	George 3-yd rec	Williams			
UM	6	55	1:24	FG	2	0:00	Borregales 27-yd	Williams			
UM	5	14	2:48	FG	3	12:11	Borregales 51-yd	Williams			
UM	1	80	0:11	TD	4	8:22	George 85-yd rec	Williams			
UNA	7	86	3:39	TD	1	7:15	Kenebrew 13-yd rec	Walters			
UNA	8	80	3:46	TD	1	1:57	Evans 6-yd rec	Walters			
UF	13	70	7:04	TD	2	14:31	Johnson 5-yd run	Brown			
<u>UF</u>	5	23	2:39	FG	2	10:21	Smack 35-yd	Brown			
UF	-	-	_	SAF	2	5:08	Defensive safety	-			
UF	11	56	6:33	FG	3	5:58	Smack 37-yd	Brown			





2023-24 Florida St. Football Game Results All games

Page 1/1 **as of Nov 26, 2023**

Team Results

	Date	Opponent		Score	Overall	Conf	Time	Attend
	09/03/2023	vs LSU	W	45-24	1-0	0-0	3:26	65429
	09/09/2023	Southern Miss.	W	66-13	2-0	0-0	3:34	74467
*	09/16/2023	at Boston College	W	31-29	3-0	1-0	3:33	41383
*	09/23/2023	at Clemson	Wot1	31-24	4-0	2-0	3:30	81500
*	10/07/2023	Virginia Tech	W	39-17	5-0	3-0	3:15	79560
*	10/14/2023	Syracuse	W	41-3	6-0	4-0	3:18	79560
*	10/21/2023	Duke	W	38-20	7-0	5-0	3:21	79560
*	10/28/2023	at Wake Forest	W	41-16	8-0	6-0	8:11	31288
*	11/04/2023	at Pittsburgh	W	24-7	9-0	7-0	3:33	57557
*	11/11/2023	Miami (FL)	W	27-20	10-0	8-0	3:37	79560
	11/18/2023	North Ala.	W	58-13	11-0	8-0	3:36	79560
	11/25/2023	at Florida	W	24-15	12-0	8-0	3:27	90341



2023-24 Florida St. Football Overall Team Statistics All games

Team Statistics

	FSU	OPF
Scoring	465	201
Points per game	38.8	16.8
Points Off Turnovers	38	13
First Downs	251	203
Rushing	84	89
Passing	143	86
Penalty	24	28
Rushing Yardage	1875	1682
Yards gained rushing	2177	2017
Yards lost rushing	302	335
Rushing attempts	393	428
Average per rush	4.8	3.9
Average per game	156.3	140.2
TDs Rushing	31	12
Passing Yardage	3318	2104
Comp-Att-Int	242-385-2	167-351-9
Average per pass	8.6	6.0
Average per catch	13.7	12.6
Average per game	276.5	175.3
TDs Passing	25	8
Total offense	5193	3786
Total plays	778	779
Average per play	6.7	4.9
Average per game	432.8	315.5
Kick returns: #-Yards	13-352	26-594
Punt returns: #-Yards	27-298	10-62
Int returns: #-Yards	9-53	2-15
Kick return average	27.1	22.8
Punt return average	11.0	6.2
Int return average	5.9	7.5
Fumbles-Lost	13-3	17-7
Penalties-Yards	79-728	93-762
Average per game	60.7	63.5
Punts-Yards	52-2386	75-3390
Average per punt	45.9	45.2
Net punt average	42.8	40.3
Kickoffs-Yards	83-5308	46-2853
Average per kick	64.0	62.0
Net kick average	39.9	38.0
Time of possession / game	29:38	30:22
3rd-down conversion	62/153	49/172
3rd-down pct	41%	28%
4rd-down conversion	9/18	12/25





2023-24 Florida St. Football Overall Team Statistics All games

Page 2/2 as of Nov 26, 2023

	FSU	OPP
4rd-down pct	50%	48%
Sacks by-Yards	38-257	20-158
Misc Yards	0	0
Touchdowns scored	60	23
Field goals - attempts	15-16	14-20
On-Side kicks	1-2	0-1
Red-zone scores	(44-49) 90%	(27-35) 77%
Red-zone touchdowns	(32-49) 65%	(16-35) 46%
PAT-attempts	(58-58) 100%	(19-21) 90%
2-point conversion-attempts	(1-1) 100%	(0-2) 0%
Attendance	472267	302069
Games / Avg per game	6/78711	5/60414
Neutral site games	-	1/65429

Score by Periods

Team	1st	2nd	3rd	4th	ОТ	ТОТ
Florida St.	77	140	117	124	7	465
Opponents	40	89	42	30	0	201



2023-24 Florida St. Football Individual Statistics All games

Rushing

Kusning	ı								
Player	gp	att	gain	loss	net	avg	td	lg	avg/g
Trey Benson	12	138	878	40	838	6.1	14	85	69.8
Lawrance Toafili	12	59	350	5	345	5.8	3	50	28.8
Rodney Hill	10	47	200	19	181	3.9	1	19	18.1
Jordan Travis	11	73	315	139	176	2.4	7	20	16.0
Caziah Holmes	12	21	160	4	156	7.4	2	40	13.0
CJ Campbell Jr.	9	7	117	0	117	16.7	1	70	13.0
Samuel Singleton Jr.	1	6	52	0	52	8.7	0	24	52.0
Brock Glenn	3	6	45	8	37	6.2	1	34	12.3
Deuce Spann	9	3	17	0	17	5.7	0	15	1.9
AJ Duffy	1	3	9	4	5	1.7	0	9	5.0
Jaheim Bell	12	4	5	3	2	0.5	1	4	0.2
Keon Coleman	11	1	2	0	2	2.0	0	2	0.2
DJ Lundy	12	1	1	0	1	1.0	1	1	0.1
Tate Rodemaker	9	9	26	44	-18	-2.0	0	10	-2.0
Team	12	15	0	36	-36	-2.4	0	0	-3.0
Total	12	393	2177	302	1875	4.8	31	85	156.3
Opponents	12	428	2017	335	1682	3.9	12	64	140.2

Punt Returns

Player	no.	yds	avg	td	lg
Keon Coleman	25	300	12.0	0	72
Lawrance Toafili	1	0	0.0	0	0
Ja'Khi Douglas	1	-2	-2.0	0	0
Total	27	298	11.0	0	72
Opponents	10	62	6.2	0	16

Interceptions

-					
Player	no.	yds	avg	td	lg
Jarrian Jones	3	32	10.7	1	30
Renardo Green	1	0	0.0	0	0
Kalen DeLoach	1	6	6.0	0	6
DJ Lundy	1	0	0.0	0	0
Greedy Vance Jr.	1	13	13.0	0	13
Shyheim Brown	1	0	0.0	0	0
Conrad Hussey	1	2	2.0	0	2
Total	9	53	5.9	1	30
Opponents	2	15	7.5	1	13

Passing

Player	gp	effic	comp-att-int	pct	yds	td	lg	avg/g
Jordan Travis	11	154.5	207-324-2	63.9	2756	20	80	250.5
Tate Rodemaker	9	163.1	32-56-0	57.1	510	5	49	56.7
Brock Glenn	3	123.5	2-4-0	50.0	35	0	28	11.7
Deuce Spann	9	242.8	1-1-0	100.0	17	0	17	1.9
Total	12	155.6	242-385-2	62.9	3318	25	80	276.5
Opponents	12	100.3	167-351-9	47.6	2104	8	85	175.3

Kick Returns

Player	no.	yds	avg	td	lg
Deuce Spann	6	222	37.0	1	99
Winston Wright Jr.	3	74	24.7	0	31
Rodney Hill	2	42	21.0	0	27
Preston Daniel	1	14	14.0	0	14
Total	13	352	27.1	1	99
Opponents	26	594	22.8	1	99

Receiving

Receiving							
Player	gp	no.	yds	avg	td	lg	avg/g
Keon Coleman	11	46	639	13.9	11	58	58.1
Jaheim Bell	12	39	503	12.9	2	49	41.9
Johnny Wilson	9	39	596	15.3	2	44	66.2
Lawrance Toafili	12	21	186	8.9	1	41	15.5
Kyle Morlock	12	19	255	13.4	0	63	21.3
Trey Benson	12	18	212	11.8	1	80	17.7
Ja'Khi Douglas	8	12	230	19.2	0	62	28.8
Markeston Douglas	12	11	136	12.4	2	42	11.3
Darion Williamson	9	7	89	12.7	1	23	9.9
Destyn Hill	9	6	87	14.5	0	30	9.7
Rodney Hill	10	5	83	16.6	0	48	8.3
Winston Wright Jr.	5	4	36	9.0	0	18	7.2
Caziah Holmes	12	4	56	14.0	2	26	4.7
Hykeem Williams	7	4	71	17.8	1	44	10.1
Vandrevius Jacobs	4	3	60	20.0	1	28	15.0
Kentron Poitier	9	2	52	26.0	0	33	5.8
Preston Daniel	12	1	4	4.0	1	4	0.3
Deuce Spann	9	1	23	23.0	0	23	2.6
Total	12	242	3318	13.7	25	80	276.5
Opponents	12	167	2104	12.6	8	85	175.3

Fumble Returns

Player	no.	yds	avg	td	lg
Kalen DeLoach	1	56	56.0	1	56
Jared Verse	1	11	11.0	0	11
Jarrian Jones	1	3	3.0	0	3
Fentrell Cypress II	1	0	0.0	0	0
Shyheim Brown	1	0	0.0	0	0
Azareye'h Thomas	1	0	0.0	0	0
Conrad Hussey	1	0	0.0	0	0
Total	7	70	10.0	1	56
Opponents	3	0	0.0	1	18





2023-24 Florida St. Football Individual Statistics All games

Page 2/3 as of Nov 26, 2023

Scoring

Scoring				PAT					
Player	td	fg	kick	rush	rcv	pass	dxp	saf	pts
Ryan Fitzgerald	-	15-16	57-57	-	-	-	-	-	102
Trey Benson	15	-	-	-	-	-	-	-	90
Keon Coleman	11	-	-	-	-	-	-	-	66
Jordan Travis	7	-	-	-	-	-	-	-	42
Lawrance Toafili	4	-	-	-	-	-	-	-	24
Caziah Holmes	4	-	-	-	-	-	-	-	24
Jaheim Bell	3	-	-	-	-	-	-	-	18
Markeston Douglas	2	-	-	-	-	-	-	-	12
Johnny Wilson	2	-	-	-	-	-	-	-	12
Jarrian Jones	1	-	-	-	-	-	-	-	6
Kalen DeLoach	1	-	-	-	-	-	-	-	6
Darion Williamson	1	-	-	-	-	-	-	-	6
DJ Lundy	1	-	-	-	-	-	-	-	6
Preston Daniel	1	-	-	-	-	-	-	-	6
Deuce Spann	1	-	-	-	-	-	-	-	6
CJ Campbell Jr.	1	-	-	-	-	-	-	-	6
Rodney Hill	1	-	-	-	-	-	-	-	6
Hykeem Williams	1	-	-	-	-	-	-	-	6
Brock Glenn	1	-	-	-	-	-	-	-	6
Quindarrius Jones	1	-	-	-	-	-	-	-	6
Vandrevius Jacobs	1	-	-	-	-	-	-	-	6
Brian Courtney	-	-	-	1	-	-	-	-	2
Tyler Keltner	-	-	1-1	-	-	-	-	-	1
Total	60	15-16	58-58	1	0	0	0	0	465
Opponents	23	14-20	19-21	0	0	0	0	1	201

Field Goals

Player	fg	pct.	01-19	20-29	30-39	40-49	50-99	lg	blk
Ryan Fitzgerald	15-16	93.8	1-1	4-5	7-7	3-3	0-0	48	0
Opponents	14-20	70.0	0-0	4-5	7-9	2-3	1-3	51	1

FG Sequence

Team Name	Florida St.	Opponents
LSU	(33)	(36)
Southern Miss.	(35)	(30),(40)
Boston College	(30)	(21)
Clemson	(48)	(30),29
Virginia Tech	(26)	(29)
Syracuse	(48),(29)	(37),37
Duke	(32)	(45),(33)
Wake Forest	(46),(34),29	(24)
Pittsburgh	(32)	
Miami (FL)	(33),(22)	51,(27),(51)
North Ala.	(23)	34
Florida	(19)	48,(35),52,(37)

Numbers in (parentheses) indicate field goal was made

Total Offense

Player	g	plays	rush	pass	total	avg/g
Jordan Travis	11	397	176	2756	2932	266.5
Trey Benson	12	138	838	0	838	69.8
Tate Rodemaker	9	65	-18	510	492	54.7
Lawrance Toafili	12	59	345	0	345	28.8
Rodney Hill	10	47	181	0	181	18.1
Caziah Holmes	12	21	156	0	156	13.0
CJ Campbell Jr.	9	7	117	0	117	13.0
Brock Glenn	3	10	37	35	72	24.0
Samuel Singleton Jr.	1	6	52	0	52	52.0
Deuce Spann	9	4	17	17	34	3.8
AJ Duffy	1	3	5	0	5	5.0
Jaheim Bell	12	4	2	0	2	0.2
Keon Coleman	11	1	2	0	2	0.2
DJ Lundy	12	1	1	0	1	0.1
Team	12	0	-36	0	-36	-3.0
Total	12	778	1875	3318	5193	432.8
Opponents	12	779	1682	2104	3786	315.5

Punting

Player	no.	yds	avg	lg	tb	fc	i20	50+	blk
Alex Mastromanno	51	2347	46.0	59	3	28	22	17	0
Team	1	39	39.0	0	0	0	0	0	1
Total	52	2386	45.9	59	3	28	22	17	1
Opponents	75	3390	45.2	68	5	19	19	23	0

Kickoffs

Player	no.	yds	avg	tb	ob	retn	net	ydln
Ryan Fitzgerald	79	5056	64.0	50	1			
Mac Chiumento	4	252	63.0	1	0			
Total	83	5308	64.0	51	1	26	39.9	25
Opponents	46	2853	62.0	26	2	13	38	27





2023-24 Florida St. Football Individual Statistics All games

All Purpose

Player	g	rush	rcv	pr	kr	ir	total	avg/g
Trey Benson	12	838	212	0	0	0	1050	87.5
Keon Coleman	11	2	639	300	0	0	941	85.5
Johnny Wilson	9	0	596	0	0	0	596	66.2
Lawrance Toafili	12	345	186	0	0	0	531	44.3
Jaheim Bell	12	2	503	0	0	0	505	42.1
Rodney Hill	10	181	83	0	42	0	306	30.6
Deuce Spann	9	17	23	0	222	0	262	29.1
Kyle Morlock	12	0	255	0	0	0	255	21.3
Ja'Khi Douglas	8	0	230	-2	0	0	228	28.5
Caziah Holmes	12	156	56	0	0	0	212	17.7
Jordan Travis	11	176	0	0	0	0	176	16.0
Markeston Douglas	12	0	136	0	0	0	136	11.3
CJ Campbell Jr.	9	117	0	0	0	0	117	13.0
Winston Wright Jr.	5	0	36	0	74	0	110	22.0
Darion Williamson	9	0	89	0	0	0	89	9.9
Destyn Hill	9	0	87	0	0	0	87	9.7
Hykeem Williams	7	0	71	0	0	0	71	10.1
Vandrevius Jacobs	4	0	60	0	0	0	60	15.0
Kentron Poitier	9	0	52	0	0	0	52	5.8
Samuel Singleton Jr.	1	52	0	0	0	0	52	52.0
Brock Glenn	3	37	0	0	0	0	37	12.3
Jarrian Jones	11	0	0	0	0	32	32	2.9
Preston Daniel	12	0	4	0	14	0	18	1.5
Greedy Vance Jr.	12	0	0	0	0	13	13	1.1
Kalen DeLoach	11	0	0	0	0	6	6	0.5
AJ Duffy	1	5	0	0	0	0	5	5.0
Conrad Hussey	12	0	0	0	0	2	2	0.2
DJ Lundy	12	1	0	0	0	0	1	0.1
Tate Rodemaker	9	-18	0	0	0	0	-18	-2.0
Team	12	-36	0	0	0	0	-36	-3.0
Total	12	1875	3318	298	352	53	5896	491.3
Opponents	12	1682	2104	62	594	15	4457	371.4



2023-24 Florida St. Football Overall Defense Statistics All games

Team Defense

	m Derense			Ta	ckles		Sacks	Pass	defen	se	Fumb	blkd	
##	Player	gp	ua	а	tot	tfl/yds	no-yds	int-yds	brup	qbh	fr-yds	ff	kick saf
4	Kalen DeLoach	11	31	32	63	10.5-67	7-62	1-6	1	<u>.</u>	1-56	2	
15	Tatum Bethune	12	32	30	62	5-17			2	3			
10	DJ Lundy	12	15	37	52	5-25	2-20	1-0	4	2			
38	Shyheim Brown	12	20	24	44	2-10	2-10	1-0	3	1	1-0		
8	Renardo Green	12	32	11	43	2.5-8	0.5-4	1-0	10	1			
1	Akeem Dent	10	22	15	37	2-5	0.5-2					2	
23	Fentrell Cypress II	12	25	11	36	1.5-6			8		1-0	1	
5	Jared Verse	12	18	17	35	9.5-49	7-42		3	10	1-11	1	1 .
11	Patrick Payton	12	22	13	35	11.5-35	5-19		9	5		1	
55	Braden Fiske	12	12	22	34	4.5-22	3-20			3			
44	Joshua Farmer	12	10	21	31	6.5-30	5-27		2	2		1	
3	Kevin Knowles II	11	13	15	28	0.5-1			3	1			
7	Jarrian Jones	11	16	8	24	5-22	1-13	3-32	3		1-3	1	
54	Byron Turner Jr.	11	9	12	21	2-8	1-6			3			
19	Gilber Edmond	12	7	14	21	1.5-18	1-15			1		1	
36	Omar Graham Jr.	12	9	11	20	1-1				1			
20	Azareye'h Thomas	12	14	6	20	3.5-11	0.5-7		8		1-0		
0	Fabien Lovett	12	9	11	20	3-8			1	1			
99	Malcolm Ray	12	5	13	18	1.5-5			1	2			
12	Conrad Hussey	12	8	7	15			1-2	2		1-0	2	
21	Greedy Vance Jr.	12	10	5	15			1-13	3				
18	Blake Nichelson	12	3	11	14				1				
6	Dennis Briggs Jr.	8	3	10	13	1.5-6	1.5-6			2			
95	Daniel Lyons	12	6	5	11								
96	Dante Anderson	5	4	3	7								
28	Justin Cryer	11	2	4	6								
22	CJ Campbell Jr.	9	3	3	6								
27	Ashlynd Barker	12	6		6	1-4	1-4						
41	AJ Cottrill	12	3	2	5								
47	Donny Hiebert	12	3	2	5		•						
56	KJ Sampson	4	1	3	4								
31	DeMarco Ward	2	1	2	3		•			1			
30	Ja'Bril Rawls	2	2	1	3				1				
48	Jackson West	10	2		2		•						
22	Jaden Jones	4		2	2					1			
24	K.J. Kirkland	4	1	1	2		•						
16	Quindarrius Jones	8	2		2	1-3							
91	Ayobami Tifase	3		1	1								
92	Liam McCormick	2	1		1								1 .
93	Malakai Menzer	12		1	1								
97	Dylan Brown	1	1		1								





2023-24 Florida St. Football Overall Defense Statistics All games

Page 2/2 as of Nov 26, 2023

				Ta	ckles		Sacks	Pass	defen	se	Fumb	les	blk	cd
##	Player	gp	ua	а	tot	tfl/yds	no-yds	int-yds	brup	qbh	fr-yds	ff	kick	saf
98	Grant Fielder	1		1	1									
26	Caziah Holmes	12	1		1									
13	Edwin Joseph	4	1		1				2					
21	Darion Williamson	9		1	1									
4	Keon Coleman	11	1		1									
86	Brian Courtney	12		1	1									
39	Jaden Floyd	1		1	1									
	Totals	12	386	390	776	82-361	38-257	9-53	67	40	7-70	12	2	0
	Opponents	12	361	392	753	62-272	20-158	2-15	45	40	3-0	6	1	1



2023-24 Florida St. Football Team Game-by-Game All games

			Rushii	ng		ı	Receiv	ing		Pas	ssing			Kic	k Re	tur	ns	Pui	nt Re	turr	ıs	tot
Date	Opponent	no.	yds	td	lg	no.	yds	td	lg	cmp-att-int	yds	td	lg	no.	yds	td	lg	no.	yds	td	lg	off
09/03/2023	vs LSU	34	135	2	17	24	359	4	44	24-32-1	359	4	44	0	0	0	0	0	0	0	0	494
09/09/2023	Southern Miss.	37	306	4	42	18	248	4	42	18-32-0	248	4	42	3	66	0	31	3	21	0	19	554
09/16/2023	at Boston College	34	128	2	18	15	223	2	44	15-24-0	223	2	44	3	39	0	25	2	-4	0	0	351
09/23/2023	at Clemson	20	22	1	12	21	289	2	41	21-37-0	289	2	41	0	0	0	0	2	9	0	9	311
10/07/2023	Virginia Tech	36	282	3	85	18	170	2	30	18-25-0	170	2	30	0	0	0	0	2	33	0	32	452
10/14/2023	Syracuse	34	191	3	50	25	344	2	58	25-39-0	344	2	58	0	0	0	0	6	107	0	72	535
10/21/2023	Duke	32	152	2	20	27	268	2	30	27-36-1	268	2	30	3	141	1	99	3	8	0	7	420
10/28/2023	at Wake Forest	30	126	2	18	23	382	3	80	23-36-0	382	3	80	2	68	0	43	3	24	0	13	508
11/04/2023	at Pittsburgh	37	138	2	55	23	363	1	63	23-37-0	363	1	63	0	0	0	0	1	-2	0	0	501
11/11/2023	Miami (FL)	31	57	2	38	19	265	1	62	19-31-0	265	1	62	1	21	0	21	3	62	0	57	322
11/18/2023	North Ala.	37	248	5	70	17	273	2	49	17-30-0	273	2	49	0	0	0	0	1	6	0	6	521
11/25/2023	at Florida	31	90	3	36	12	134	0	29	12-26-0	134	0	29	1	17	0	17	1	34	0	34	224
Florida St.		393	1875	31	85	242	3318	25	80	242-385-2	3318	25	80	13	352	1	99	27	298	0	72	5193
Opponents		428	1682	12	64	167	2104	8	85	167-351-9	2104	8	85	26	594	1	99	10	62	0 :	L6	3786

Florida St. Averages

Games	Avg/ rush	Avg/ catch	Pass effic	KR avg	PR avg	All purpose avg/game	Total offense avg/game
12	4.8	13.7	155.6	27.1	11.0	491.3	432.8

			Т	ackle	s	Sacks	Fu	mble	Pass I	Defer	ıse	blkd	PAT a	ttemp	ots		off	
Date	Opponent	ua	a	total	tfl-yds	no-yds	ff	fr-yds	int-yds	qbh	brup	kick	kick	rush	rcv	saf	t/o	pts
09/03/2023	vs LSU	33	32	65	5.0-31	4-26	0	1-0	1-0	1	6	0	6-6	0	0	0	7	45
09/09/2023	Southern Miss.	22	32	54	4.0-19	2-13	0	0-0	1-30	9	5	0	9-9	0	0	0	7	66
09/16/2023	at Boston College	43	22	65	10.0-41	2-23	0	0-0	1-0	0	5	0	4-4	0	0	0	7	31
09/23/2023	at Clemson	43	42	85	6.0-28	3-22	1	1-56	0-0	1	8	0	4-4	0	0	0	7	31
10/07/2023	Virginia Tech	30	38	68	5.0-19	2-13	3	1-0	0-0	2	5	0	4-4	1	0	0	0	39
10/14/2023	Syracuse	34	30	64	6.0-27	3-20	1	1-11	1-13	3	9	0	5-5	0	0	0	0	41
10/21/2023	Duke	27	32	59	4.0-11	0-0	0	0-0	1-0	8	3	0	5-5	0	0	0	3	38
10/28/2023	at Wake Forest	39	34	73	10.0-35	6-29	0	0-0	0-0	0	6	0	5-5	0	0	0	0	41
11/04/2023	at Pittsburgh	24	30	54	3.0-21	3-21	3	2-0	1-2	6	6	0	3-3	0	0	0	0	24
11/11/2023	Miami (FL)	25	36	61	7.0-27	2-15	0	0-0	1-0	3	8	0	3-3	0	0	0	0	27
11/18/2023	North Ala.	33	24	57	11.0-46	5-37	2	1-3	1-2	3	4	2	7-7	0	0	0	7	58
11/25/2023	at Florida	33	38	71	11.0-56	6-38	2	0-0	1-6	4	2	0	3-3	0	0	0	0	24
Florida St.		386	390	776	82.0-361	38-257	12	7-70	9-53	40	67	2	58-58	1	0	0	38	465
Opponents		361	392	753	62.0-272	20-158	6	3-0	2-15	40	45	1	19-21	0	0	1	13	201

					Punt	ing					Field	d Goa	ls		Kic	koffs		
Date	Opponent	no.	yds	avg	long	blkd	tb	fc	50+	i20	md-att	long	blkd	no.	yds	avg	tb	ob
09/03/2023	vs LSU	3	138	46.0	51	0	0	2	1	1	1-1	33	0	8	502	62.8	4	0
09/09/2023	Southern Miss.	2	96	48.0	53	0	1	0	1	1	1-1	35	0	9	572	63.6	2	0
09/16/2023	at Boston College	4	178	44.5	52	0	1	2	1	1	1-1	30	0	6	389	64.8	4	0
09/23/2023	at Clemson	6	296	49.3	59	0	0	2	4	2	1-1	48	0	5	316	63.2	3	0
10/07/2023	Virginia Tech	4	206	51.5	59	0	0	3	2	2	1-1	26	0	7	447	63.9	3	0
10/14/2023	Syracuse	4	180	45.0	51	0	0	3	1	3	2-2	48	0	8	520	65.0	8	0
10/21/2023	Duke	1	40	40.0	40	0	0	1	0	0	1-1	32	0	7	449	64.1	3	0
10/28/2023	at Wake Forest	5	219	43.8	54	0	0	2	1	2	2-3	46	0	8	518	64.8	5	0
11/04/2023	at Pittsburgh	7	317	45.3	59	1	1	4	2	3	1-1	32	0	5	312	62.4	3	1
11/11/2023	Miami (FL)	7	343	49.0	55	0	0	3	4	5	2-2	33	0	5	318	63.6	3	0
11/18/2023	North Ala.	4	180	45.0	46	0	0	2	0	2	1-1	23	0	9	585	65.0	8	0
11/25/2023	at Florida	5	193	38.6	47	0	0	4	0	0	1-1	19	0	6	380	63.3	5	0
Florida St.		52	2386	45.9	59	1	3	28	17	22	15-16	48	0	83	5308	64.0	51	1
Opponents		75	3390	45.2	68	0	5	19	23	19	14-20	51	1	46	2853	62.0	26	2



2023-24 Florida St. Football Opponents Game-by-Game All games

			Rushii	ng		F	Receiv	ing		Pas	ssing			Kid	k Re	tur	ns	Pur	nt Re	tur	ns	tot
Date	Opponent	no.	yds	td	lg	no.	yds	td	lg	cmp-att-int	yds	td	lg	no.	yds	td	lg	no.	yds	td	lg	off
09/03/2023	vs LSU	27	113	2	40	22	346	1	75	22-37-1	346	1	75	4	51	0	17	1	-3	0	0	459
09/09/2023	Southern Miss.	28	104	1	15	11	154	0	33	11-34-1	154	0	33	4	82	0	29	0	0	0	0	258
09/16/2023	at Boston College	41	152	2	45	20	305	1	52	20-34-1	305	1	52	2	36	0	23	0	0	0	0	457
09/23/2023	at Clemson	41	146	2	46	25	283	1	33	25-38-0	283	1	33	2	46	0	27	2	21	0	11	429
10/07/2023	Virginia Tech	35	209	1	40	14	104	0	21	14-27-0	104	0	21	4	156	1	99	1	8	0	8	313
10/14/2023	Syracuse	36	124	0	27	12	137	0	22	12-31-1	137	0	22	0	0	0	0	1	5	0	5	261
10/21/2023	Duke	35	197	1	42	8	76	0	18	8-22-1	76	0	18	3	82	0	32	0	0	0	0	273
10/28/2023	at Wake Forest	49	128	2	51	6	82	0	20	6-16-0	82	0	20	3	60	0	22	2	12	0	8	210
11/04/2023	at Pittsburgh	24	89	0	20	15	244	1	82	15-36-1	244	1	82	1	15	0	15	0	0	0	0	333
11/11/2023	Miami (FL)	34	131	0	29	10	204	2	85	10-30-1	204	2	85	2	37	0	21	1	16	0	16	335
11/18/2023	North Ala.	34	143	0	64	15	83	2	16	15-30-1	83	2	16	0	0	0	0	2	3	0	6	226
11/25/2023	at Florida	44	146	1	52	9	86	0	24	9-16-1	86	0	24	1	29	0	29	0	0	0	0	232
Opponents	·	428	1682	12	64	167	2104	8	85	167-351-9	2104	8	85	26	594	1	99	10	62	0	16	3786
Florida St.		393	1875	31	85	242	3318	25	80	242-385-2	3318	25	80	13	352	1	99	27	298	0	72	5193

Opponents Averages

Games	Avg/ rush	Avg/ catch	Pass effic	KR avg	PR avg	All purpose avg/game	Total offense avg/game
12	3.9	12.6	100.3	22.8	6.2	371.4	315.5

			Т	ackle	s	Sacks	Fu	mble	Pass I	Defe	nse	blkd	PAT a	ttemp	ots		off	
Date	Opponent	ua	a	total	tfl-yds	no-yds	ff	fr-yds	int-yds	qbh	brup	kick	kick	rush	rcv	saf	t/o	pts
09/03/2023	vs LSU	26	42	68	4.0-16	0-0	0	0-0	1-2	4	2	0	3-3	0	0	0	0	24
09/09/2023	Southern Miss.	29	42	71	4.0-13	2-6	1	0-0	0-0	1	7	0	1-1	0	0	0	0	13
09/16/2023	at Boston College	26	26	52	0.0-0	0-0	1	2-0	0-0	2	1	0	2-3	0	0	0	6	29
09/23/2023	at Clemson	21	30	51	5.0-16	2-9	0	0-0	0-0	3	5	0	3-3	0	0	0	0	24
10/07/2023	Virginia Tech	22	42	64	4.0-18	2-16	0	0-0	0-0	1	3	0	2-2	0	0	0	0	17
10/14/2023	Syracuse	41	36	77	4.0-19	2-15	2	0-0	0-0	3	5	0	0-0	0	0	0	0	3
10/21/2023	Duke	28	50	78	5.0-13	1-2	0	0-0	1-13	2	2	0	2-2	0	0	0	7	20
10/28/2023	at Wake Forest	39	12	51	4.0-22	1-12	0	0-0	0-0	5	5	0	1-1	0	0	0	0	16
11/04/2023	at Pittsburgh	38	36	74	11.0-40	2-25	1	1-0	0-0	4	5	1	1-1	0	0	0	0	7
11/11/2023	Miami (FL)	33	28	61	9.0-52	3-39	0	0-0	0-0	2	0	0	2-2	0	0	0	0	20
11/18/2023	North Ala.	35	20	55	5.0-18	2-8	1	0-0	0-0	7	2	0	1-2	0	0	0	0	13
11/25/2023	at Florida	23	28	51	7.0-45	3-26	0	0-0	0-0	6	8	0	1-1	0	0	1	0	15
Opponents		361	392	753	62.0-272	20-158	6	3-0	2-15	40	45	1	19-21	0	0	1	13	201
Florida St.		386	390	776	82.0-361	38-257	12	7-70	9-53	40	67	2	58-58	1	0	0	38	465

					Punt	ing					Field	d Goa	ls		Kic	koffs		
Date	Opponent	no.	yds	avg	long	blkd	tb	fc	50 +	i20	md-att	long	blkd	no.	yds	avg	tb	ob
09/03/2023	vs LSU	3	135	45.0	65	0	0	1	1	2	1-1	36	0	3	194	64.7	2	0
09/09/2023	Southern Miss.	6	217	36.2	48	0	0	1	0	0	2-2	40	0	4	253	63.3	0	0
09/16/2023	at Boston College	5	162	32.4	51	0	0	1	1	1	1-1	21	0	6	338	56.3	2	1
09/23/2023	at Clemson	4	213	53.3	62	0	1	1	3	2	1-2	30	0	5	325	65.0	5	0
10/07/2023	Virginia Tech	6	251	41.8	47	0	0	2	0	2	1-1	29	0	4	260	65.0	4	0
10/14/2023	Syracuse	9	416	46.2	58	0	1	1	3	2	1-2	37	0	2	130	65.0	2	0
10/21/2023	Duke	3	172	57.3	60	0	0	0	3	2	2-2	45	0	5	324	64.8	2	0
10/28/2023	at Wake Forest	9	440	48.9	64	0	1	3	4	1	1-1	24	0	4	260	65.0	2	0
11/04/2023	at Pittsburgh	9	378	42.0	55	0	0	3	2	3	0-0	0	0	2	130	65.0	2	0
11/11/2023	Miami (FL)	7	343	49.0	60	0	0	1	3	1	2-3	51	0	4	260	65.0	2	0
11/18/2023	North Ala.	9	381	42.3	49	0	1	4	0	1	0-1	0	1	3	122	40.7	0	1
11/25/2023	at Florida	5	282	56.4	68	0	1	1	3	2	2-4	37	0	4	257	64.3	3	0
Opponents		75	3390	45.2	68	0	5	19	23	19	14-20	51	1	46	2853	62.0	26	2
Florida St.		52	2386	45.9	59	1	3	28	17	22	15-16	48	0	83	5308	64.0	51	1





2023-24 Florida St. Football Team Game Highs All games

Page 1/1 as of Nov 26, 2023

Florida St. - Game Highs

USHES 37 North Ala. (11/18/2023) 37 at Pittsburgh (11/04/2023)	
37 at Pittsburgh (11/04/2023)	
37 Southern Miss. (09/09/2023)	
ARDS RUSHING 306 Southern Miss. (09/09/2023)	
ARDS PER RUSH 8.3 Southern Miss. (09/09/2023)	
D RUSHES 5 North Ala. (11/18/2023)	
ASS ATTEMPTS 39 Syracuse (10/14/2023)	
ASS COMPLETIONS 27 Duke (10/21/2023)	
ARDS PASSING 382 at Wake Forest (10/28/2023)	
ARDS PER PASS 11.2 vs LSU (N) (09/03/2023)	
D PASSES 4 Southern Miss. (09/09/2023)	
4 vs LSU (N) (09/03/2023)	
OTAL PLAYS 74 at Pittsburgh (11/04/2023)	
OTAL OFFENSE 554 Southern Miss. (09/09/2023)	
ARDS PER PLAY 8.0 Southern Miss. (09/09/2023)	
OINTS 66 Southern Miss. (09/09/2023)	
ACKS BY 6 at Florida (11/25/2023)	
6 at Wake Forest (10/28/2023)	
IRST DOWNS 26 North Ala. (11/18/2023)	
26 Southern Miss. (09/09/2023)	
ENALTIES 12 Virginia Tech (10/07/2023)	
ENALTY YARDS 115 at Wake Forest (10/28/2023)	
URNOVERS 2 at Boston College (09/16/2023)	
UNTS 7 Miami (FL) (11/11/2023)	
7 at Pittsburgh (11/04/2023)	
UNTING AVG 51.5 Virginia Tech (10/07/2023)	
ONG PUNT 59 at Pittsburgh (11/04/2023)	
59 Virginia Tech (10/07/2023)	
59 at Clemson (09/23/2023)	
UNTS INSIDE 20 5 Miami (FL) (11/11/2023)	
ONG PUNT RETURN 72 Syracuse (10/14/2023)	





2023-24 Florida St. Football Opponent Match Highs All games

Page 1/1 as of Nov 26, 2023

Opponent - Game Highs

Opponent - dame righs		
RUSHES	49	at Wake Forest (10/28/2023)
YARDS RUSHING	209	Virginia Tech (10/07/2023)
YARDS PER RUSH	6.0	Virginia Tech (10/07/2023)
TD RUSHES	2	at Wake Forest (10/28/2023)
	2	at Clemson (09/23/2023)
	2	at Boston College (09/16/2023)
	2	vs LSU (N) (09/03/2023)
PASS ATTEMPTS	38	at Clemson (09/23/2023)
PASS COMPLETIONS		at Clemson (09/23/2023)
YARDS PASSING	346	vs LSU (N) (09/03/2023)
YARDS PER PASS	9.4	vs LSU (N) (09/03/2023)
TD PASSES	2	
	2	Miami (FL) (11/11/2023)
TOTAL PLAYS	79	at Clemson (09/23/2023)
TOTAL OFFENSE	459	vs LSU (N) (09/03/2023)
YARDS PER PLAY	7.2	vs LSU (N) (09/03/2023)
POINTS	29	at Boston College (09/16/2023)
SACKS BY	3	at Florida (11/25/2023)
	3	Miami (FL) (11/11/2023)
FIRST DOWNS		at Clemson (09/23/2023)
PENALTIES	18	at Boston College (09/16/2023)
PENALTY YARDS	131	at Boston College (09/16/2023)
TURNOVERS	3	at Pittsburgh (11/04/2023)
PUNTS	9	North Ala. (11/18/2023)
	9	at Pittsburgh (11/04/2023)
	9	at Wake Forest (10/28/2023)
	9	5,. 4,545 (20,2 1,2020)
PUNTING AVG	57.3	
LONG PUNT	68	
PUNTS INSIDE 20	3	at 1 1222 a. g. 1 (12, 0 1, 1202)
LONG PUNT RETURN	16	Miami (FL) (11/11/2023)





2023-24 Florida St. Football Individual Game Highs All games

Page 1/1 as of Nov 26, 2023

Florida St. - Individual Game Highs

Florida St Individual Game Highs		
RUSHES	19	Trey Benson at Florida (11/25/2023)
YARDS RUSHING	200	Trey Benson vs Virginia Tech (10/07/2023)
TD RUSHES	3	Trey Benson at Florida (11/25/2023)
	3	Trey Benson vs Southern Miss. (09/09/2023)
LONG RUSH	85	Trey Benson vs Virginia Tech (10/07/2023)
PASS ATTEMPTS	37	Jordan Travis vs Syracuse (10/14/2023)
	37	Jordan Travis at Clemson (09/23/2023)
PASS COMPLETIONS	27	Jordan Travis vs Duke (10/21/2023)
YARDS PASSING	360	Jordan Travis at Pittsburgh (11/04/2023)
TD PASSES	4	Jordan Travis vs LSU (N) (09/03/2023)
LONG PASS	80	Jordan Travis at Wake Forest (10/28/2023)
RECEPTIONS	9	Keon Coleman vs Syracuse (10/14/2023)
	9	Keon Coleman vs LSU (N) (09/03/2023)
YARDS RECEIVING	140	Keon Coleman vs Syracuse (10/14/2023)
TD RECEPTIONS	3	Keon Coleman vs LSU (N) (09/03/2023)
LONG RECEPTION	80	Trey Benson at Wake Forest (10/28/2023)
PUNTS	7	Alex Mastromanno vs Miami (FL) (11/11/2023)
PUNTING AVG	51.5	Alex Mastromanno vs Virginia Tech (10/07/2023)
LONG PUNT	59	Alex Mastromanno at Pittsburgh (11/04/2023)
	59	Alex Mastromanno vs Virginia Tech (10/07/2023)
	59	Alex Mastromanno at Clemson (09/23/2023)
PUNTS INSIDE 20	5	Alex Mastromanno vs Miami (FL) (11/11/2023)
LONG PUNT RETURN	72	Keon Coleman vs Syracuse (10/14/2023)
LONG KICKOFF RETURN	99	Deuce Spann vs Duke (10/21/2023)
TACKLES	10	Kalen DeLoach vs Miami (FL) (11/11/2023)
SACKS	2.5	Jared Verse at Florida (11/25/2023)
TACKLES FOR LOSS	3	Jared Verse at Florida (11/25/2023)
	3	Jarrian Jones vs North Ala. (11/18/2023)
	3	Patrick Payton at Wake Forest (10/28/2023)





2023-24 Florida St. Football Opponent Individual Match Highs All games

Page 1/1 as of Nov 26, 2023

Opponent - Individual Game Highs

RUSHES	21	Kye Robichaux at Boston College (09/16/2023)
YARDS RUSHING		laquez Moore vs Duke (10/21/2023)
TARDO ROSINIO		LeQuint Allen vs Syracuse (10/14/2023)
TD RUSHES	1	Montrell Johnson Jr. at Florida (11/25/2023)
To Roomes	1	Ke'Shawn Williams at Wake Forest (10/28/2023)
	1	Tate Carney at Wake Forest (10/28/2023)
	1	Jaquez Moore vs Duke (10/21/2023)
	1	Bhayshul Tuten vs Virginia Tech (10/07/2023)
	1	Cade Klubnik at Clemson (09/23/2023)
	1	Will Shipley at Clemson (09/23/2023)
	1	Thomas Castellanos at Boston College (09/16/2023)
	1	Kye Robichaux at Boston College (09/16/2023)
	1	Rodrigues Clark vs Southern Miss. (09/09/2023)
	1	Noah Cain vs LSU (N) (09/03/2023)
	1	Tre Bradford vs LSU (N) (09/03/2023)
LONG RUSH		J.J. Evans vs North Ala. (11/18/2023)
PASS ATTEMPTS		Cade Klubnik at Clemson (09/23/2023)
PASS COMPLETIONS	25	Cade Klubnik at Clemson (09/23/2023)
YARDS PASSING	346	Jayden Daniels vs LSU (N) (09/03/2023)
TD PASSES	2	Noah Walters vs North Ala. (11/18/2023)
	2	Emory Williams vs Miami (FL) (11/11/2023)
LONG PASS	85	
RECEPTIONS	7	Bub Means at Pittsburgh (11/04/2023)
	7	Brian Thomas Jr. vs LSU (N) (09/03/2023)
YARDS RECEIVING	153	Jacolby George vs Miami (FL) (11/11/2023)
TD RECEPTIONS	2	Jacolby George vs Miami (FL) (11/11/2023)
LONG RECEPTION	85	Jacolby George vs Miami (FL) (11/11/2023)
FIELD GOALS	2	Trey Smack at Florida (11/25/2023)
	2	Andres Borregales vs Miami (FL) (11/11/2023)
	2	Todd Pelino vs Duke (10/21/2023)
	2	Andrew Stein vs Southern Miss. (09/09/2023)
LONG FIELD GOALS	51	Andres Borregales vs Miami (FL) (11/11/2023)
PUNTS	9	Adam Watford vs North Ala. (11/18/2023)
	9	Caleb Junko at Pittsburgh (11/04/2023)
	9	Ivan Mora at Wake Forest (10/28/2023)
	9	Jack Stonehouse vs Syracuse (10/14/2023)
PUNTING AVG		Porter Wilson vs Duke (10/21/2023)
LONG PUNT		Jeremy Crawshaw at Florida (11/25/2023)
PUNTS INSIDE 20		Caleb Junko at Pittsburgh (11/04/2023)
LONG PUNT RETURN		Ray Ray Joseph vs Miami (FL) (11/11/2023)
LONG KICKOFF RETURN	aa	Bhayshul Tuten vs Virginia Tech (10/07/2023)
TACKLES		Dorian Mausi vs Duke (10/21/2023)
SACKS	14	Dorian Mausi vs Duke (10/21/2023) Francisco Mauigoa vs Miami (FL) (11/11/2023)
	14	Dorian Mausi vs Duke (10/21/2023)
SACKS	14	Dorian Mausi vs Duke (10/21/2023) Francisco Mauigoa vs Miami (FL) (11/11/2023)



2023-24 Florida St. Football Games Played All games

##	Player	GP-GS	LSU	USM	ВС	CU	VT	SU	DU	WF	UP	UM	UNA	UF
0	Fabien Lovett	12/0	XXX											
0	Ja'Khi Douglas	8/2					XXX	XXX	START	XXX	START	XXX	XXX	XXX
1	Winston Wright Jr.	5/0	XXX	XXX	XXX	XXX	XXX							
1	Akeem Dent	10/9	START	START			XXX	START						
3	Trey Benson	12/10	START	START	START	START	START	START	XXX	START	XXX	START	START	START
3	Kevin Knowles II	11/3	XXX	XXX	START	START	START	XXX	XXX	XXX	XXX	XXX		XXX
4	Kalen DeLoach	11/11	START		START									
4	Keon Coleman	11/11	START		START	START	START							
5	Jared Verse	12/12	START											
5	Deuce Spann	9/0	XXX	XXX	XXX			XXX	XXX	XXX		XXX	XXX	XXX
6	Jaheim Bell	12/9	START	START	START	XXX	XXX	START	START	START	XXX	START	START	START
6	Dennis Briggs Jr.	8/0	XXX	XXX	XXX	XXX	XXX	XXX					XXX	XXX
7	Jarrian Jones	11/8	XXX	XXX	XXX	START	START	START	START	START		START	START	START
7	Destyn Hill	9/2	XXX	XXX	XXX	XXX	START	START			XXX	XXX	XXX	
8	Renardo Green	12/12	START											
8	Hykeem Williams	7/0	XXX											
9	Lawrance Toafili	12/4	XXX	XXX	XXX	START	XXX	XXX	START	XXX	START	START	XXX	XXX
10	DJ Lundy	12/4	START	XXX	XXX	XXX	START	START	XXX	XXX	XXX	XXX	START	XXX
10	AJ Duffy	1/0		XXX										
11	Patrick Payton	12/12	START											
11	Brock Glenn	3/0		XXX									XXX	XXX
12	Michael Grant	0/0												
12	Conrad Hussey	12/0	XXX											
13	Jordan Travis	11/11	START											
13	Edwin Joseph	4/0	XXX	XXX		XXX		XXX						
14	Johnny Wilson	9/9	START	START	START	START	START		START			START	START	START
14	Darrell Jackson Jr.	0/0												
15	Tatum Bethune	12/9	XXX	START	START	START	XXX	XXX	START	START	START	START	START	START
16	Dylan McNamara	0/0												
16	Quindarrius Jones	8/0	XXX	XXX			XXX	XXX		XXX	XXX		XXX	XXX
18	Tate Rodemaker	9/1	XXX	XXX	XXX		XXX	XXX		XXX	XXX		XXX	START
18	Blake Nichelson	12/0	XXX											
19	Gilber Edmond	12/0	XXX											
19	Vandrevius Jacobs	4/0		XXX							XXX	XXX	XXX	
20	Azareye'h Thomas	12/0	XXX											
21	Darion Williamson	9/1	XXX	START										
21	Greedy Vance Jr.	12/4	START	START	START	XXX	XXX	XXX	XXX	XXX	START	XXX	XXX	XXX
22	CJ Campbell Jr.	9/0	XXX	XXX	XXX	XXX	XXX	XXX				XXX	XXX	XXX
22	Jaden Jones	4/0		XXX				XXX		XXX			XXX	
23	Fentrell Cypress II	12/12	START											
24	K.J. Kirkland	4/0	XXX	XXX			XXX						XXX	
26	Caziah Holmes	12/0	XXX											
26	Dwayne Wells Jr.	1/0		XXX										
27	Ashlynd Barker	12/0	XXX											
28	Justin Cryer	11/0	XXX	XXX	XXX		XXX							
28	Samuel Singleton Jr.	1/0											XXX	
29	Alex Mastromanno	12/0	XXX											
29	Rodney Hill	10/0	XXX	XXX	XXX	XXX	XXX		XXX	XXX	XXX	XXX	XXX	
30	Ja'Bril Rawls	2/0		XXX									XXX	
31	Solomon Lowery Jr.	1/0		XXX										
31	DeMarco Ward	2/0		XXX									XXX	
32	Peter Warrick Jr.	1/0		XXX										
32	Jeremiah Giedrys	1/0		XXX										
33	Demetric Stephens	2/0		XXX									XXX	
35	Dylan Brown-Turner	1/0		XXX										
36	Omar Graham Jr.	12/0	XXX											
37	Christian White	2/0		XXX									XXX	
38	Shyheim Brown	12/12	START											
39	Jaden Floyd	1/0		XXX										
39	Vance Nicklaus	0/0												



2023-24 Florida St. Football Games Played All games

##	Player	GP-GS	LSU	USM	ВС	CU	VT	SU	DU	WF	UP	UM	UNA	UF
41	AJ Cottrill	12/0	XXX											
42	Harold Stubbs IV	2/0		XXX						XXX				
43	Mac Chiumento	2/0		XXX									XXX	
43	Danj Altine	1/0		XXX										
44	Joshua Farmer	12/12	START											
45	Preston Daniel	12/0	XXX											
45	Lamont Green Jr.	1/0											XXX	
46	Ashton Bracewell	0/0												
47	Jimmy Casey	3/0		XXX						XXX		XXX		
47	Donny Hiebert	12/0	XXX											
48	Jackson West	10/0			XXX									
48	Jayden Bradford	1/0		XXX										
49	James Rosenberry	12/0	XXX											
52	Robert Scott Jr.	5/1	START				XXX	XXX	XXX	XXX				
53	Maurice Smith	10/10	START			START								
53	Brandon Torres	0/0												
54	Byron Turner Jr.	11/0	XXX	XXX		XXX								
54	Jaylen Early	5/0		XXX			XXX	XXX		XXX			XXX	
55	Braden Fiske	12/12	START											
55	Qae'shon Sapp	1/0		XXX										
56	KJ Sampson	4/0		XXX				XXX		XXX			XXX	
57	Aaron Hester	1/0											XXX	
58	Bless Harris	10/5	XXX	START	START	START		XXX	START	START	XXX	XXX	XXX	
58	Emile Aime	0/0												
60	Peyton Naylor	0/0												
61	Mason Arnold	6/0		XXX		XXX	XXX	XXX					XXX	XXX
63	Jeremiah Byers	12/12	START											
64	David Stickle	5/0		XXX			XXX	XXX		XXX			XXX	
65	Andre' Otto	1/0		XXX										
66	Ben Ostaszewski	2/0		XXX									XXX	
67	Thomas Shrader	9/0		XXX			XXX							
68	LaNard Toney	1/0		XXX										
69	Kanaya Charlton	1/0		XXX										
70	Casey Roddick	12/11	START	XXX										
71	D'Mitri Emmanuel	12/12	START											
72	Julian Armella	5/0		XXX			XXX	XXX		XXX			XXX	
75	Keiondre Jones	12/1	XXX	START										
76	Darius Washington	11/8	XXX	START	START	XXX	START	START	XXX		START	START	START	START
77	Bryson Estes	12/0	XXX											
78	Daughtry Richardson	1/0		XXX										
79	Lucas Simmons	0/0												
80	Goldie Lawrence	1/0		XXX										
81	Joshua Burrell	9/0	XXX	XXX	XXX	XXX	XXX			XXX	XXX	XXX	XXX	
82	Carson Pielock	1/0		XXX										
83	Zamari McKenley	1/0												XXX
84	Kyle Morlock	12/9	START	START	START	START	START	XXX	XXX	START	START	XXX	START	START
85	Markeston Douglas	12/1	XXX	START	XXX	XXX	XXX							
86	Brian Courtney	12/0	XXX											
87	Xavier Johnson	0/0												
88	Ryan Fitzgerald	12/0	XXX											
88	Kentron Poitier	9/2	XXX				XXX	START	XXX	START	XXX	XXX	XXX	XXX
89	Jerrale Powers	1/0		XXX										
89	Xavier Perkins	1/0		XXX										
91	Ayobami Tifase	3/0		XXX				XXX					XXX	
92	Liam McCormick	2/0		XXX									XXX	
93	Malakai Menzer	12/0	XXX											
94	George Sklavenitis	0/0												
95	Daniel Lyons	12/0	XXX											
96	Dante Anderson	5/0	XXX	XXX				XXX		XXX			XXX	
97	Dylan Brown	1/0		XXX										





2023-24 Florida St. Football Games Played All games

Page 3/3 **as of Nov 26, 2023**

##	Player	GP-GS	LSU	USM	ВС	CU	VT	SU	DU	WF	UP	UM	UNA	UF
98	Tyler Keltner	1/0											XXX	
98	Grant Fielder	1/0		XXX										
99	Malcolm Ray	12/0	XXX											
99	Max Larson	0/0												



2023-24 Florida St. Football Red-Zone Results All games

Florida St. Inside Opponent Red-Zone

	• • • • • • • • • • • • • • • • • • • •			Times	Times	Total		Rush	Pass	FGs	F	ailed t	0 50	core in	side	RZ
Date	Opponent		Score	In RZ	Scored	Pts	TDs	TDs	TDs	Made	FGA	Down	Int	Fumb	Half	Game
09/03/2023	vs LSU	W	45-24	4	4	24	3	2	1	1	1	0	0	0	0	0
09/09/2023	Southern Miss.	W	66-13	6	6	38	5	2	3	1	1	0	0	0	0	0
09/16/2023	at Boston College	W	31-29	5	5	31	4	2	2	1	1	0	0	0	0	0
09/23/2023	at Clemson	W	31-24	2	2	14	2	1	1	0	0	0	0	0	0	0
10/07/2023	Virginia Tech	W	39-17	3	3	18	2	0	2	1	1	0	0	0	0	0
10/14/2023	Syracuse	W	41-3	4	3	17	2	2	0	1	1	1	0	0	0	0
10/21/2023	Duke	W	38-20	4	4	24	3	2	1	1	1	0	0	0	0	0
10/28/2023	at Wake Forest	W	41-16	5	4	24	3	2	1	1	2	0	0	0	0	0
11/04/2023	at Pittsburgh	W	24-7	4	2	10	1	1	0	1	1	1	0	0	0	1
11/11/2023	Miami (FL)	W	27-20	4	4	20	2	1	1	2	2	0	0	0	0	0
11/18/2023	North Ala.	W	58-13	5	5	31	4	4	0	1	1	0	0	0	0	0
11/25/2023	at Florida	W	24-15	3	2	10	1	1	0	1	1	0	0	0	0	1
	Totals 44 of 49 (89.	8%)	49	44	261	32	20	12	12	13	2	0	0	0	2

Opponents Inside Florida St. Red-Zone

- pp - m - m - m	IIISIAC I IOIIAA								_		_					
				Times	Times	lotai		Rush			1			core in		
Date	Opponent		Score	In RZ	Scored	Pts	TDs	TDs	TDs	Made	FGA	Down	Int	Fumb	Half	Game
09/03/2023	LSU	W	45-24	5	3	17	2	2	0	1	1	2	0	0	0	0
09/09/2023	Southern Miss.	W	66-13	2	2	10	1	1	0	1	1	0	0	0	0	0
09/16/2023	Boston College	W	31-29	4	3	16	2	2	0	1	1	1	0	0	0	0
09/23/2023	Clemson	W	31-24	6	4	24	3	2	1	1	2	1	0	0	0	0
10/07/2023	Virginia Tech	W	39-17	2	2	10	1	1	0	1	1	0	0	0	0	0
10/14/2023	Syracuse	W	41-3	2	1	3	0	0	0	1	2	0	0	0	0	0
10/21/2023	Duke	W	38-20	2	1	3	0	0	0	1	1	1	0	0	0	0
10/28/2023	Wake Forest	W	41-16	3	3	16	2	2	0	1	1	0	0	0	0	0
11/04/2023	Pittsburgh	W	24-7	1	1	7	1	0	1	0	0	0	0	0	0	0
11/11/2023	Miami (FL)	W	27-20	2	2	10	1	0	1	1	1	0	0	0	0	0
11/18/2023	North Ala.	W	58-13	3	2	13	2	0	2	0	1	0	0	0	0	0
11/25/2023	Florida	W	24-15	3	3	13	1	1	0	2	2	0	0	0	0	0
	Totals 27 of 3	5 (7	7.1%)	35	27	142	16	11	5	11	14	5	0	0	0	0



2023-24 Florida St. Football By Quarter Statistics All games

3rd-Down Conversions

Date	Opponent		Score	Over	all	1st	Qtr	2nd	Qtr	3rd	Qtr	4th	Qtr	Overt	:ime
09/03/2023	vs LSU	W	45-24	9-14	64.3	2-3	66.7	4-6	66.7	1-3	33.3	2-2	100.0	0-0	0.0
09/09/2023	Southern Miss.	W	66-13	4-12	33.3	1-6	16.7	2-4	50.0	1-1	100.0	0-1	0.0	0-0	0.0
09/16/2023	at Boston College	W	31-29	1-8	12.5	0-2	0.0	0-1	0.0	0-1	0.0	1-4	25.0	0-0	0.0
09/23/2023	at Clemson	Wot1	31-24	4-13	30.8	1-3	33.3	2-3	66.7	0-3	0.0	1-4	25.0	0-0	0.0
10/07/2023	Virginia Tech	W	39-17	5-12	41.7	5-5	100.0	0-2	0.0	0-3	0.0	0-2	0.0	0-0	0.0
10/14/2023	Syracuse	W	41-3	9-17	52.9	2-4	50.0	2-5	40.0	3-5	60.0	2-3	66.7	0-0	0.0
10/21/2023	Duke	W	38-20	7-13	53.8	3-5	60.0	0-3	0.0	2-3	66.7	2-2	100.0	0-0	0.0
10/28/2023	at Wake Forest	W	41-16	7-14	50.0	3-6	50.0	1-2	50.0	1-3	33.3	2-3	66.7	0-0	0.0
11/04/2023	at Pittsburgh	W	24-7	5-14	35.7	1-4	25.0	3-6	50.0	1-2	50.0	0-2	0.0	0-0	0.0
11/11/2023	Miami (FL)	W	27-20	3-12	25.0	3-4	75.0	0-3	0.0	0-2	0.0	0-3	0.0	0-0	0.0
11/18/2023	North Ala.	W	58-13	4-11	36.4	0-2	0.0	0-2	0.0	3-5	60.0	1-2	50.0	0-0	0.0
11/25/2023	at Florida	W	24-15	4-13	30.8	0-1	0.0	1-4	25.0	1-3	33.3	2-5	40.0	0-0	0.0
	Florida St.			62-153	40.5	21-45	46.7	15-41	36.6	13-34	38.2	13-33	39.4	0-0	0.0
	Opponents			49-172	28.5	14-40	35.0	10-45	22.2	12-39	30.8	13-47	27.7	0-1	0.0

4th-Down Conversions

Date	Opponent		Score	Ove	rall	1s	t Qtr	2n	d Qtr	3rc	d Qtr	4th	Qtr	Overtime
09/03/2023	vs LSU	W	45-24	1-1	100.0	0-0	0.0	0-0	0.0	1-1	100.0	0-0	0.0	0-0 0.0
09/09/2023	Southern Miss.	W	66-13	4-5	80.0	3-4	75.0	1-1	100.0	0-0	0.0	0-0	0.0	0-0 0.0
09/16/2023	at Boston College	W	31-29	1-1	100.0	1-1	100.0	0-0	0.0	0-0	0.0	0-0	0.0	0.0
09/23/2023	at Clemson	Wot1	31-24	1-2	50.0	0-0	0.0	1-1	100.0	0-0	0.0	0-1	0.0	0.0
10/07/2023	Virginia Tech	W	39-17	1-1	100.0	0-0	0.0	0-0	0.0	1-1	100.0	0-0	0.0	0.0
10/14/2023	Syracuse	W	41-3	0-2	0.0	0-0	0.0	0-2	0.0	0-0	0.0	0-0	0.0	0.0
10/21/2023	Duke	W	38-20	0-2	0.0	0-2	0.0	0-0	0.0	0-0	0.0	0-0	0.0	0.0
10/28/2023	at Wake Forest	W	41-16	0-0	0.0	0-0	0.0	0-0	0.0	0-0	0.0	0-0	0.0	0.0
11/04/2023	at Pittsburgh	W	24-7	0-1	0.0	0-1	0.0	0-0	0.0	0-0	0.0	0-0	0.0	0.0
11/11/2023	Miami (FL)	W	27-20	0-0	0.0	0-0	0.0	0-0	0.0	0-0	0.0	0-0	0.0	0.0
11/18/2023	North Ala.	W	58-13	0-2	0.0	0-0	0.0	0-0	0.0	0-1	0.0	0-1	0.0	0.0
11/25/2023	at Florida	W	24-15	1-1	100.0	0-0	0.0	0-0	0.0	0-0	0.0	1-1	100.0	0-0 0.0
	Florida St.					4-8	50.0	2-4	50.0	2-3	66.7	1-3	33.3	0.0 0.0
	Opponents				48.0	3-5	60.0	4-5	80.0	1-3	33.3	4-11	36.4	0-1 0.0

Time of Possession

Date	Opponent		Score	Overall	1st Qtr	2nd Qtr	3rd Qtr	4th Qtr	Overtime
09/03/2023	vs LSU	W	45-24	35:23	05:28	10:20	09:26	10:09	00:00
09/09/2023	Southern Miss.	W	66-13	32:33	12:29	08:34	01:08	10:22	00:00
09/16/2023	at Boston College	W	31-29	26:10	04:54	06:58	05:18	09:00	00:00
09/23/2023	at Clemson	Wot1	31-24	25:24	03:51	10:07	06:15	05:11	00:00
10/07/2023	Virginia Tech	W	39-17	28:44	11:01	04:13	06:04	07:26	00:00
10/14/2023	Syracuse	W	41-3	27:01	05:27	08:02	07:31	06:01	00:00
10/21/2023	Duke	W	38-20	30:48	11:12	05:04	02:05	12:27	00:00
10/28/2023	at Wake Forest	W	41-16	30:36	09:19	06:23	05:15	09:39	00:00
11/04/2023	at Pittsburgh	W	24-7	34:54	09:07	09:57	07:07	08:43	00:00
11/11/2023	Miami (FL)	W	27-20	30:40	06:41	08:34	06:50	08:35	00:00
11/18/2023	North Ala.	W	58-13	28:18	04:12	08:39	08:13	07:14	00:00





2023-24 Florida St. Football By Quarter Statistics All games

Page 2/2 as of Nov 26, 2023

Date	Opponent		Score	Overall	1st Qtr	2nd Qtr	3rd Qtr	4th Qtr	Overtime
11/25/2023	at Florida	W	24-15	25:08	01:23	07:55	05:30	10:20	00:00
	Florida St.		Total	355:39	85:04	94:46	70:42	105:07	00:00
			Avg.	29:38	07:05	07:54	05:53	08:46	00:00
	Opponents		Total	364:21	66:11	113:59	88:56	95:15	00:00
			Avg.	30:22	05:31	09:30	07:25	07:56	00:00



2023-24 Florida St. Football Passing Game-by-Game All games

Page 1/1 as of Nov 26, 2023

#5 Deuce Spann	Comp	Att	Int	Pct	Yards	TD	Long	Sacked	Effic.
LSU	1	1	0	100.0	17	0	17	0-0	242.8
Totals	1	1	0	100.0	17	0	17	0-0	242.8

#11 Brock Glenn	Comp	Att	Int	Pct	Yards	TD	Long	Sacked	Effic.
North Ala.	2	3	0	66.7	35	0	28	0-0	164.7
Florida	0	1	0	0.0	0	0	0	0-0	0.0
Totals	2	4	0	50.0	35	0	28	0-0	123.5

#13 Jordan Travis	Comp	Att	Int	Pct	Yards	TD	Long	Sacked	Effic.
LSU	23	31	1	74.2	342	4	44	0-0	203.0
Southern Miss.	15	29	0	51.7	175	2	34	1-2	125.2
Boston College	15	24	0	62.5	223	2	44	0-0	168.1
Clemson	21	37	0	56.8	289	2	41	2-9	140.2
Virginia Tech	18	24	0	75.0	170	2	30	2-16	162.0
Syracuse	23	37	0	62.2	284	1	58	2-18	135.6
Duke	27	36	1	75.0	268	2	30	1-2	150.3
Wake Forest	22	35	0	62.9	359	3	80	1-12	177.3
Pittsburgh	22	36	0	61.1	360	1	63	2-25	154.3
Miami (FL)	19	31	0	61.3	265	1	62	3-39	143.7
North Ala.	2	4	0	50.0	21	0	18	0-0	94.1
Totals	207	324	2	63.9	2756	20	80	14-123	154.5

#18 Tate Rodemaker	Comp	Att	Int	Pct	Yards	TD	Long	Sacked	Effic.
Southern Miss.	3	3	0	100.0	73	2	42	0-0	524.4
Virginia Tech	0	1	0	0.0	0	0	0	0-0	0.0
Syracuse	2	2	0	100.0	60	1	44	0-0	517.0
Wake Forest	1	1	0	100.0	23	0	23	0-0	293.2
Pittsburgh	1	1	0	100.0	3	0	3	0-0	125.2
North Ala.	13	23	0	56.5	217	2	49	2-8	164.5
Florida	12	25	0	48.0	134	0	29	3-26	93.0
Totals	32	56	0	57.1	510	5	49	5-34	163.1





2023-24 Florida St. Football Rushing/Receiving Game-by-Game All games

Page 1/1 as of Nov 26, 2023

Rushing

Player	No-Yds/TD	LSU	USM	ВС	CU	VT	SU	DU	WF	UP	UM	UNA	UF
Trey Benson	138-838/14	12-47/0	9-79/3	12-38/1	7-25/0	11-200/2	14-74/0	10-26/0	10-55/1	12-97/1	16-80/2	6-22/1	19-95/3
Jordan Travis	73-176/7	7-38/1	6-20/0	4-38/0	62/1	10-25/0	75/2	10-62/1	7-29/1	715/1	830/0	1-16/0	DNP
Lawrance Toafili	59-345/3	6-20/0	4-41/0	7-24/0	2-0/0	6-50/1	7-93/1	3-23/0	1-9/0	8-23/0	6-9/0	4-30/1	5-23/0
Rodney Hill	47-181/1	5-29/0	5-31/0	5-42/0	3-1/0	6-13/0	DNP	6-30/1	5-11/0	6-5/0	-	6-19/0	DNP
Caziah Holmes	21-156/2	-	4-63/1	-	-	-	2-11/0	3-11/0	4-19/0	4-28/0	-	4-24/1	-
Tate Rodemaker	918/0	-	-	=	DNP	-	-	DNP	1-6/0	-	DNP	3-2/0	526/0
CJ Campbell Jr.	7-117/1	-	3-20/0	-	-	-	1-19/0	DNP	DNP	DNP	-	3-78/1	-
Samuel Singleton Jr.	6-52/0	DNP	DNP	DNP	DNP	DNP	DNP	DNP	DNP	DNP	DNP	6-52/0	DNP
Brock Glenn	6-37/1	DNP	2-32/0	DNP	DNP	DNP	DNP	DNP	DNP	DNP	DNP	4-5/1	-
Jaheim Bell	4-2/1	1-4/1	-	-	22/0	-	1-0/0	-	-	-	-	-	-
Deuce Spann	3-17/0	1-1/0	1-15/0	-	DNP	DNP	1-1/0	-	-	DNP	-	-	-
AJ Duffy	3-5/0	DNP	3-5/0	DNP	DNP	DNP	DNP	DNP	DNP	DNP	DNP	DNP	DNP
Keon Coleman	1-2/0	-	-	1-2/0	-	-	-	-	-	DNP	-	-	-
DJ Lundy	1-1/1	-	-	1-1/1	-	-	-	-	-	-	-	-	-

Receiving

Receiving													
Player	No-Yds/TD	LSU	USM	ВС	CU	VT	SU	DU	WF	UP	UM	UNA	UF
Keon Coleman	46-639/11	9-122/3	3-48/1	-	5-86/2	3-22/0	9-140/1	2-54/0	7-66/2	DNP	4-24/1	3-53/1	1-24/0
Johnny Wilson	39-596/2	7-104/0	-	4-105/0	5-94/0	4-54/2	DNP	5-58/0	DNP	DNP	5-82/0	3-35/0	6-64/0
Jaheim Bell	39-503/2	2-49/1	-	5-76/1	3-26/0	-	4-87/0	8-53/0	4-51/0	5-23/0	3-41/0	2-59/0	3-38/0
Lawrance Toafili	21-186/1	2-49/0	3-6/0	2-20/0	3-15/0	1-2/0	1-11/0	4-40/1	1-5/0	-	-	4-38/0	-
Kyle Morlock	19-255/0	2-10/0	1-29/0	-	2-18/0	4-30/0	1-2/0	1-22/0	2-45/0	4-80/0	1-11/0	1-8/0	-
Trey Benson	18-212/1	1-7/0	1-20/0	1-1/0	3-50/0	3-15/0	1-6/0	22/0	4-100/1	-	1-17/0	-	12/0
Ja'Khi Douglas	12-230/0	DNP	DNP	DNP	DNP	-	-	-	2-36/0	6-115/0	3-69/0	-	1-10/0
Markeston Douglas	11-136/2	-	1-42/1	-	-	1-9/0	2-5/0	2-18/0	-	3-41/1	2-21/0	-	-
Darion Williamson	7-89/1	-	2-22/1	1-12/0	-	-	2-23/0	-	1-23/0	1-9/0	DNP	DNP	DNP
Destyn Hill	6-87/0	-	1-18/0	-	-	1-30/0	3-10/0	DNP	DNP	1-29/0	-	-	DNP
Rodney Hill	5-83/0	-	-	1-5/0	-	1-8/0	DNP	-	1-23/0	2-47/0	-	-	DNP
Hykeem Williams	4-71/1	-	1-9/0	-	-	-	1-44/1	2-18/0	DNP	DNP	DNP	DNP	DNP
Caziah Holmes	4-56/2	-	-	-	-	-	1-16/0	1-7/1	-	-	-	2-33/1	-
Winston Wright Jr.	4-36/0	1-18/0	3-18/0	-	-	-	DNP	DNP	DNP	DNP	DNP	DNP	DNP
Vandrevius Jacobs	3-60/1	DNP	1-13/1	DNP	DNP	DNP	DNP	DNP	DNP	1-19/0	-	1-28/0	DNP
Kentron Poitier	2-52/0	-	DNP	DNP	DNP	-	-	-	1-33/0	-	-	1-19/0	-
Deuce Spann	1-23/0	-	1-23/0	-	DNP	DNP	-	-	-	DNP	-	-	-
Preston Daniel	1-4/1	-	-	1-4/1	-	-	-	-	-	-	-	-	-



2023-24 Florida St. Football Total Tackles Game-by-Game All games

Total Tackles

Player	S-A	Total	LSU	USM	ВС	CU	VT	SU	DU	WF	UP	UM	UNA	UF
Kalen DeLoach	31-32	63	1-2	1-1	3-2	5-2	2-7	3-2	3-3	4-4	3-1	5-5	DNP	1-3
Tatum Bethune	32-30	62	3-6	1-0	5-2	4-3	1-0	1-2	3-3	3-5	1-1	3-3	3-2	4-3
DJ Lundy	15-37	52	2-1	0-2	2-2	1-3	0-5	3-3	1-1	1-4	2-3	2-5	0-3	1-5
Shyheim Brown	20-24	44	1-3	-	1-0	3-5	2-2	6-1	1-2	4-0	0-1	1-3	-	1-7
Renardo Green	32-11	43	4-0	_	3-2	7-0	2-0	1-0	1-1	3-0	2-4	3-2	2-2	4-0
Akeem Dent	22-15	37	1-4	1-0	DNP	DNP	3-1	-	3-2	4-1	3-4	1-0	0-2	6-1
Fentrell Cypress II	25-11	36	3-1	-	3-1	4-1	3-2	3-0	3-1	-	3-3	0-1	1-0	2-1
Patrick Payton	22-13	35	2-2	-	2-0	3-0	2-4	1-0	1-0	4-0	-	1-1	3-4	3-2
Jared Verse	18-17	35	1-1	0-1	2-2	3-1	2-1	0-1	1-4	3-1	1-1	2-1	-	3-3
Braden Fiske	12-22	34	0-2	0-1	1-2	2-4	2-2	-	3-2	0-3	1-0	0-2	2-0	1-4
Joshua Farmer	10-21	31	1-2	1-0	2-2	1-4	1-2	2-0	-	0-1	0-1	0-3	1-2	1-4
Kevin Knowles II	13-15	28	1-1	1-0	5-0	2-6	1-2	1-2	1-2	0-1	1-1	-	DNP	-
Jarrian Jones	16-8	24	4-1	1-0	3-0	1-0	2-1	1-1	0-1	0-2	DNP	0-1	3-0	1-1
Byron Turner Jr.	9-12	21	1-0	0-2	DNP	1-1	0-1	1-2	1-1	4-2	0-1	0-1	1-1	-
Gilber Edmond	7-14	21	0-1	-	1-1	0-1	1-1	1-1		1-3	2-1	0-2	1-1	0-2
Azareye'h Thomas	14-6	20	2-2	-	1-1	2-2	1-0	1-0	0-1	_	1-0	2-0	2-0	2-0
Fabien Lovett	9-11	20		0-1	1-1	0-1	1-0	-	3-1	1-0	0-1	1-4	1-0	1-2
Omar Graham Jr.	9-11	20	0-1	0-2	2-1	1-1	1-0	2-0	0-1	1-1	1-3	-	1-1	-
Malcolm Ray	5-13	18	0-1	0-3	-	2-1	0-2	1-2	-	0-2	-	1-1	0-1	1-0
Greedy Vance Jr.	10-5	15	2-0	-	5-0	0-2	1-1	0-1	1-1	-	1-0	-	-	-
Conrad Hussey	8-7	15	-	1-1	-	-	1-2	2-1	1-2	-	1-0	1-1	-	1-0
Blake Nichelson	3-11	14	-	1-4	-	-	0-1	0-1	0-1	0-2	0-1	-	2-1	-
Dennis Briggs Jr.	3-10	13	1-1	1-2	0-3	0-2	-	0-1	DNP	DNP	DNP	DNP	1-1	-
Daniel Lyons	6-5	11	-	0-1	1-0	-	-	1-0	-	3-1	0-1	-	1-2	-
Dante Anderson	4-3	7	-	1-0	DNP	DNP	DNP	0-2	DNP	1-1	DNP	DNP	2-0	DNP
Ashlynd Barker	6-0	6	-	1-0	-	-	-	1-0	-	-	1-0	1-0	2-0	-
CJ Campbell Jr.	3-3	6	1-0	-	-	1-1	1-1	0-1	DNP	DNP	DNP	-	-	-
Justin Cryer	2-4	6	-	0-1	-	DNP	-	1-2	-	-	0-1	-	1-0	-
AJ Cottrill	3-2	5	-	2-0	-	-	-	0-1	0-1	1-0	-	-	-	-
Donny Hiebert	3-2	5	-	1-0	-	-	-	-	0-1	1-0	0-1	-	1-0	-
KJ Sampson	1-3	4	DNP	0-2	DNP	DNP	DNP	1-1	DNP	-	DNP	DNP	-	DNP
Ja'Bril Rawls	2-1	3	DNP	1-0	DNP	1-1	DNP							
DeMarco Ward	1-2	3	DNP	1-2	DNP	-	DNP							
Quindarrius Jones	2-0	2	-	2-0	DNP	DNP	-	-	DNP	-	-	DNP	-	-
Jackson West	2-0	2	DNP	DNP	-	-	-	-	-	-	-	1-0	1-0	-
K.J. Kirkland	1-1	2	-	1-1	DNP	DNP	-	DNP	DNP	DNP	DNP	DNP	-	DNP
Jaden Jones	0-2	2	DNP	0-2	DNP	DNP	DNP	-	DNP	-	DNP	DNP	-	DNP
Keon Coleman	1-0	1	1-0	-	-	-	-	-	-	-	DNP	-	-	-
Edwin Joseph	1-0	1	-	1-0	DNP	-	DNP	-	DNP	DNP	DNP	DNP	DNP	DNP
Caziah Holmes	1-0	1	1-0	-	-	-	-	-	-	-	-	-	-	-
Liam McCormick	1-0	1	DNP	1-0	DNP	-	DNP							
Dylan Brown	1-0	1	DNP	1-0	DNP									
Darion Williamson	0-1	1	-	-	-	0-1	-	-	-	-	-	DNP	DNP	DNP
Jaden Floyd	0-1	1	DNP	0-1	DNP	:	DNP	DNP						
Brian Courtney	0-1	1	-	-	-	-	-	0-1	-	-	-	-	-	-
Ayobami Tifase	0-1	1	DNP	-	DNP	DNP	DNP	0-1	DNP	DNP	DNP	DNP	-	DNP
Malakai Menzer	0-1	1	-	0-1	-	-	-	-	-	-	-	-	-	-
Grant Fielder	0-1	1	DNP	0-1	DNP									





2023-24 Florida St. Football Sacks Game-by-Game All games

Page 1/1 **as of Nov 26, 2023**

Player	UA-A	Total	LSU	USM	ВС	CU	VT	SU	DU	WF	UP	UM	UNA	UF
Jared Verse	6-2	7	-	0.5-1	-	-	2-13	-	-	2-14	-	-	-	2.5-14
Kalen DeLoach	5-4	7	0.5-1	1-10	0.5-7	1-15	-	0.5-2	-	0.5-1	1-11	2-15	DNP	-
Patrick Payton	5-0	5	-	-	-	1-5	-	-	-	2-7	-	-	-	2-7
Joshua Farmer	4-2	5	1-7	-	-	1-2	-	1-9	-	0.5-1	-	-	1-1	0.5-7
Braden Fiske	2-2	3	-	-	-	-	-	-	-	-	1-6	-	1-4	1-10
DJ Lundy	1-2	2	1-13	-	0.5-5	-	-	-	-	-	-	-	0.5-2	-
Shyheim Brown	1-2	2	0.5-1	-	-	-	-	1.5-9	-	-	-	-	-	-
Dennis Briggs Jr.	1-1	1.5	1-4	0.5-2	-	-	-	-	DNP	DNP	DNP	DNP	-	-
Jarrian Jones	1-0	1	-	-	-	-	-	-	-	-	DNP	-	1-13	-
Gilber Edmond	1-0	1	-	-	-	-	-	-	-	-	-	-	1-15	-
Ashlynd Barker	1-0	1	-	-	-	-	-	-	-	-	1-4	-	-	-
Byron Turner Jr.	1-0	1	-	-	DNP	-	-	-	-	1-6	-	-	-	-
Akeem Dent	0-1	0.5	-	-	DNP	DNP	-	-	-	-	-	-	0.5-2	-
Renardo Green	0-1	0.5	-	-	0.5-4	-	-	-	-	-	-	-	-	-
Azareye'h Thomas	0-1	0.5	-	-	0.5-7	-	-	-	-	-	-	-	-	-





2023-24 Florida St. Football Tackles For Loss Game-by-Game All games

Page 1/1 **as of Nov 26, 2023**

Player	UA-A	Total	LSU	USM	ВС	CU	VT	SU	DU	WF	UP	UM	UNA	UF
Patrick Payton	11-1	11.5	-	-	2.0-8	1.0-5	1.5-3	-	-	3.0-10	-	-	2.0-2	2.0-7
Kalen DeLoach	7-7	10.5	0.5-1	1.5-11	1.5-8	1.0-15	-	0.5-2	0.5-1	2.0-3	1.0-11	2.0-15	DNP	-
Jared Verse	7-5	9.5	-	0.5-1	1.5-5	0.5-2	2.0-13	-	-	2.0-14	-	-	-	3.0-14
Joshua Farmer	5-3	6.5	1.0-7	-	-	1.5-3	1.0-2	1.0-9	-	0.5-1	-	-	1.0-1	0.5-7
Jarrian Jones	5-0	5.0	-	-	1.0-1	-	-	-	-	-	DNP	-	3.0-16	1.0-5
Tatum Bethune	4-2	5.0	-	-	1.0-1	-	-	1.0-4	1.0-1	-	-	1.0-5	-	1.0-6
DJ Lundy	2-6	5.0	1.5-15	-	0.5-5	-	-	-	-	0.5-0	-	1.0-1	0.5-2	1.0-2
Braden Fiske	3-3	4.5	-	-	-	0.5-0	-	-	-	-	1.0-6	-	2.0-6	1.0-10
Azareye'h Thomas	3-1	3.5	-	-	1.5-8	-	-	1.0-1	-	-	-	-	1.0-2	-
Fabien Lovett	3-0	3.0	-	-	-	-	-	-	2.0-7	-	-	-	-	1.0-1
Renardo Green	2-1	2.5	-	-	0.5-4	1.0-2	-	-	-	-	-	1.0-2	-	-
Byron Turner Jr.	2-0	2.0	-	-	DNP	-	-	1.0-2	-	1.0-6	-	-	-	-
Akeem Dent	1-2	2.0	-	-	DNP	DNP	-	-	0.5-2	-	-	1.0-1	0.5-2	-
Shyheim Brown	1-2	2.0	0.5-1	-	-	-	-	1.5-9	-	-	-	-	-	-
Dennis Briggs Jr.	1-1	1.5	1.0-4	0.5-2	-	-	-	-	DNP	DNP	DNP	DNP	-	-
Gilber Edmond	1-1	1.5	0.5-3	-	-	-	-	-	-	-	-	-	1.0-15	-
Malcolm Ray	1-1	1.5	-	0.5-2	-	-	-	-	-	-	-	1.0-3	-	-
Fentrell Cypress II	0-3	1.5	-	-	0.5-1	-	0.5-1	-	-	-	-	-	-	0.5-4
Quindarrius Jones	1-0	1.0	-	1.0-3	DNP	DNP	-	-	DNP	-	-	DNP	-	-
Ashlynd Barker	1-0	1.0	-	-	-	-	-	-	-	-	1.0-4	-	-	-
Omar Graham Jr.	1-0	1.0	-	-	-	-	-	-	-	1.0-1	-	-	-	-
Kevin Knowles II	0-1	0.5	-	-	-	0.5-1	-	-	-	-	-	-	DNP	-



2023-24 Florida St. Football Fumbles Game-by-Game All games

Fumbles

Player	No-Lost	LSU	USM	ВС	CU	VT	SU	DU	WF	UP	UM	UNA	UF
Jordan Travis	6-1	-	1-0	1-1	-	-	2-0	1-0	1-0	-	-	-	DNP
Keon Coleman	2-0	-	-	1-0	-	-	-	-	-	DNP	1-0	-	-
Ja'Khi Douglas	1-0	DNP	DNP	DNP	DNP	-	-	-	-	1-0	-	-	-
Lawrance Toafili	1-1	-	-	-	-	-	-	-	-	1-1	-	-	-
Brock Glenn	1-0	DNP	-	DNP	1-0	-							

Fumbles Forced

Player	Number	LSU	USM	ВС	CU	VT	SU	DU	WF	UP	UM	UNA	UF
Akeem Dent	2	-	-	DNP	DNP	1	-	-	-	-	-	-	1
Kalen DeLoach	2	-	-	-	1	-	-	-	-	1	-	DNP	-
Conrad Hussey	2	-	-	-	-	1	-	-	-	1	-	-	-
Jared Verse	1	-	-	-	-	-	-	-	-	-	-	-	1
Jarrian Jones	1	-	-	-	-	-	-	-	-	DNP	-	1	-
Patrick Payton	1	-	-	-	-	1	-	-	-	-	-	-	-
Gilber Edmond	1	-	-	-	-	-	-	-	-	-	-	1	-
Fentrell Cypress II	1	-	-	-	-	-	-	-	-	1	-	-	-
Joshua Farmer	1	-	-	-	-	-	1	-	-	-	-	-	-

Fumbles Recovered

Player	Number	LSU	USM	вс	CU	VT	SU	DU	WF	UP	UM	UNA	UF
Kalen DeLoach	1	-	-	-	1	-	-	-	-	-	-	DNP	-
Jared Verse	1	-	-	-	-	-	1	-	-	-	-	-	-
Jarrian Jones	1	-	-	-	-	-	-	-	-	DNP	-	1	-
Conrad Hussey	1	-	-	-	-	1	-	-	-	-	-	-	-
Azareye'h Thomas	1	1	-	-	-	-	-	-	-	-	-	-	-
Fentrell Cypress II	1	-	-	-	-	-	-	-	-	1	-	-	-
Shyheim Brown	1	-	-	-	-	-	-	-	-	1	-	-	-



2023-24 Florida St. Football Returns Game-by-Game All games

Punt Returns

Player	No-Yds	LSU	USM	ВС	CU	VT	SU	DU	WF	UP	UM	UNA	UF
Keon Coleman	25-300	-	3-21	24	1-9	2-33	6-107	3-8	3-24	DNP	3-62	1-6	1-34
Lawrance Toafili	1-0	-	-	-	1-0	-	-	-	-	-	-	-	-
Ja'Khi Douglas	12	DNP	DNP	DNP	DNP	-	-	-	-	12	-	-	-

Kick Returns

Player	No-Yds	LSU	USM	ВС	CU	VT	SU	DU	WF	UP	UM	UNA	UF
Deuce Spann	6-222	-	1-17	-	DNP	DNP	-	1-99	2-68	DNP	1-21	-	1-17
Winston Wright Jr.	3-74	-	2-49	1-25	-	-	DNP	DNP	DNP	DNP	DNP	DNP	DNP
Rodney Hill	2-42	-	-	-	-	-	DNP	2-42	-	-	-	-	DNP
Preston Daniel	1-14	-	-	1-14	-	-	-	-	-	-	-	-	-

Interceptions Returns

micer ceptions in													
Player	No-Yds	LSU	USM	ВС	CU	VT	SU	DU	WF	UP	UM	UNA	UF
Jarrian Jones	3-32	-	1-30	-	-	-	-	-	-	DNP	1-0	1-2	-
Greedy Vance Jr.	1-13	-	-	-	-	-	1-13	-	-	-	-	-	-
Kalen DeLoach	1-6	-	-	-	-	-	-	-	-	-	-	DNP	1-6
Conrad Hussey	1-2	-	-	-	-	-	-	-	-	1-2	-	-	-
Renardo Green	1-0	1-0	-	-	-	-	-	-	-	-	-	-	-
DJ Lundy	1-0	-	-	1-0	-	-	-	-	-	-	-	-	-
Shyheim Brown	1-0	-	-	-	-	-	-	1-0	-	-	-	-	-

Fumble Returns

Player	No-Yds	LSU	USM	ВС	CU	VT	SU	DU	WF	UP	UM	UNA	UF
Kalen DeLoach	1-56	-	-	-	1-56	-	-	-	-	-	-	DNP	-
Jared Verse	1-11	-	-	-	-	-	1-11	-	-	-	-	-	-
Jarrian Jones	1-3	-	-	-	-	-	-	-	-	DNP	-	1-3	-
Conrad Hussey	1-0	-	-	-	-	1-0	-	-	-	-	-	-	-
Azareye'h Thomas	1-0	1-0	-	-	-	-	-	-	-	-	-	-	-
Fentrell Cypress II	1-0	-	-	-	-	-	-	-	-	1-0	-	-	-
Shyheim Brown	1-0	-	-	-	-	-	-	-	-	1-0	-	-	-



2023-24 Florida St. Football All-Purpose Yards Game-by-Game All games

Page 1/1 **as of Nov 26, 2023**

Player	Total	LSU	USM	ВС	CU	VT	SU	DU	WF	UP	UM	UNA	UF
Trey Benson	1050	54	99	39	75	215	80	24	155	97	97	22	93
Keon Coleman	941	122	69	-2	95	55	247	62	90	DNP	86	59	58
Johnny Wilson	596	104	-	105	94	54	DNP	58	DNP	DNP	82	35	64
Lawrance Toafili	531	69	47	44	15	52	104	63	14	23	9	68	23
Jaheim Bell	505	53	-	76	24	-	87	53	51	23	41	59	38
Rodney Hill	306	29	31	47	1	21	DNP	72	34	52	-	19	DNP
Deuce Spann	262	1	55	-	DNP	DNP	1	99	68	DNP	21	-	17
Kyle Morlock	255	10	29	-	18	30	2	22	45	80	11	8	-
Ja'Khi Douglas	228	DNP	DNP	DNP	DNP	-	-	-	36	113	69	-	10
Caziah Holmes	212	-	63	-	-	-	27	18	19	28	-	57	-
Jordan Travis	176	38	20	38	-2	25	-5	62	29	-15	-30	16	DNP
Markeston Douglas	136	-	42	-	-	9	5	18	-	41	21	-	-
CJ Campbell Jr.	117	-	20	-	-	-	19	DNP	DNP	DNP	-	78	-
Winston Wright Jr.	110	18	67	25	-	-	DNP	DNP	DNP	DNP	DNP	DNP	DNP
Darion Williamson	89	-	22	12	-	-	23	-	23	9	DNP	DNP	DNP
Destyn Hill	87	-	18	-	-	30	10	DNP	DNP	29	-	-	DNP
Hykeem Williams	71	-	9	-	-	-	44	18	DNP	DNP	DNP	DNP	DNP
Vandrevius Jacobs	60	DNP	13	DNP	DNP	DNP	DNP	DNP	DNP	19	-	28	DNP
Samuel Singleton Jr.	52	DNP	DNP	DNP	DNP	DNP	DNP	DNP	DNP	DNP	DNP	52	DNP
Kentron Poitier	52	-	DNP	DNP	DNP	-	-	-	33	-	-	19	-
Brock Glenn	37	DNP	32	DNP	DNP	DNP	DNP	DNP	DNP	DNP	DNP	5	-
Jarrian Jones	32	-	30	-	-	-	-	-	-	DNP	-	2	-
Preston Daniel	18	-	-	18	-	-	-	-	-	-	-	-	-
Greedy Vance Jr.	13	-	-	-	-	-	13	-	-	-	-	-	-
Kalen DeLoach	6	-	-	-	-	-	-	-	-	-	-	DNP	6
AJ Duffy	5	DNP	5	DNP	DNP	DNP	DNP	DNP	DNP	DNP	DNP	DNP	DNP
Conrad Hussey	2	-	-	-	-	-	-	-	-	2	-	-	-
DJ Lundy	1	-	-	1	-	-	-	-	-	-	-	-	-
Tate Rodemaker	-18	-	-	-	DNP	-	-	DNP	6	-	DNP	2	-26

