

Access Wallbox Cabinet System



Contents

Cabinet System

ALLBOX

	Introduction		1	
	Features & benefits		2	
	Part number configuration		3	
		1		
	Standard Cabinet		4	
	Accessories Standard Options		5	
	Accessories		6-7	
COOPER B-Line	Power distribution		8	



Introduction

The ultimate Networking, Data and Telecoms Cabinet

This unique cabinet innovation has been specifically designed to bring unrivalled advantages to wallbox cabinets and will offer a number of benefits to ultimately reduce the total cost of ownership.

Access Wallbox development

Developed for today's front office environment the Access Wallbox range was designed to incorporate impact resistant moulded (SMC) top and bottom panels for improved aesthetics. Compared with a conventional wall box this feature has the added benefit that the top and bottom panels can be easily cut and modified to fit over existing cabling ducting/equipment without the need to touch up exposed metal surfaces.

Designed with ease of use in mind the range also has user friendly quick release hinged side panels and doors for quick and easy removal during installation and maintenance. Security to the cabinet is maintained via a single point key lock on the door.

All cabinets can be supplied with a choice of standard or vented side panels as well as plain steel or glazed doors. The vented side panels offer the option of fitting fan kits providing enhanced thermal management through forced cooling.

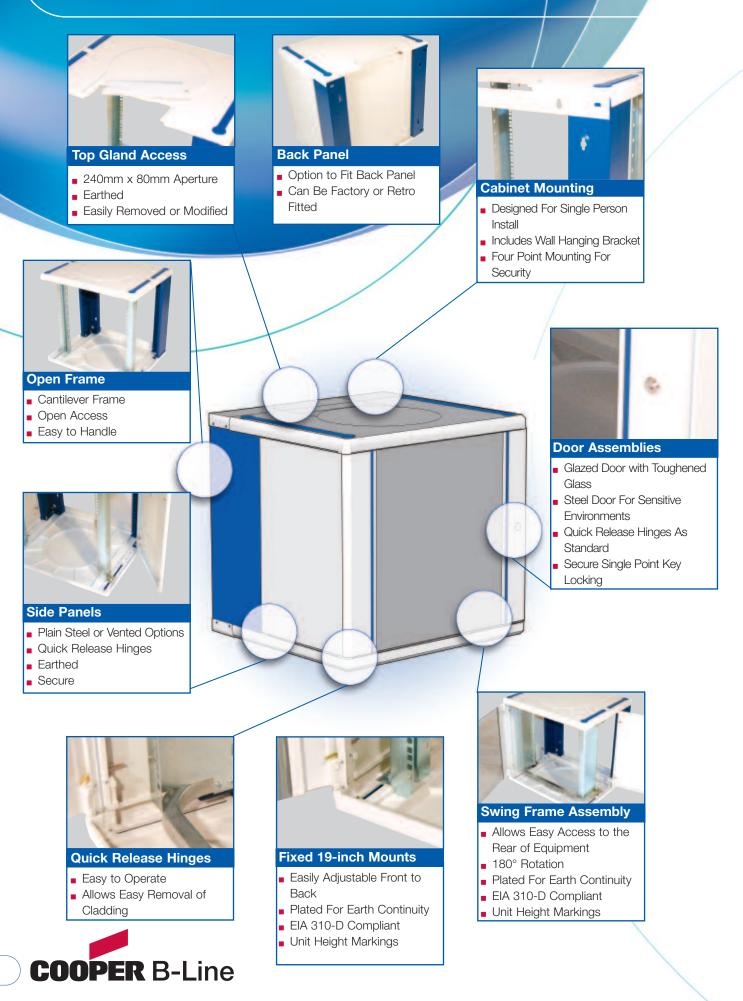
Just like the Access Cabinet the Access Wallbox is based on an open frame design removing the need for conventional corner posts. This feature provides the option to configure the cabinet with either fixed adjustable 19-inch mounting angles or a 19inch swing frame (not available on the 6U version) which offers the benefit of full access to the rear of the equipment thanks to it's ability to rotate a full 180 degrees.

Design features

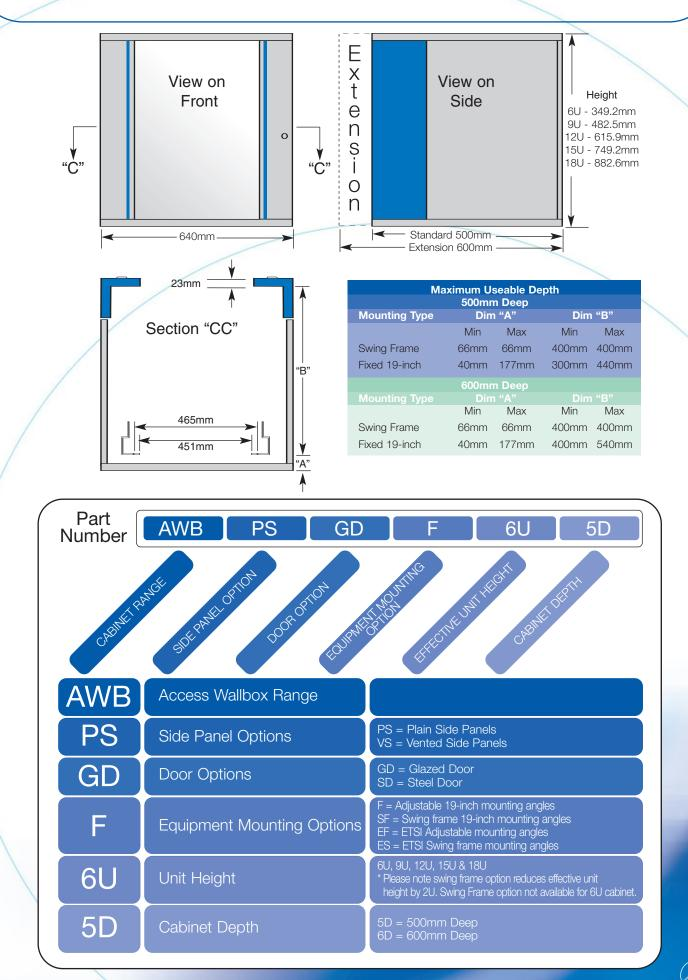
- Stylish design.
- Open frame architecture.
- Configurable options.
- User friendly features.
- Retrofit-able over existing installations.
- Floor/underdesk mounting.
- Single person installation.
- Supplied flat packed or assembled.
- Available in 5 height and 2 depth options.



Features & Benefits



Part Number Configuration



Standard Cabinets

Standard Cabinet	<u> </u>					
Wallbox Configuration	Plain Panels	Vented Panels	Glass Door	Steel Door	Unit Height	Depth
500mm deep options						
AWB-PS-GD-F-6U-5D	•		•		6U	500mm
AWB-PS-GD-F-9U-5D	•		•		9U	500mm
AWB-PS-GD-F-12U-5D	•		•		12U	500mm
AWB-PS-GD-F-15U-5D	•		•		15U	500mm
AWB-PS-GD-F-18U-5D	•		•		18U	500mm
AWB-VS-GD-F-6U-5D		•	•		6U	500mm
AWB-VS-GD-F-9U-5D		•	•		9U	500mm
AWB-VS-GD-F-12U-5D		•	•		12U	500mm
AWB-VS-GD-F-15U-5D		•	•		15U	500mm
AWB-VS-GD-F-18U-5D		•	•		18U	500mm
AWB-PS-SD-F-6U-5D	•			•	6U	500mm
AWB-PS-SD-F-9U-5D	•			•	9U	500mm
AWB-PS-SD-F-12U-5D	•			•	12U	500mm
AWB-PS-SD-F-15U-5D	•			•	15U	500mm
AWB-PS-SD-F-18U-5D	•			•	18U	500mm
AWB-VS-SD-F-6U-5D		•		•	6U	500mm
AWB-VS-SD-F-9U-5D		•		•	9U	500mm
AWB-VS-SD-F-12U-5D		•		•	12U	500mm
AWB-VS-SD-F-15U-5D		•		•	15U	500mm
AWB-VS-SD-F-18U-5D		•		•	18U	500mm
600mm deep options						
AWB-PS-GD-F-6U-6D	•		•		6U	600mm
AWB-PS-GD-F-9U-6D	•		•		90	600mm
AWB-PS-GD-F-12U-6D	•		•		12U	600mm
AWB-PS-GD-F-15U-6D	•		•		15U	600mm
AWB-PS-GD-F-18U-6D	•		•		18U	600mm
AWB-VS-GD-F-6U-6D		•	•		6U	600mm
AWB-VS-GD-F-9U-6D		•	•		90	600mm
AWB-VS-GD-F-12U-6D		•	•		12U	600mm
AWB-VS-GD-F-15U-6D		•	•		15U	600mm
AWB-VS-GD-F-18U-6D		•	•		18U	600mm
AWB-PS-SD-F-6U-6D	•			•	6U	600mm
AWB-PS-SD-F-9U-6D	•			•	9U	600mm
AWB-PS-SD-F-12U-6D	•			•	12U	600mm
AWB-PS-SD-F-15U-6D	•			•	15U	600mm
AWB-PS-SD-F-18U-6D	•			•	18U	600mm
AWB-VS-SD-F-6U-6D		•		•	6U	600mm
AWB-VS-SD-F-9U-6D		•		•	9U	600mm
AWB-VS-SD-F-12U-6D		•		•	12U	600mm
AWB-VS-SD-F-15U-6D		•		•	15U	600mm
AWB-VS-SD-F-18U-6D		•		•	18U	600mm

Swing Frame Cabinets are available in all of the above configurations. For Swingframe Code replace 'F' with 'SF'



Accessories Standard Options

Access Wall Box

IP Rating	IP20
Weight Loading	
 Fixed 19-Inch (Wall Mounted) Swing Frame 19-Inch (Wall Mounted) Fixed 19-Inch (Floor Mounted) 	20kg 15kg 30kg
Finish	
PanelsFrame And Trims	Light Grey NCS 1502-Y Blue NCS 4550-R90B
 Plated Components 	Zinc Plate & Trivalent Passivate BS EN 12329:2000



Access Wallbox Rear Panel	
Description	Part Number
6U Access Wallbox Rear Panel	AWBRP6
9U Access Wallbox Rear Panel	AWBRP9
12U Access Wallbox Rear Panel	AWBRP12
15U Access Wallbox Rear Panel	AWBRP15
18U Access Wallbox Rear Panel	AWBRP18

Access Wallbox Floor Mounting Plinth

- For small network or under desk installations
- The plinth bolts securely onto an Access Wallbox
- The plinth assembly can be fitted on castors or jacking feet

Description	Part Number
Access wallbox plinth - 500mm deep	AWBPLINTH-5
Access wallbox plinth - 600mm deep	AWBPLINTH-6
Access wallbox plinth castors	ECC
Access wallbox plinth jacking feet	AWBJFK


Access Wallbox Side Panel Fan Kit

Comprises of	F:
00111010000	•

 1 x Fan 1 x Finger Guard 1 x Flying Lead 	 1 x Set of Fixings
Description	Part Number
Access Wallbox Fan Kit - 220/230v A/C	FFK23
Access Wallbox Fan Kit - 110/115v A/C	FFK11
Front Panel Fixings	
Description	Part Number
Pan head, posidrive,M6 screws/washers 50 sets	FPFP



wallbox rear panels



floor mounting plinth



floor mounting plinth



fan kit (2 kits shown)

Accessories



19" front panel



chassis runners



cantilever shelves



cable entry brush strip



internal light

6



19" Front Panels

Material and finish: Satin anodised aluminium or Painted Steel in either Light Grey NCS 1502-Y or Black RAL 9005

Part Number		
Grey	Black	
PPS1	PPS1B	
PPS2	PPS2B	
PPS3	PPS3B	
PPS6	PPS6B	
	Grey PPS1 PPS2 PPS3	

Chassis Supports

- Designed to span between fixed 19-inch mounts and enclosure rear
- Requires that mounting angles are set 380mm from the rear return on 500mm deep enclosure
- Requires that mounting angles are set 480mm from the rear return on 600mm deep enclosure
- Load rating 35kg (Uniformly Distributed)
 1U High
 Includes fixing kit
 Description
 Part Number

Access Wallbox Chassis Runner - 500mm Deep Cabinet Access Wallbox Chassis Runner - 600mm Deep Cabinet

AWBCR5D AWBCR6D

Cantilever Shelves

Fit to front face of 19" mounting angles, with angles set at standard 19" width. Ideal for modems, hubs or other networking equipment.

- Made from 1.5mm mild steel. Light grey or black finish
- Load rating 35kg (Uniformly Distributed)

Height 'U'	Depth	Part Number
1	190mm	MS19
2	400mm	MS40
3	400mm	MS403
1	190mm	MS19B
2	400mm	MS40B
3	400mm	MS403B
	1 2 3 1 2	1 190mm 2 400mm 3 400mm 1 190mm 2 400mm

Cable Entry Brush Strip

Description	Part Number
1U Cable Entry Panel - Grey	BSP1U
1U Cable Entry Panel - Black	BSP1UB

Magnetic Internal Lighting Unit

A compact internal fluorescent cabinet light with on/off switch and socket for additional equipment. Can be either mounted using the built in magnetic strip or screw fixed to standard 35mm DIN rail. 2.5mm² connectors for incoming power cable (not supplied) Available with various socket styles (see below)

Description	Part Number
Light with UK socket	KL02510
Light with German socket	KL02500
Light with French socket	KL02501
Light with Swiss socket	KL02502
Light with USA socket	KL02505

Cable Management Panels		17.1
Description	Part Number	1/2
Jumper ring panel 1U	JRP1_60D	K
Jumper ring panel 2U	JRP2_60D	

Standard Cable Tidies

- Manufactured from Halogen Free Nylon and finished in Mid Grey
- Fits directly to 19" panel mounts
- Single hole fixing
- Multiple mounting positions
- Hinged gate clip action
- Approximate overall dimensions

Description	Size	Part Number
Cable tidy - small	80mm x 40 x 26mm	CTS
Cable tidy - large	120mm x 60mm x 28mm	CTL

Flexible Cable Tidies

- Manufactured from Halogen Free Nylon and finished in Mid Grey
- Similar to CTS and CTL but allows the hoop to be opened fully.
- Fits directly to 19" panel mounts
- Single hole fixing
- Multiple mounting positions
- Approximate overall dimensions

Description	Size	Part Number
Flexible cable tidy - Size 1	62mm x 42mm x 22mm	CGCT1
Flexible cable tidy - Size 2	82mm x 42mm x 22mm	CGCT2
Flexible cable tidy - Size 3	75mm x 75mm x 22mm	CGCT3
Flexible cable tidy - Size 4	122mm x 62mm x 22mm	CGCT4

Access Wallbox Earth Kit


- AWBEK comprises of earth leads and fixings to earth bond the cabinet
- AWBEB comprises of earth bar and bar fixings to allow active equipment or patching to be easily bonded to the buildings main earth

Description	Part Number
Access Wallbox Earth Kit	AWBEK
Access Wallbox Horizontal Earth Bar Assembly	AWBEB
Earth Bar Clamps – Pack of 20	EBL20

Unit Height Labels

Self adhesive 'U' height numbering strip which simply fixes to the front face of the 19" panel mounts.

Description	Part Number
Pairs of height labels, 1-47 - Top to Bottom	AUHL
Pairs of height labels, 1-47 - Bottom to Top	AUHLR
Pairs of height labels, 1-47 - Bottom to Top	AUHLR



cable management panels



plastic cable tidy







unit height labels

Accessories **Power Distribution**



5 way horizontal



7 Way horizontal





PDU switch



Mounting brackets

Horizontal Power Management

Horizontal Mounting PDU's are fitted either to the front, rear or both 19" mounting rails **Benefits**

- Suitable for horizontal applications
 Integral 19" mounting brackets
- Robust all aluminium housing 3 metre input lead terminated with a BS1363 plug fused at 13A
- 2U of rack space is required for horizontal units when fitted to the front 19" mountings

Shrouded switch

Unit overall rating 13A, 250V

Description	Part Number
4 Way BS1363 Horizontal Mounting PDU - Switched 13 AMP	PSH04DC21SN3DB
5 Way BS1363 Horizontal Mounting PDU - Switched 13 AMP	PSH05DC21SN3DB
6 Way BS1363 Horizontal Mounting PDU - Switched 13 AMP	PSH06DC21SN3DB
4 Way BS1363 Horizontal Mounting PDU with sockets at 45 degrees - Switched 13 AMP	PSH04DR21SN3DB
5 Way BS1363 Horizontal Mounting PDU with sockets at 45 degrees - Switched 13 AMP	PSH05DR21SN3DB
4 Way BS1363 Horizontal Mounting PDU - Switched 13 AMP with 10KA surge protector	PSH04DC21SF3DB
5 Way BS1363 Horizontal Mounting PDU - Switched 13 AMP with 10KA surge protector	PSH05DC21SF3DB
6 Way BS1363 Horizontal Mounting PDU - Switched 13 AMP with 10KA surge protector	PSH06DC21SF3DB
4 Way IEC320 Horizontal Mounting PDU - Non switched 13 AMP	PSH04IC21SN3DB
6 Way IEC320 Horizontal Mounting PDU - Non switched 13 AMP	PSH06IC21SN3DB
8 Way IEC320 Horizontal Mounting PDU - Non switched 13 AMP	PSH08IC21SN3DB

Please note that the standard PDU's above have a switched input with a cable length of 3m. If you have any PDU requirements in addition to the ones shown above, please contact our Customer Services team who will be happy to arrange a quotation.

Access Wallbox PDU Mounting Brackets

- Pair of 2U high brackets with fixings.
- Mount to inside rear of cabinet to provide a 2U x 19" mounting facility of horizontally mounted 19" PDUs.

Description

Access Wallbox PDU Mounting Brackets





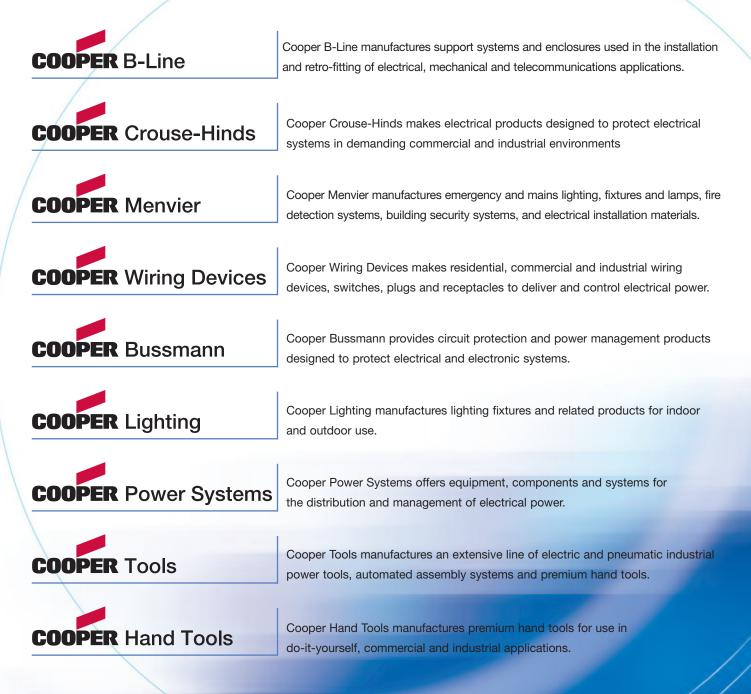
COOPER Industries Worldwide

Today, Cooper manufactures thousands of products through its seven electrical products divisions, which generate over 80 percent of annual revenues, and two tool divisions, which produce power tool and hand tool lines. Headquartered in Houston, Texas, Cooper has annual revenues in excess of \$4.0 billion and employs over 28,000 people operating in more than 100 manufacturing facilities around the world.

Cooper is a leader in the global electrical products marketplace. They manufacture thousands of well-known products that are used around the world all day, every day.

Cooper's electrical products businesses offer one of the largest and most valued portfolios serving construction, industrial, residential, utilities, telecommunications and consumer markets.

Additionally, Cooper provides key products for power distribution markets and is a leader in the European lighting and security business. Cooper's hand tools are used by tradesmen the world over, and Cooper's power tools offer strength and reliability to automotive, aerospace and industrial manufacturers.



market sectors in receipt of our

enclosures

Banking/Finance

Industry

Communications

Telecoms

Broadcast

Retail

Air Traffic Control

Computer Networking

Transportation

Local Distributor



Cooper B-Line Limited Walrow, Highbridge, Somerset TA9 4AQ England Tel: +44 (0) 1278 783371 Fax: +44 (0) 1278 789037 Website: www.cooperbline.co.uk Multilingual site: www.cooperbline.net

willsher&quick



AWBCAT06

FM 23684