


HPE ProLiant ML10 Generation9 (Gen9)

HPE ProLiant ML10 Gen9, delivers a full featured single-socket tower server with the right features at a competitive price, easy to use and maintain for growing small businesses and remote branch offices.



Front View (details for 4LFF)

- 1 Media Bay
- 3 USB 2.0 connectors
- 5 Ambient temperature sensor

2 Hard drive bays

NOTE: To install HDD, must:


- a. Power down the server.
- b. Remove all power.
- c. Disconnect each power cord from the power source.
- d. Remove the access panel.
- e. Remove the tower bezel.



- f. Remove the EMI shield.
- 4 Drive cage

NOTE: To install HDD, must:

- a. Power down the server.
- b. Remove all power.
- c. Disconnect each power cord from the power source.
- d. Remove the access panel.
- e. Remove the tower bezel.
- f. Remove the EMI shield.



Rear View

- 1 Power Supply
- 3 Slot 1, PCle3 x 8 (8,4,1)

- 2 Kensington security slot
- 4 Slot 2, PCle3 x 16 (16, 8, 4, 1)

NOTE: For more information on the expansion slot specifications, see PCle expansion slot definitions.

5 Slot 3, PCle3 x 4 (4,1)

NOTE: For more information on the expansion slot specifications, see PCIe expansion slot definitions.


- 7 NIC connector
- 9 Display ports

NOTE: For more information on the expansion slot specifications, see PCle expansion slot definitions.

6 Slot 4, PCle3 x 4 (1)

NOTE: For more information on the expansion slot specifications, see PCle expansion slot definitions.

8 USB 3.0 connector



Internal View

- 1 System fan connector
- 3 Front LEDs and power button module connector
- 5 24-pin power supply connector
- 7 SATA connector 2
- 9 Optical drive connector
- 11 SATA connector 4
- 13 Heatsink fan connector
- 15 TPM connector
- 17 Slot 4, PCle3 x 4 (1)

- 2 Internal USB 2.0 connector
- 4 Processor
- 6 SATA connector 1
- 8 SATA connector 3
- 10 Front USB connector
- 12 SATA connector 5
- 14 Ambient temperature sensor connector
- 16 System battery
- 18 Slot 3, PCle3 x 4 (4,1)

NOTE: For more information on the expansion slot specifications, see PCIe expansion slot definitions.

19 Slot 2, PCle3 x 16 (16,8,4,1)

NOTE: For more information on the expansion slot specifications, see PCle expansion slot definitions.

21 4-pin power connector

NOTE: For more information on the expansion slot specifications, see PCIe expansion slot definitions.

20 Slot 1, PCle3 x 8 (8,4,1)

NOTE: For more information on the expansion slot specifications, see PCle expansion slot definitions.

22 DIMM slots

NOTE: For more information regarding Intel Xeon processors, please see the following http://www.intel.com/xeon.

Processor

One of the following depending on model

| | Model | CPU frequency | Cores | L3 Cache | Power | DDR4 Hz |
|---|-----------|------------------|-------|----------|-------|---------|
| ١ | G4400 | 3.3GHz | 2 | 3MB | 54W | 2133 |
| | E3-1225v5 | 3.3GHz | 4 | 8MB | 80W | 2133 |

Cache Memory

8MB (1x8MB) Level 3 cache

One of the

NOTE: For Quad-core Intel Xeon processors.

following depending on

3MB (1 x 3MB) Level 3 Cache

model

NOTE: For Dual-core Intel Pentium® Core™ i3 processors.

Chipset

Intel® C236 Chipset

NOTE: For more information regarding Intel® chipsets, please see the following

URL: http://www.intel.com/products/server/chipsets/

On System

Intel® Active Management Technology (Intel® AMT 11.0)

Management Chipset **NOTE:** The server supports the Intel Standard Manageability when the Intel Pentium or Core i3 processor is installed. The server supports Intel AMT when the Intel Xeon processor is installed

in the system.

NOTE: For more information, visit: http://www.intel.com/technology/platform-

technology/intel-amt

Memory

Type:

DDR4 Unbuffered (UDIMM)

DIMM Slots Available 4 4 DIMMs (2 Channels/ 2 DIMMs per channel)

Maximum Capacity 64GB (4 x 16GB UDIMM @2133MHz)

(UDIMM)

NOTE: For information regarding HPE Server Memory

visit: http://www.hp.com/products/memory.

Memory

Protection

ECC

Network Controller Intel® Ethernet Connection I219-LM

Expansion Slots

| Expansion Technology | | Bus | Connector | Bus | Form Factor | Notes |
|----------------------|----------|-------|-----------|--------|-------------------------|-------|
| Slots# | | Width | Width | Number | | |
| 4 | PCIe 3.0 | x1 | x4 | | Full Height/half length | |
| 3 | PCIe 3.0 | x4 | x4 | | Full Height/half length | |
| 2 | PCIe 3.0 | x8 | x16 | | Full Height/half length | |
| 1 | PCIe 3.0 | x8 | x8 | | Full Height/half length | |

NOTE: Bus Width indicates the number of physical electrical lanes running to the connector.

Storage Controller Entry Models

Intel RST SATA RAID

depending on

model

One of the following $\,$ Performance Models $\,$ Intel RST SATA RAID $\,$

Internal Storage

Devices

One of the following depending on

model

Optical Drives Optional SATA 9.5mm DVD-ROM Optical Drive

Optional SATA 9.5mm DVD RW Optical Drive

NOTE: When install ODD, HDD can support up to 5 drives.

NOTE: To install ODD, must purchase HPE ML10 Gen9 Slim ODD

Enablement Kit (#836742-B21).

Hard Drives

1x1TB HPE LFF SATA HDD included in Performance Model

Hard Drive Bays

4 LFF Non-hot plug SATA 3.5" drives

Up to 6 LFF Non-hot plug SATA 3.5" drives

NOTE: HPE ML10 Gen9 HDD Cable Screw Kit (#841425-B21) is required if install the 5th drive. If the 6th drive is required, must purchase HPE ML10

Drive Enablement Kit (#836739-B21).

Maximum Internal

CAPACITY

CONFIGURATION

Storage

Non Hot Plug LFF SATA

24TB

6 x 4TB

One of the following depending on model

Power Supply

depending on

model

300W Multi-Output Power Supply

One of the following NOTE: HPE Entry-Level Power Supplies provide lower-cost options for customers trying to balance their need for enterprise class efficiency and reliability while maintaining lowest possible hardware costs. All Entry-Level power supply options have been designed specifically for HPE ProLiant Gen9 Essential Series servers.

> Power Specification and Technical Content for supported power supplies can be found at: http://www8.hp.com/h20195/v2/GetHTML.aspx?docname=c04111541.

Required Cabling

Server Power Cords

The ProLiant ML10 Gen9 server is a tower server that ships standard with below power cords:

AMS: US

AP: AU/UK/India/Taiwan/Thailand

Japan: JP CN: CN

EMEA: EU/UK

If customers require additional local power cords, they can check the power cord matrix for the appropriate country specific SKU.

System Fans

Non-redundant

Redundant

1P model

One (1) Non-redundant system

fan

One of the following depending on model

Interfaces

Display Port 2 (rear)

Network RJ-45 (Ethernet) 1 (rear) USB 3.0 4 (4 rear)

USB 2.0 3 (2 front, 1 internal)

Operating

Microsoft Windows Server

Systems and

Red Hat Enterprise Linux (RHEL) Virtualization <u>SUSE Linux Enterprise Server (SLES)</u>

Software Support for

ProLiant

Servers

NOTE: For more information on HPE's Certified and Supported ProLiant Servers for OS and Virtualization Software and latest listing of software drivers available for your server, please visit our Support Matrix

at: http://www.hp.com/go/ossupport and our driver download

page: http://h20566.www2.hpe.com/portal/site/hpsc?ac.admitted=1447391526103.125225703.1938120508.

Upgradeability

Up to 6LFF Non-hot plug SATA 3.5" drives

NOTE: HPE ML10 Gen9 HDD Cable Screw Kit (#841425-B21) is required if install the 5th drive. If the 6th drive is required, must purchase HPE ML10 Drive Enablement Kit (#836739-B21).

Optical Drive Bay

NOTE: When install ODDe, HDD can support up to 5 drives.

NOTE: To install ODD, must purchase HPE ML10 Gen9 Slim ODD Enablement Kit (#836742-

B21).

Industry Standard PCIe 3.0 Compliant

Compliance

PXE Support

Microsoft® Logo certifications

USB 2.0 /3.0 Support

Graphics

GPU Support (Xeon Only)

NOTE: Embedded GPU support for Xeon processor only.

Form Factor

Up to 6LFF Drive

One of the following depending on model

Security

Power-on password

Setup password Power switch security Administrator's password

TPM 1.2 **TPM 2.0**

NOTE: HPE Trusted Platform Module 2.0 Option (745823-B21) works with Gen9 servers with UEFI Mode not Legacy Mode. It is not compatible with HPE ProLiant Gen8 servers or earlier

generation variants. HPE Gen9 servers purchased earlier may need the latest firmware update to be compatible with the TPM 2.0 Option. The earlier HPE Trusted Platform Module Option (488069-B21) is the TPM 1.2 version, which is also available however TPM 2.0 has newer technology standards incorporated. The TPM 1.2 compatible server platforms include Gen8 and Gen9 servers. HPE server systems can have a TPM module (of any type) installed only once. It cannot be replaced with any other TPM module.

UEFI

Warranty

NOTE: Server Warranty includes 1-Year Parts, 1-Year Labor, 1-Year Onsite support with next business day response. Warranty repairs may be accomplished through the use of Customer Self Repair (CSR) parts. These parts fall into two categories: 1) Mandatory CSR parts are designed for easy replacement. A travel and labor charge will result when customers decline to replace a Mandatory CSR part; 2) Optional CSR parts are also designed for easy replacement but may involve added complexity. Customers may choose to have Hewlett Packard Enterprise replace Optional CSR parts at no charge. Additional information regarding worldwide limited warranty and technical support is available

at: http://h18004.www1.hp.com/products/servers/platforms/warranty/index.html.

Optional Features

One Config Simple SCE is a guided self-service tool to help sales and non-technical people provide customers with initial configurations in 3 to 5 minutes. You may then send the configuration on for configuration help, or use in your existing ordering processes. If you require "custom" rack configuration or configuration for products not available in SCE, please contact Hewlett Packard Enterprise Customer Business Center or an Authorized Partner for assistance. https://h22174.www2.hp.com/SimplifiedConfig/Index.

Service and Support

HPE Support Services

HPE Technology Services delivers confidence, reduces risk and helps customers realize agility and stability. Connect to Hewlett Packard Enterprise to help prevent problems and solve issues faster. HPE Support Services enable you to choose the right service level, length of coverage and response time as you purchase your new server, giving you full entitlement to the support for need for your IT and business.

Connect your devices

Unlock all of the benefits of your technology investment by connecting your products to Hewlett Packard Enterprise. Achieve up to 77%1 reduction in down time, near 100%2 diagnostic accuracy and a single consolidated view of your environment. By connecting, you will receive 24x7monitoring, pre-failure alerts, automatic call logging, and automatic parts dispatch. HPE Proactive Care Service and HPE Datacenter Care Service customers will also benefit from proactive activities to help prevent issues and increase optimization. All of these benefits are already available to you with your server storage and networking products, securely connected to Hewlett Packard Enterprise support. 1- IDC 2 - HP CSC reports 2014 - 2015

Recommended Support

Basic: HPE Foundation Care NBD, three-year Support Service

HPE Foundation Care Next Business Day connects you to Hewlett Packard Enterprise during business hours for assistance on resolving issues - This service features need based next business day hardware onsite response and software call back within two hours. In addition, Collaborative software support and provides troubleshooting assistance on industry leading software running on your HPE server. Simplify your support experience and make Hewlett Packard Enterprise your first call to help resolve hardware or software problems.

http://h20195.www2.hp.com/V2/GetDocument.aspx?docname=4AA4-8876ENW&cc=us&lc=en

Standard: HPE Foundation Care 24x7, three-year Support Service

HPE Foundation Care 24x7 gives you access to Hewlett Packard Enterprise 24 hours a day, seven days a week for assistance on resolving issues. This service includes need based Hardware onsite response within four hours. In addition, collaborative software support is included in this service that provides troubleshooting assistance on industry leading software running on your HPE server. Simplify your support experience and make Hewlett Packard Enterprise your first call to help resolve hardware or software problems.

http://h20195.www2.hp.com/V2/GetDocument.aspx?docname=4AA4-8876ENW&cc=us&lc=en

Optimized: HPE Foundation Care CTR, three-year Support Service

HPE Foundation Care Call-To-Repair Service connects you to Hewlett Packard Enterprise 24 hours a day, seven days a week for assistance on resolving issues -this includes our highest level commitment to repair hardware within six hours after opening your case and respond to software questions within two hours. Hewlett Packard Enterprise is the only leading manufacturer who makes this level of coverage available as a standard service offering for your most valuable servers. In addition, Collaborative software support is included and provides troubleshooting assistance on industry leading software running on your server. Simplify your support experience and make Hewlett Packard Enterprise your first call to help resolve hardware or software problems.

http://h20195.www2.hp.com/V2/GetDocument.aspx?docname=4AA4-8876ENW&cc=us&lc=en

Parts and Materials Hewlett Packard Enterprise will provide Hewlett Packard Enterprise-supported replacement parts and materials necessary to maintain the covered hardware product in operating condition, including parts and materials for available and recommended engineering improvements.

> Parts and components that have reached their maximum supported lifetime and/or the maximum usage limitations as set forth in the manufacturer's operating manual, product QuickSpecs, or the technical product data sheet will not be provided, repaired, or replaced as part of these services.

Service and Support

The defective media retention service feature option applies only to Disk or eligible SSD/Flash Drives replaced by Hewlett Packard Enterprise due to malfunction.

Related Services

HPE Server Hardware Installation

Provides for the basic hardware installation of Hewlett Packard Enterprise branded servers, storage devices and networking options to assist you in bringing your new hardware into operation in a timely and professional manner.

http://h20195.www2.hp.com/V2/GetPDF.aspx/5981-9356EN.pdf

HPE Installation and Startup Service

Provides for the installation and startup of Hewlett Packard Enterprise technology including BladeSystems, C-Class enclosure, HPE ProLiant c-Class and Integrity server blades, storage blades, SAN switch blades, HPE Virtual Connect modules (Ethernet and Fibre Channel), Ethernet network interconnects, and InfiniBand, as well as the installation of one supported operating system type (Windows® or Linux).

HPE Technology Services Support Credits

Offer flexible services and technical skills to meet your changing IT demands. With a menu of service that is tailored to suit your needs, you get additional resources and specialist skills to help you maintain peak performance of your IT. Offered as annual credits, you can plan your budgets while proactively responding to your dynamic business.

HPE Education Services

Keep your IT staff trained making sure they have the right skills to deliver on your business outcomes. Book on a class today and learn how to get the most from your technology investment. http://www.hpe.com/ww/learn

For more information: http://www.hpe.com/services

Pre-configured Models

- 1. Pre-configured models ship with the configurations below. Options can be selected from the Core or Additional options section of this QuickSpecs.
- 2. Not all models are available in all regions. Check with your local country Hewlett Packard Enterprise offices for availability.

| | Entry Models | Performance Models | |
|----------------------|--|--|--|
| [SKU Number] | 837826-xx1 | 837829-xx1 | |
| Model Name | HPE ProLiant ML10 Gen9 G4400 4GB-R Non-hot Plug 4LFF SATA 300W Entry Svr | HPE ProLiant ML10 Gen9 E3-1225 v5 8GB-R 1TB Non-hot Plug 4LFF SATA 300W Perf Svr | |
| Processor | Intel® Pentium® G4400 | Intel® Xeon® E3-1225v5 | |
| Number of Processors | 0 | ne | |
| Memory | 4GB (1x4GB UDIMMs, 2133 MHz) | 8GB (1x8GB UDIMMs, 2133 MHz) | |
| Network Controller | Intel® Ethernet Co | onnection I219-LM | |
| Storage Controller | Intel RST S | SATA RAID | |
| Hard Drive | None ship standard | 1 x 1TB | |
| Internal Storage | 4 LFF HDD Bays | s (Non Hot Plug) | |
| Optical Drive Bay | Optional Slim Optical Bay (SAT | A DVD-RW/ROM Optical Drive) | |
| Optical Drive | HPE Half-Height SATA DVD-RW/ROM Optical Drive | Optional Slim Optical Bay (SATA DVD- RW/ROM Optical Drive) | |
| PCI-Express Slots | 4 PCle | 3.0 slots | |
| Power Supply | 300W Multi-Out | put Power Supply | |
| Fans | 1 non hot plug, | 1 non hot plug, non-redundant | |
| Management | Intel Standard Management | Intel® Active Management Technology (Intel® AMT 11.0)" | |
| Form Factor | Towe | Tower (4U) | |
| Warranty | · | Server Warranty includes 1-Year Parts, 1-Year Labor, 1-Year Onsite support with next business day response | |

Country Code Key $\chi \chi 1 = B21$

 xx1 = B21 Worldwide

 xx1 = 001 US

 xx1 = 421 EU

 xx1 = 371 AP

 xx1 = 291 Japan

 xx1 = AA1 PRC

NOTE: Not all models are available in all regions. Check with your local country Hewlett Packard Enterprise offices for availability.

Core Options

NOTE: Some options may not be integrated at the factory. To ensure only valid configurations are ordered, Hewlett Packard Enterprise recommends the use of an HPE approved configurator. Contact your local sales representative for additional information.

| HPE Unique Options | HPE ML10 Gen9 Drive Enablement Kit NOTE: HPE ML10 Gen9 Drive Enablement Kit is required if install 6th HDD. | 836739-B21 |
|-----------------------|--|------------|
| | HPE ML10 Gen9 Slim ODD Enablement Kit NOTE: HPE ML10 Gen9 Slim ODD Enablement Kit is required if install ODD. | 836742-B21 |
| | HPE ML10 Gen9 HDD Cable Screw Kit NOTE: HPE ML10 Gen9 HDD Cable Screw Kit (#841425-B21) is required if | 841425-B21 |

install the 5th drive. If the 6th drive is required, must purchase HPE ML10 Drive Enablement Kit (#836739-B21).

Unbuffered DIMMs (UDIMMs)

HPE Memory

NOTE: For information regarding HPE Server Memory visit: http://www.hp.com/products/memory.

| HPE 4GB (1x4GB) Single Rank x8 DDR4-2133 CAS-15-15-15 Unbuffered Standard Memory Kit | 805667-B21 |
|---|------------|
| HPE 8GB (1x8GB) Dual Rank x8 DDR4-2133 CAS-15-15-15 Unbuffered Standard Memory Kit | 805669-B21 |
| HPE 16GB (1x16GB) Dual Rank x8 DDR4-2133 CAS-15-15-15 Unbuffered Standard Memory Kit | 805671-B21 |
| HPE 8GB (1x8GB) Single Rank x8 DDR4-2133 CAS-15-15-15 Unbuffered Standard Memory Kit | 819880-B21 |

HPE Optical Drives H

| HP 9.5mm SATA DVD-ROM JackBlack Gen9 Optical Drive | 726536-B21 |
|--|------------|
| HP 9.5mm SATA DVD-RW JackBlack G9 Optical Drive | 726537-B21 |
| HPE ML10 Gen9 Slim ODD Enablement Kit | 836742-B21 |

HPE Drives

NOTE: The components of a storage subsystem (e.g. the drive, the HBA/controller, firmware, and the server backplane) should operate at the same data transfer rate or the system bandwidth will be negotiated down to an acceptable level for all components.

NOTE: Hard drives have either a one year or three year warranty; refer to the specific hard drive QuickSpecs for details.

NOTE: HPE ML10 Gen9 HDD Cable Screw Kit (#841425-B21) is required if install the 5th drive.

NOTE: HPE ML10 Gen9 Drive Enablement Kit (#836739-B21) is required if install the 6th drive.

6G SATA Non-hot Plug LFF 7.2K (3.5-inch) Entry Drives

| HPE 500GB 6G SATA 7.2K rpm LFF (3.5in) Non-hot Plug Entry 512e 1yr Warranty Hard Drive | 843264-B21 |
|---|------------|
| HPE 1TB 6G SATA 7.2K rpm LFF (3.5in) Non-hot Plug Entry 512e 1yr Warranty Hard Drive | 843266-B21 |
| HPE 2TB 6G SATA 7.2K rpm LFF (3.5in) Non-hot Plug Entry 512e 1yr Warranty Hard Drive | 843268-B21 |
| HPE 3TB 6G SATA 7.2K rpm LFF (3.5in) Non-hot Plug Entry 512e 1yr Warranty Hard Drive | 843270-B21 |

6G SATA Non-hot Plug LFF 7.2K (3.5-inch) Standard Drives

HPE

Core Options

| | HP 1TB 6G SATA 7.2K rpm LFF (3.5in) Non-hot Plug Standard 1yr Warranty Hard Drive | 801882-B21 |
|------------|--|------------|
| | HP 2TB 6G SATA 7.2K rpm LFF (3.5in) Non-hot Plug Standard 1yr Warranty Hard Drive | 801884-B21 |
| | HP 3TB 6G SATA 7.2K rpm LFF (3.5in) Non-hot Plug Standard 1yr Warranty Hard Drive | 801886-B21 |
| | HP 4TB 6G SATA 7.2K rpm LFF (3.5in) Non-hot Plug Standard 1yr Warranty Hard Drive | 801888-B21 |
| | 6G SATA Non-hot Plug LFF 7.2k (3.5 inch) Midline Hard Drives | |
| | HP 3TB 6G SATA 7.2K rpm LFF (3.5-inch) Non-hot plug Midline 1yr Warranty Hard Drive | 628065-B21 |
| | HP 1TB 6G SATA 7.2K rpm LFF (3.5-inch) Non-hot plug Midline 1yr Warranty Hard Drive | 659337-B21 |
| | HP 2TB 6G SATA 7.2K rpm LFF (3.5-inch) Non-hot plug Midline 1yr Warranty Hard Drive | 659339-B21 |
| | HP 500GB 6G SATA 7.2K rpm LFF (3.5-inch) Non-hot plug Midline 1yr Warranty Hard Drive | 659341-B21 |
| | 6G SATA Non-hot Plug LFF 5.9K (3.5-inch) Entry Drives | |
| | HP 4TB 6G SATA 5.9K rpm LFF (3.5in) Non-hot Plug Entry 512e 1yr Warranty Hard Drive | 815635-B21 |
| | Hard Drive Kits | |
| | HPE ML10 Gen9 Drive Enablement Kit | 836739-B21 |
| | HPE ML10 Gen9 HDD Cable Screw Kit | 841425-B21 |
| Networking | 1 Gigabit Ethernet adapters | |
| | HP Ethernet 1Gb 4-port 331T Adapter | 647594-B21 |
| | HP Ethernet 1Gb 2-port 361T Adapter | 652497-B21 |
| | HP Ethernet 1Gb 2-port 332T Adapter | 615732-B21 |
| | | |

Additional Options

NOTE: Some options may not be integrated at the factory. To ensure only valid configurations are ordered, Hewlett Packard Enterprise recommends the use of an HPE approved configurator. Contact your local sales representative for additional information.

HPE Security

HP Trusted Platform Module 2.0 Kit

HP Trusted Platform Module Option

488069-B21

NOTE: HPE Trusted Platform Module 2.0 Option (745823-B21) works with Gen9 servers with UEFI Mode not Legacy Mode. It is not compatible with HPE ProLiant Gen8 servers or earlier generation variants. HPE Gen9 servers purchased earlier may need the latest firmware update to be compatible with the TPM 2.0 Option. The earlier HPE Trusted Platform Module Option (488069-B21) is the TPM 1.2 version, which is also available however TPM 2.0 has newer technology standards incorporated. The TPM 1.2 compatible server platforms include Gen8 and Gen9 servers. HPE server systems can have a TPM module (of any type) installed only once. It cannot be replaced with any other TPM module.

HPE Storage Controllers

HPE Host Bus Adapters

HP H241 12Gb 2-ports Ext Smart Host Bus Adapter

726911-B21

NOTE: Only require when install External Tape Drive.

HPE Tape Backup

NOTE: For the complete range of tape drives, autoloaders, libraries and media see: http://www.hp.com/go/tape. For hardware and software compatibility of HPE tape backup products see: http://www.hp.com/go/ebs.

NOTE: Limited to H241 when select Tape Drive.

Tape Drives

| HP StoreEver LTO-5 Ultrium 3280 SAS External Tape Drive | EH900B |
|---|--------|
| HP StoreEver LTO-5 Ultrium 3000 SAS External Tape Drive | EH958B |
| HP StoreEver LTO-6 Ultrium 6650 SAS External Tape Drive | EH964A |
| HP StoreEver LTO-6 Ultrium 6250 External Tape Drive | EH970A |

HPE USB and SD Options

| HP USB BFR with PVC Free US Keyboard/Mouse Kit | 631341-B21 |
|--|------------|
| THE OBB BER WITH FIVE FIELE OB REYDUCITATIONSE KIT | 031341-021 |
| HP USB BFR with PVC Free UK Keyboard/Mouse Kit | 631344-B21 |
| HP USB BFR with PVC Free FR Keyboard/Mouse Kit | 631346-B21 |
| HP USB BFR with PVC Free ES Keyboard/Mouse Kit | 631348-B21 |
| HP USB BFR with PVC Free DE Keyboard/Mouse Kit | 631358-B21 |
| HP USB BFR with PVC Free JP Keyboard/Mouse Kit | 631360-B21 |
| HP USB BFR with PVC Free IT Keyboard/Mouse Kit | 631362-B21 |
| HP USB BFR with PVC Free CN Keyboard/Mouse Kit | 631364-B21 |
| HP USB BFR with PVC Free AE Keyboard/Mouse Kit | 638212-B21 |
| HP USB BFR with PVC Free RU Keyboard/Mouse Kit | 638214-B21 |
| HP USB BFR with PVC Free SE Keyboard/Mouse Kit | 672097-103 |
| HP USB BFR with PVC Free CH Keyboard/Mouse Kit | 672097-113 |
| HP USB BFR with PVC Free PT Keyboard/Mouse Kit | 672097-133 |
| HP USB BFR with PVC Free TR Keyboard/Mouse Kit | 672097-143 |
| | |

Additional Options

| HP USB BFR with PVC Free CZ Keyboard/Mouse Kit | 672097-223 |
|---|------------|
| HP USB BFR with PVC Free FI Keyboard/Mouse Kit | 672097-353 |
| HP USB BFR with PVC Free AP-Intl Keyboard/Mouse Kit | 672097-373 |
| HP USB BFR with PVC Free Intl Keyboard/Mouse Kit | 672097-B33 |
| HP USB BFR with PVC Free IN Keyboard/Mouse Kit | 672097-D63 |
| HP USB BFR with PVC Free KR Keyboard/Mouse Kit | 672097-KD3 |
| | |

HPE Care Pack Services

| Foundation Care | |
|--|--------|
| HPE 3 year Foundation Care Next business day ML10 Gen9 Service | H1RN5E |
| HPE 3 year Foundation Care Next business day with DMR ML10 Gen9 Service | H1RN6E |
| HPE 3 year Foundation Care 24x7 ML10 Gen9 Service | H1RN7E |
| HPE 3 year Foundation Care 24x7 with DMR ML10 Gen9 Service | H1RN8E |
| HPE 3 year Foundation Care Call to Repair ML10 Gen9 Service | H1RN9E |
| HPE 3 year Foundation Care Call to Repair with DMR ML10 Gen9 Service | H1RP0E |
| HPE 3 year Foundation Care Next business day with CDMR ML10 Gen9 Service | H1RQ3E |
| HPE 3 year Foundation Care 24x7 with CDMR ML10 Gen9 Service | H1RQ4E |
| HPE 3 year Foundation Care Call to Repair with CDMR ML10 Gen9 Service | H1RQ5E |
| HPE 3 year Foundation Care Next business day ML10v2 Service | U2GU0E |
| HPE 3 year Foundation Care Next business day with DMR ML10v2 Service | U2GU1E |
| HPE 3 year Foundation Care Next business day with CDMR ML10v2 Service | U2GU2E |
| HPE 3 year Foundation Care 24x7 ML10v2 Service | U2GU3E |
| HPE 3 year Foundation Care 24x7 wDMR ML10v2 Service | U2GU4E |
| HPE 3 year Foundation Care 24x7 wCDMR ML10v2 Service | U2GU5E |
| Proactive Care | |
| HPE 3 year Proactive Care 24x7 ML10v2 Service | UOSC5E |

HPE 3 year Proactive Care 24x7 ML10v2 Service

Installation Services

HPE Install ProLiant ML110 Service U4444E

Memory

NOTE: Memory configurations listed do not apply to "Factory Integrated Models".

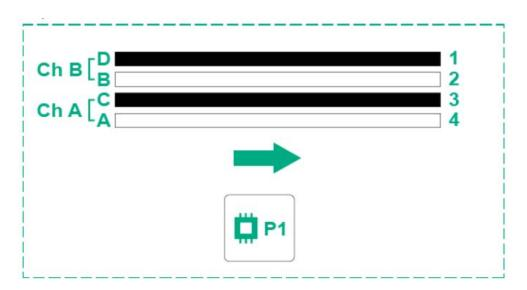
HPE Standard Memory

HPE Standard Memory is unique technology which is designed to work on 10/100 series Rack and Tower server. In Gen9 Server HPE Standard Memory has passed the Hewlett Packard Enterprise rigorous qualification and test processes. HPE Standard Memory is a certified Hewlett Packard Enterprise options and will provide a platform to allow future memory-related support enhancements through HPE Active Health System, System Insight Management and Insight Control management software.

DDR4 memory population guidelines

For detailed memory configuration rules and guidelines, please use the Online DDR4 Memory Configuration Tool: http://www.hp.com/go/ddr4memory-configurator.

Memory Population guidelines



General Memory Population Rules and Guidelines:

- . The HPE ProLiant ML10 Gen9 Server has four memory slots
- . There are two channels per server with two DIMM slots per channel
- . Memory channel consists of the two (2) DIMMs that are closest to the processor
- . Memory channel consists of the two (2) DIMMs that are furthest from the processor
- . Support for single/dual-rank 2133 MT/s ECC UDIMM (unbuffered DIMMS)
- . The server supports up to 64 GB ($4 \times 16\text{-GB}$) for Unbuffered DIMMs
- When only one processor is installed, install DIMMs in sequential alphabetic order: A, B, C, D.
- . No support for LRDIMMs; RDIMMs; Non-ECC UDIMMs
- . Do not install DIMMs if the processor is not installed
- . Populate DIMMs from heaviest load (double-rank) to lightest load (single-rank)
- DIMMs should be populated starting farthest from the processor on each channel.
- . Non-ECC DIMMs are not supported
- . Always use HPE qualified DIMMs

Intel Gen9 Supported Memory Bandwidth for HPE ProLiant Gen9 Intel® Xeon® E3-1200v5 Series Processor Family

Memory Bandwidth and Capacity

Memory

| [DIMM Type] | Unbuffered with ECC DIMMs (UDIMMs) | | | IMMs) | | |
|-----------------------------|------------------------------------|---------------------|---------------------|---------------------|--|--|
| DIMM Rank | Single Rank | Single Rank | Dual Rank | Dual Rank | | |
| DIMM Capacity | 4GB | 8GB | 8GB | 16GB | | |
| DIMM Native Speed (MT/s) | 2133 | 2133 | 2133 | 2133 | | |
| Voltage | Std Voltage 1.2V | Std Voltage 1.2V | Std Voltage 1.2V | Std Voltage 1.2V | | |
| SLOTS THAT CAN B | SLOTS THAT CAN BE POPULATED | | | | | |
| 4 slot servers | 4 | 4 | 4 | 4 | | |
| MAXIMUM CAPACIT | MAXIMUM CAPACITY (GB) | | | | | |
| | 16 | 32 | 32 | 64 | | |
| POPULATED DIMM SPEED (MT/s) | | | | | | |
| 1 DIMM Per Channel | 2133 | 2133 | 2133 | 2133 | | |
| 2 DIMM Per Channel | 2133 | 2133 | 2133 | 2133 | | |
| 3 DIMM Per Channel | | | | | | |

DIMM slot and configuration diagram

Standard memory replaced with optional memory (1 CPU model)

 \bullet When one processor is installed, install DIMMs in sequential alphabetic order: A, B, C, D ...

| | CPU1 | | CPU 2 | | |
|------|--------|------------------------|-----------|-----------------|--|
| | Slot # | population order | Slot # po | opulation order | |
| Ch B | 1 | D | 1 | D | |
| | 2 | В | 2 | В | |
| | - | • | | | |
| | | CPU1 | | CPU 2 | |
| | Slot # | CPU 1 population order | Slot # po | CPU 2 | |
| Ch A | Slot # | | Slot # po | | |

Memory Speed by Processor Model

| , | Processor Models | Supported Memory Speeds |
|---|------------------|-------------------------|
| | G4400, E3-1225v5 | 2133MHz |

Memory

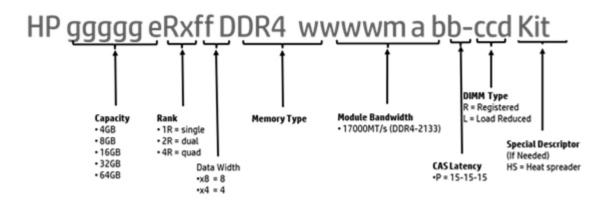
Standard and Maximum Memory Capacity (Preconfigured Models)

| Pre Configured Models | 1 | Optional Memory | Standard Memory Replaced with Optional Memory |
|-----------------------|-------------|----------------------|---|
| G4400 | 4GB (1x4GB) | 52GB (3x16GB, 1x4GB) | 64GB (4x16GB) |
| E3-1225v5 | 8GB (1x8GB) | 56GB (3x16GB, 1x8GB) | 64GB (4x16GB) |

DDR4 memory options part number decoder

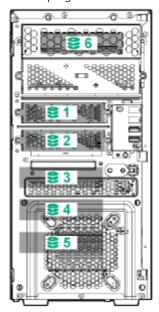
NOTE: Capacity references are rounded to the common gigabyte (GB) values.

- 2GB = 2,048MB
- 4GB = 4,096MB
- 8GB = 8,192MB
- 16GB = 16,384MB
- 32GB = 32,768MB
- 64GB = 65,536MB



Storage

Max 6 LFF non-hot-plug drive model



6

1-5 5 x LFF SATA Non-hot-plug Hard Drive Bays

NOTE: HPE ML10 Gen9 HDD Cable Screw Kit (#841425-B21) is required if install the 5th drive.

6 LFF SATA Non-hot plug Hard Drive Bay

NOTE: If requires the 6th drive, must purchase HPE ML10 Drive Enablement Kit (#836739-B21). **NOTE:** When install ODDe, HDD can support up to 5 drives.

NOTE: To install ODD, must purchase HPE ML10 Gen9 Slim ODD Enablement Kit (#836742-B21).

Maximum Storage Capacity -

Total (4 LFF Drive) 16TB Max (6 LFF Drive) 24TB

Technical Specifications

System Unit

Tower

14.47(H) x 6.89(W) x 15.79(D) in (36.76 x 17.5 x 40.13 cm)

Dimensions

Tower Weight

Minimum: 14.7lb(6.68kg)

Maximum: 24.29lb(11.04kg)

Input Requirements Range Line

100-120 VAC/200-240 VAC

Voltage

Rated Input

6 A/4 A

Current

Rated Input 50/60 Hz

Frequency

Rated Input 333W at 115 V AC input Power 333W at 230 V AC input

BTU Rating

Maximum

1133.33 at 115 VAC /1133.33 at 230 VAC

Power Supply Output

Rated Steady-

300 W (at 115 VAC)

State Power 300 W (at 230 VAC) Maximum Peak 300 W (at 115 VAC) Power 300 W (at 230 VAC)

System Inlet **Temperature** Standard

10° to 35°C (50° to 95°F) at sea level with an altitude derating Operating Support of 1.0°C per every 304.8 m (1.8°F per every 1000 ft) above sea level to a maximum of 3048 m (10,000 ft), no direct sustained sunlight. Maximum rate of change is 20°C/hr (36°F/hr). The upper limit and rate of change may be limited by the type and

number of options installed. System performance during standard operating support may be reduced if operating with a

fan fault or above 30°C (86°F).

Non-operating

-30C to 60C (-22F to 140F)

Relative Humidity Operating

Minimum to be the higher (more moisture) of -12°C (10.4°F) dew point or 8% relative humidity Maximum to be 24°C (75.2°F)

dew point or 90% relative humidity

Altitude

Non-operating Operating

5% to 95% 38.7C (101.7F), maximum wet bulb temperature An altitude derating of 1.0°C per 304.8 m (1.8°F per 1000 ft)

to 3048 m (10,000 ft) is applicable. No direct sunlight allowed. Maximum rate of change is 20°C per hour (36°F per hour). The upper limit and rate of change might be limited by the type and

number of options installed.

Non-operating

Acoustic Noise

Listed are the declared A-Weighted sound power levels (LWAd) and declared average bystander position A-Weighted sound pressure levels (LpAm) when the product is operating in a 23°C ambient environment. Noise emissions were measured in accordance with ISO 7779 (ECMA 74) and declared in accordance with ISO 9296 (ECMA 109).

Idle

L WAd 3.8 Bels L pAm 22 dBA

Operating

L WAd 3.8 Bels L pAm 22 dBA

Technical Specifications

NOTE: Configurations tested for LFF models include one (1) 1TB LFF SATA Midline HDD and Windows 2012 R2 64-bit.

NOTE: The Listed sound levels apply to standard shipping configurations.

Additional options may result in increased sound levels.

Emissions

FCC Rating Class B

Classification Normative CISPR 22; EN55022; EN55024; FCC CFR 47, Pt 15; ICES-003;

> Standards CNS13438; GB9254; K22;K24; EN 61000-3-2; EN 61000-3-3; EN

> > 60950-1; IEC 60950-1

NOTE: Product conformance to cited product specifications is based on sample (type) testing, evaluation, or assessment. This product or family of products is

eligible to bear the appropriate compliance logos and statements.

Intel RST SATA RAID

Storage protocol SATA

support

SAS/SATA peak 6 Gb/s

data transfer

rate

Number of 6 links

SAS/SATA links

SAS/SATA 6 connectors

connectivity

Expander No

support

Drives Up to 6 Internal Drives

supported (max)

RAID support 0, 1, 10, 5 SATA

Intel RST utility Software

management

Warranty Server warranty **HPE Secure** Not Supported

Encryption license

HPE SmartCache Not Supported

License

Intel® Ethernet **Connection 1219-**LM

Network Interface 10Base-T/100Base-TX/1000Base-TX

Compatibility

IEEE 802.3 10Base-T IEEE 802.3ab 1000Base-T

IEEE 802.3u 100Base-TX

Data Transfer Method

PCI Express, two lanes (x2)

Controller Intel® Ethernet Connection I219-LM

Network 10Base-T (Half-

Transfer Rate Duplex) 10 Mb/s per port, 40 Mb/s combined

Technical Specifications

10Base-T (Full-

Duplex) 20 Mb/s per port, 80 Mb/s combined

100Base-TX (Half-

Duplex) 100 Mb/s per port, 400 Mb/s combined

100Base-TX (Full-

Duplex) 200 Mb/s per port, 800 Mb/s combined

100Base-TX (Half-

Duplex) 1000Mb/s per port, 4000 Mb/s combined

100Base-TX (Full-

Duplex) 2000Mb/s per port, 8000 Mb/s combined

Connector RJ-45

Cable Support 10 Base-T Categories 3, 4 or 5 UTP; up to 328 ft (100 m)

10/100/1000 Base-TX Category 5 or higher UTP; up to 328 ft (100 m)

Environmentfriendly Products and Approach

End-of-life Management and Recycling Hewlett-Packard offers end-of-life Hewlett Packard Enterprise product return, trade-in, and recycling programs in many geographic areas. For trade-in information, please go to: http://www.hp.com/go/green. To recycle your product, please go to: http://www.hp.com/go/green or contact your nearest Hewlett Packard Enterprise sales office. Products returned to Hewlett Packard Enterprise will be recycled, recovered or disposed of in a responsible manner.

The EU WEEE directive (2002/95/EC) requires manufacturers to provide treatment information for each product type for use by treatment facilities. This information (product disassembly instructions) is posted on the Hewlett Packard Enterprise web site at: http://www.hp.com/go/green. These instructions may be used by recyclers and other WEEE treatment facilities as well as HPE OEM customers who integrate and re-sell Hewlett Packard Enterprise equipment.

Summary of Changes

| Date | Version History | Action | Description of Change |
|-------------|---------------------|---------|---|
| 31-Mar-2016 | From Version 1 to 2 | Added | Added new Security TMP option, |
| | | - | Security, Service and Support, and Pre-configured Models sections were revised. |
| | | Removed | Obsolete SKUs were removed from the QuickSpecs. |







Intel® and Xeon® are registered trademarks of Intel Corporation in the U.S. and other countries.

 $Microsoft°, Windows°, and Windows Server° are U.S. \ registered \ trademarks \ of the \ Microsoft \ group \ of \ companies.$

For hard drives, 1GB = 1 billion bytes. Actual formatted capacity is less

c04922941 - 15544 - Worldwide - V2 - 31-March-2016

