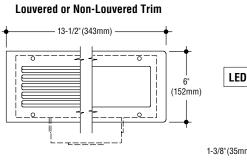
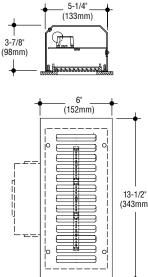
-6-1/2"(165mm)-

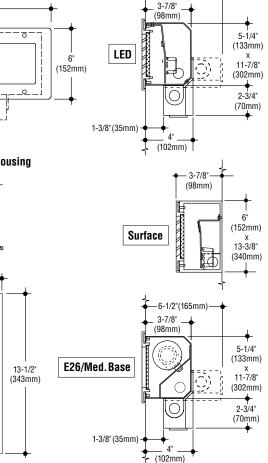
JOB NAME

CATALOG NUMBER



Louvered Vertical Housing





TYPE

Steplites

2156 SERIES

SPECIFICATIONS Construction

Recessed housing is constructed from die-formed 16 gauge steel electro-galvanized finished with a white polyester coating • Surface housing and faceplate is cast aluminum with metallic aluminum polyester coating, gasketed and retained by stainless steel screws • Diffuser is frosted tempered glass set in silicone sealant . Reflector is constructed of dieformed white aluminum • Optional junction box is cast aluminum with polyester coating • cETLus listed, suitable for wet locations in any wall construction; Incandescent models are for concrete pour/block wall construction only.

Electrical

• Fixture is wired for high performance LEDs or two E26 medium base lamp socket • Integral driver is standard universal voltage; optional 0-10V dimming driver available • Recessed housing provided with 1/2" conduit knockout on each side, suitable for 4 wire thru-wiring, 2 in 2 out • Surface housing and optional junction box allow 8 wire thru-wiring, 4 in 4 out. Provided with two 1/2" tapped conduit entrances in the bottom and one 1/2" tapped conduit entrance in each side.

Mounting

Housing has flange with holes for mounting.

Catalog Numbers	Recessed Fixtures			Surface Fixtures		
	Faceplate			Faceplate		
Lamp	Louver/Hor.	Louver/Vert.	Non-Louver	Louver/Hor.	Louver/Vert.	Non-Louver
LED 4.5W, (377 lm @ 3000°K)	L2156W	L2156VW	L2156GW	SL2156W	SL2156VW	SL2156GW
LED 9.4W, (993 Im @ 3000°K)	L2156W-H0	L2156VW-H0	L2156GW-HO	SL2156W-HO	SL2156VW-HO	SL2156GW-HO
LED 18.8W, (1986 lm @ 3000°K)	L2156W-HO-	2 🗌 L2156VW-HO-	2 🗌 L2156GW-HO-2	C SL2156W-HO-	2 🗌 SL2156VW-HO-	2 🗌 SL2156GW-HO-
Two E26 medium base	T2156W	T2156VW	T2156GW	🗌 ST2156W	ST2156VW	ST2156GW

Lumens shown are source. Photometric data available for Steplites can be downloaded at: https://www.colelighting.com/photometrics

Options

Junction box: Bottom or back mounted as required for feed-thru. (Not for surface housing) Add suffix **-J**.

Cast Bronze faceplate and surface housing:

Satin finished, clear coated. Add suffix -B. Tamperproof screws: Socket head faceplate screws. Add suffix **-TP**.

Alternate faceplate color: Black, White or custom color. Add suffix -BLK, -WHT or -CC (Contact factory for custom preference).

Emergency battery (4 Watt): Provides up to 90 minutes operation. Add suffix -EM Opal glass diffuser: Tempered. Add suffix -OPL. Dimming: Universal voltage 0-10V driver.

Add suffix **-DIM**.

Voltage: 277V ballast. Add suffix -277.

LED colors:

4000°K (438lm), -HO (1152lm),

-HO-2 (2304 lm). Add suffix -4K.

Amber* (FWC compliant, 590 nm). Add suffix — -AMB. Blue* Add suffix -BLU.

*Not available in HO-2.

How to Specify

- 1. Select catalog number with desired features.
- 2. Add suffixes for options required to meet job conditions.



C.W. Cole & Company. Inc. 2560 Rosemead Boulevard South El Monte, CA 91733-1593

Tel. (626) 443-2473 Fax (626) 443-9253 info@coleliahtina.com www.colelighting.com