NetShelter CX

NetShelter CX with shock packaging

The cabinet is paired with a shock absorbing pallet, unloading ramp and impact resistant shell. The system has been engineered, tested, and approved for secure shipment of fully converged systems such as those certified with Cisco for pre-racking and shipping Cisco Unified Computing System (UCS).



18U NetShelter CX with Shock Pallet for equipment shipment up to 317kg (700 lb.)



AR4024SP - 24U NetShelter CX with Shock Pallet for equipment shipment up to 362kg (800 lb.)



Available as a complete Micro Data Center with integrated power.

Discover more

NetShelter CX Mini

The CX "Mini" is a purpose-built tower server enclosure aimed at small, non-IT spaces such as home office, school, AV, small office, and remote office environments.

NetShelter CX accessories — Mini

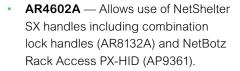
- AR4000MV12U 12U vertical mounting rail kit for NetShelter CX Mini. Converts basic enclosure to a 12U rack enclosure.
- AR4000MV-FR Fixed rail kit for NetShelter CX Mini provides two horizontal mounting ledges for equipment placement.
 Must be used with AR4000MV12U vertical mounting rail kit.

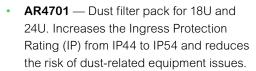


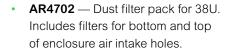
- AR4701 Dust filter pack.
- AR4605 NEMA input cord and 3 x IEC to NEMA adapter cords.

NetShelter CX accessories — 18U, 24U, 38U









AR4703 — Fan booster increases the CX thermal capacity by up to 40%.

 AR4603 — Base/Plinth surround kit attaches to base of CX and hides casters and support feet.





AR4702

AR4703

AR4604



AR4602A

Take the NetShelter CX Tour.

Discover more >