Southern Arkansas University[™] 2020-21 ANNUAL BUDGET



Office of the President

MEMORANDUM

то	:	Board of Trustees
FROM	:	Dr. Trey Berry, President
DATE	:	June 18, 2020
RE	:	2020 - 2021 Operating Budget Overview

The budget for the Southern Arkansas University Magnolia campus is submitted for your review and approval.

Tuition is \$3,210 per semester for full-time undergraduate students, enrolled in 15 hours. Students enrolled in over 15 credit hours will be assessed a per credit hour rate of \$115 on the additional credit hours. Mandatory student fees include an \$19 per credit hour athletic fee, \$4 per credit hour activity fee, a \$19.50 per credit hour facility fee, a \$3.50 per credit hour library fee, a \$10 per credit hour public safety fee, a \$5 per credit hour student recreation fee, a \$4 per credit hour health fee, \$14 per credit hour technology fee, and a \$5 per credit hour academic enrichment fee. Flat rate fees include a \$5 assessment fee, a \$10 document fee, and a \$5 publication fee. A comprehensive fee schedule is enclosed for reference.

The in-state undergraduate tuition showed no increase per credit hour. Mandatory student fees showed no change, but reflected a temporary transfer of \$1 from the student activity enrichment fee to the health services fee.

The requested room and board rates for budget year are \$3,312 per semester for traditional housing and a continuous dining meal plan, which is a 3.24% increase. The board increase is attributable to the increased cost to the university from our food service contractor.

Based on the above requests the total cost of attendance for undergraduate students enrolled in 15 credit hours a semester will increase by:

- 0.00% Tuition/Fees (Off-Campus students)
- 1.35% Tuition/Fees / Room and Board (On-Campus students)

Memorandum/Board of Trustees June 18, 2020 Page 2

Budget income estimates employ the following data and assumptions:

- 1. Enrollment projections are based on current enrollment with 93% of the total tuition computed in the figures. There is no change to tuition or mandatory fees for undergraduate in-state students.
- State funding is anticipated to decline by \$2.7M due to the impact of COVID-19 on state-wide budgets.
- 3. Auxiliary revenues reflect the increased rates, the distribution of housing credits from the prior spring semester, and the reduced fall occupancy forecasts.

Budget expenditures are driven by:

- 1. Unfilled positions were frozen or restructured to help offset the forecasted decline in revenue. In addition, graduate assistants, student labor, and extra help were also reduced significantly.
- 2. The increase in fringe benefit utilization was offset by savings from the anticipated salary changes, from the reduced employer retirement match to state levels, and from the increased employee health insurance contribution rates.
- Other savings were captured by supply and travel reductions to all non-fixed or noncontractual accounts. Summer savings demonstrated in utilities and service contracts were also captured and budgeted.
- 4. Scholarships were adjusted to reflect 97% of the current expenditures.
- 5. Federal stimulus funds received and other funds earned in the current fiscal year are shown to be transferred into the new budget year as a reduction of expense.

The total proposed operating budget for Educational & General and Auxiliary funds for Southern Arkansas University in Magnolia is \$66,818,254.



southern arkansas university[®] Tuition and Fees

Tuition 2020-2021	In State	Out of State
Undergraduate Tuition (per hour)	\$214	\$382
Total Full Time UG Student (15 hours)	\$3,210	\$5,730
Tuition Rate for each hour above 15	\$115	\$115
Graduate Tuition (per hour)	\$284	\$446

Students are considered full-time when taking 12 hours - fee based on hourly rate.

Fees 2020-2021		
Mandatory Fees - Per Hour	Fall / Spring	Summer
Athletic Fee [^]	\$19.00	N/A
Activity Fee [^]	\$4.00	N/A
Activity Enrichment Fee [^]	\$0.00	\$0.00
Facility Fee^	\$19.50	\$19.50
Library Fee^	\$3.50	\$3.50
Public Safety Fee [^]	\$10.00	\$10.00
Recreation Fee^	\$5.00	\$5.00
Student Health Fee [^]	\$4.00	\$4.00
Computer Technology Fee [^]	\$14.00	\$14.00
Academic Excellence Fee	\$5.00	\$5.00
Mandatory Fees - Flat Rate		
Assessment Fee	\$5.00	N/A
Document Fee [^]	\$10.00	\$10.00
Publication Fee [^]	\$5.00	N/A
Total Full Time UG Student (15 hours)	\$1,280.00	\$925.00
Other Student Initiated Fees		
Freshman Orientation (BAM Registration)	\$60.00	\$60.00
Live Text Fee (one time)^	at cost	at cost
Course Change Fee (per transaction)	\$10.00	\$10.00
Vehicle Registration Fee (annual) [^]	\$30.00	\$15.00*
Late Registration Fee (per semester)^	\$50.00	\$50.00
Deferred Payment Plan Fee	\$40.00	\$40.00
Late Payment Fee [^] (SAU Payment Plan)	\$60.00	\$60.00
Reinstatement Fee [^]	\$100.00	N/A
Applied Music Fee (1 hr)	\$40.00	\$40.00
Applied Music Fee (2 hrs)	\$60.00	\$60.00
Choir Fee (choir members only)	\$20.00	N/A
Musical Instrument Usage Fee	\$35.00	\$35.00
Critical Maintenance Fee (Business per hr)	\$16.00	N/A
Critical Maintenance Fee (Education per hr)	\$14.00	N/A
Student Teaching Fee	\$100.00	N/A
Critical Maintenance Fee (LPA per hr)	\$15.00	N/A
Laboratory Fee (per lab, non-science)	\$10.00	\$10.00
Critical Maintenance Fee (Science per hr)	\$16.00	N/A
Laboratory Fee (per lab, science)	\$32.00	\$32.00
Engineering Course (per hr)	\$30.00	\$30.00
Nursing Course Fee (per hr)	\$20.00	\$20.00
Nursing Fee (upon admission)	\$100.00	\$100.00
International Student Admission Fee	\$90.00	\$90.00
Off-campus Fee (per hr)^	\$4.00	N/A
Online Course Fee (per course)^	\$45.00	\$45.00
Graduation Fee	\$115.00	\$115.00
Graduation Late Fee [^]	\$50.00	\$50.00
Graduate School Counseling Fee	\$30.00	\$30.00
Graduate School Application Fee	\$25.00	\$25.00
Graduate School Late Application Fee	\$100.00	\$100.00

Refund Percentage Timeline

Fall	
80%	August 15 - August 26
60%	August 27 - September 2
40%	September 3 - September 9
20%	September 10 - September 16

Spring

80%	tdb
60%	tbd
40%	tbd
20%	tbd

Winter and Spring Intersessions

100%.....1st day of class 50%.....2nd day of class No refund after 2nd day of class

Summer and Long Summer

s
s
s

Sub Terms with Fall and Spring

100%	1st - 3rd day of class
80%	4th - 6th day of class
60%	7th - 9th day of class
40%	10th - 12th day of class
20%	13th - 15th day of class

Fall Term

All tuition, fees, and housing charges for those advanced registering for Fall 20 are due by: August 19, 2020.

Spring Term

All tuition, fees, and housing charges for those advanced registering for Spring 21 are due by: tbd

Summer Term

All tuition, fees, and housing charges are due at the beginning of the summer/intersession term.

Deferred Payment Plan Dates

by September 18, 2020 tbd	Fall 2020 by August 28, 2020	Spring 2021
		tbd

Notice

The University reserves the right to change the amounts of fees, on-campus meals, and housing charges or to add new charges at any time such action is deemed necessary.

Book charges are not included in the stated fees.

^ Applies to undergraduates and graduates * If not purchased in fall or spring



southern arkansas university[®] Housing and Board Rates

Housing and Rates 2020-2021

...		
Traditional Residence Halls	Fall / Spring (Per Term)	Summer (Per Term)
Bussey Hall	\$1,690	\$545
Greene Hall	\$1,690	\$545
Harrod Hall	\$1,690	\$545
Honors Hall South *	\$1,690	\$545
Talbot Hall	\$1,690	\$545
Talley Hall	\$1,690	\$545

Fall/Spring - Private rooms are an additional \$550 per semester when available. Summer - Private rooms are an additional \$175 per five-week session when available.

Suite-style Residence Halls	Fall / Spring (Per Term)	Summer (Per Term)
Fincher Hall	\$2,107	\$680
Honors Hall North	\$2,107	\$680
University Hall - Double	\$2,107	\$680
Hybrid-style Residence Halls Columbia Hall * Magnolia Hall Arkansas Hall * Eichenberger Hall Burns Harsh Hall *	Fall / Spring (Per Term) \$2,165 \$2,165 \$2,165 \$2,165 \$2,165 \$2,165	Summer (Per Term) \$698 \$698 \$698 \$698 \$698
Apartments	Fall / Spring (Per Term)	Summer (Per Term)
University Court	\$4,376	\$1,112
University Village (Per Bed) 2 bdrm / 9 month lease 2 bdrm / 12 month lease 2 bdrm Early (12 in 9) 4 bdrm / 9 month lease 4 bdrm / 12 month lease 4 bdrm Early (12 in 9) Family / 9 month lease Family / 12 month lease Family / 12 month lease Family Larly (12 in 9) Mulerider Pointe (Per Bed)	\$3,566 \$3,194 \$3,941 \$3,214 \$2,842 \$3,464 \$6,075 \$5,581 \$7,134	\$1,120 \$1,080 N/A \$1,009 \$962 N/A \$1,693 \$1,538 N/A
1 bdrm / 1 bath 9 month lease	\$2,391	\$840
1 bdrm / 1 bath 12 month lease	\$2,228	\$735
1 bdrm / 1 bath 12 in 9)	\$2,989	N/A
2 bdrm / 1 bath 9 month lease	\$2,174	\$785
2 bdrm / 1 bath 12 month lease	\$2,011	\$697
2 bdrm / 1 bath (12 in 9)	\$2,663	N/A
2 bdrm / 2 bath 9 month lease	\$2,282	\$788
2 bdrm / 2 bath 12 month lease	\$2,120	\$689
2 bdrm / 2 bath (12 in 9)	\$2,826	N/A
Residence Hall Service Fee	\$50	\$25

* Living-Learning Community fees may apply



Board Options 2020-2021

(Students living in residence halls and apartments must choose a board plan.)

Residence Hall Board Options:

Traditional and suite-style residents must choose one of the following:

	Fall/Spring (Per Term)	Summer (Per Term)		
Platinum Total Access	\$1,672	N/A		
(Unlimited plus \$150 DB)				
Gold	\$1,622	N/A		
(10 Meals per week plus \$165 DB)				
Silver Total Access	\$1,622	\$420		
(Unlimited plus \$100 DB - Fall/Spring only)				
Apartment Board Options:				
Residents must choose one of the following:				
Option 1	\$500	N/A		
(All DB)	φοσο	19/7 (
Option 2	\$575	N/A		
(All DB; additional \$25 added to account for total of \$575 DB)				
Option 3	\$882	N/A		
(5 meals per week plus \$185 DB)				
Option 4				
Any of the Residence Hall options listed above				
Commuter Meal Plan Options				
	C (10)			

ooninnuter mear rian options		
Commuter 50 MP w/\$100 DB	\$612	
Commuter 30 MP w/\$50 DB	\$362	
Commuter 20 MP w/\$25 DB	\$231	
Straight Declining Balance	\$125 Minimum	

Declining Balance (DB)

Each time a DB purchase is made, the total cost of the food purchase is subtracted from the DB account balance. DB dollars carry over from the fall to the spring semester.

SAU Residence Halls

SAU residence halls are available for full-time students during the sessions in which they are enrolled.

Temporary Housing

Temporary housing is provided during holidays and between semesters and terms for international students, for students who are unable to travel to their homes, and for students working locally for a fee of \$15 per night.

For dining hours, visit our website: www.SAUmag.CampusDish.com

Parking Violations	
Parking Violations Disability Zone No Permit Improper Display/Transfer of Permit Fictitious Registration/Permit No Parking Zones/Other Parking Overline Parking Parking on Grass	\$100 \$50 \$25 \$50 \$25 \$10 \$10
Parking More Than 18" from Curb Fire Lane Violation of Posted Sign Repairing Vehicles on Campus	\$10 \$50 \$50 \$10

SOUTHERN ARKANSAS UNIVERSITY COMPARISON OF PRIOR YEAR TO CURRENT YEAR (BUDGET) --27 LINE REPORT FOR THE YEAR ENDED JUNE 30, 2021

		 2019-2020	2020-2021	Difference	% of Total
	REVENUE:				
1	TUITION	\$ 27,303,761	25,994,998	\$ (1,308,763)	38.9%
2	OTHER STUDENT FEES	8,182,117	8,346,209	164,092	12.5%
3	STATE APPROPRIATIONS	18,832,734	16,113,670	(2,719,064)	24.1%
4	GIFTS AND GRANTS	1,371,335	1,451,335	80,000	2.2%
5	SALES AND SERVICES	448,200	351,070	(97,130)	0.5%
6	OTHER	 399,050	375,550	(23,500)	0.6%
7	TOTAL E&G REVENUE	56,537,197	52,632,832	(3,904,365)	
8	AUXILIARY REVENUE	 17,125,949	14,185,422	(2,940,527)	21.2%
9	TOTAL OPERATING REVENUE	 73,663,146	66,818,254	(6,844,892)	100.0%
10	EXPENDITURES: SALARIES	23,296,314	00 150 000	(1,142,478)	33.2%
10 11	GRADUATE ASSISTANTS	23,296,314 758,880	22,153,836 464,100	(1,142,478) (294,780)	33.2% 0.7%
12	STUDENT LABOR	1,952,375	1,525,158	(427,217)	2.3%
12	EXTRA HELP	517,245	394,099	(123,146)	0.6%
14	FRINGE BENEFITS	7,512,733	7,142,936	(369,797)	10.7%
15	SUPPLIES AND SERVICES	9,746,656	8,288,891	(1,457,765)	12.4%
16	TRAVEL	1,221,551	630,221	(591,330)	0.9%
17	UTILITIES	2,544,057	2,562,933	18,876	3.8%
18	INSURANCE	304.925	285,075	(19,850)	0.4%
19	SCHOLARSHIPS	15,296,931	15,678,648	381,717	23.5%
20	EQUIPMENT	922,320	1,106,484	184,164	1.7%
21	LIBRARY HOLDINGS	648,206	527,182	(121,024)	0.8%
22	TRANSFER TO (FROM) OTHER FUNDS	1,641,648	(908,732)	(2,550,380)	-1.4%
23	DEBT SERVICE	3,963,463	3,883,795	(79,668)	5.8%
24	MAINTENANCE & SERVICE CONTRACTS	3,260,842	3,008,628	(252,214)	4.5%
25	TRUSTEE (HOUSING PROJECT)	 75,000	75,000	-	0.1%
26	TOTAL OPERATING EXPENDITURES	 73,663,146	66,818,254	(6,844,892)	100.0%
27	SURPLUS/(DEFICIT)	\$ - 4	5 -		

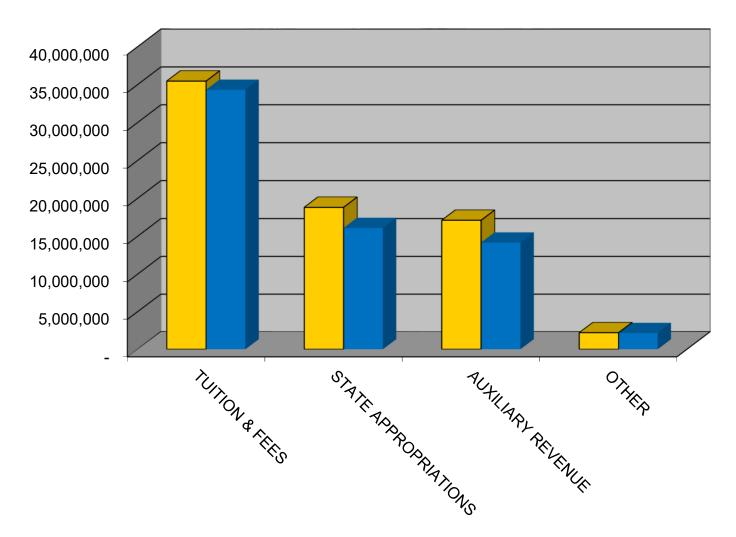
Note: Athletic Fees included in Tuition Revenue.

Line # NOTES TO THE 27-LINE REPORT

- 1 In addition to the decline in college going rates across the state, the impact of COVID-19 introduced another enrollment variable. The university forecasted a potential decline of 300 students and therefore budgeted at 93% of the current enrollment figures. Undergraduate in-state tuition rates remained the same.
- 2 Mandatory student fees showed no change for the budget year, but reflected a temporary \$1 transfer from the student activity enrichment fee to the health services fee.
- 3 In response to the state budget shortfall, general operating funds were reduced and performance funding awards were rescinded totaling a decline of \$2.7M from the prior year.
- 4 Gifts and grants showed an increase due to the anticipated foundation distribution for scholarships and professorships.
- 5-6 The change in other categories reflect the reduction of budgeted revenue from the Monroe farm. This is offset by a larger savings in expenses.
- 8 Auxiliary revenue reflects a 3.5% increase in all residence halls rates and a 3% increase in board rates. The fall semester is budgeted at 75% of the current residential occupancy levels. In addition, room and board credits from Spring 2020 are applied to the fall semester, thereby reducing budgeted revenue.
- 10-13 Approximately 30 unfilled positions were frozen or restructured to help offset the forecasted decline in revenue. In addition, graduate assistants, student labor, and extra help were also reduced significantly.
- 14 The increase in fringe benefit utilization is offset by savings from the anticipated salary changes, from the reduced employer retirement match to state levels, and from the increased employee health insurance contribution rates.
- 15-16 The change in supplies and travel reflects a 25% and 80% cut, respectively, to all non-fixed or noncontractual accounts. Athletic travel was reduced slightly to reflect the revised NCAA schedule. However, the department reduced several other areas to match the non-athletic travel reduction.
- 19 Scholarships were adjusted to reflect 97% of the current expenditures reported which reflects the anticipated decline in enrollment.
- 22 Federal stimulus funds received and other funds earned in the current fiscal year are shown to be transferred into the new budget year.
- 24 Maintenance and service contracts show a decrease due to demonstrated summer savings in utilities and custodial services.

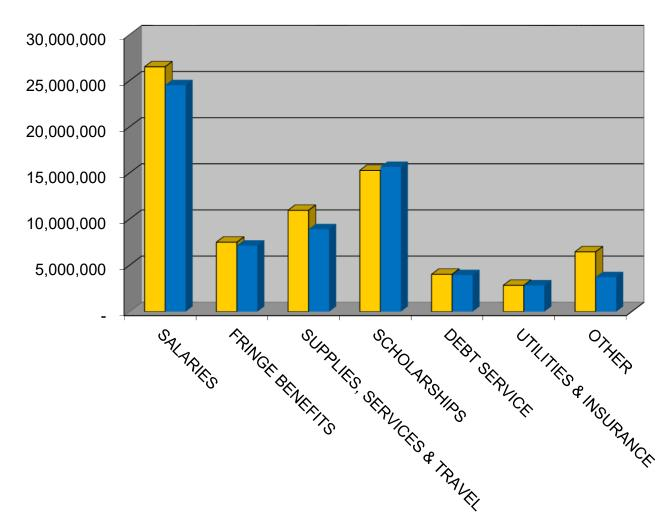
Comparison of 27-Line Report Revenues

■2019-2020 ■2020-2021



Comparison of 27-Line Report Expenditures

□ 2019-2020 □ 2020-2021

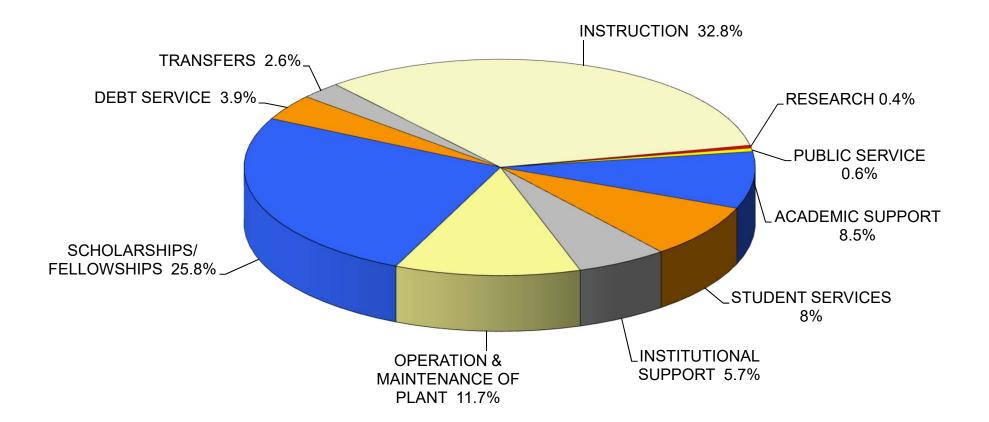


SOUTHERN ARKANSAS UNIVERSITY CURRENT FUND EXPENDITURES -- UNRESTRICTED EDUCATIONAL & GENERAL (BUDGET) MAJOR OBJECT CLASSIFICATION FOR THE YEAR ENDED JUNE 30, 2021

		EXTRA		EXPENSE	DEBT	CAPITAL		
	SALARIES	HELP	BENEFITS	SUPPLIES	SERVICE	OUTLAY	TRANSFERS	TOTAL
INSTRUCTION								
TEACHING SALARIES	\$ 10,791,962		\$ 3,678,586					\$ 14,470,548
DEPT. OPERATING EXPENSE	1,527,682	\$ 565,910	167,983	\$ 395,805		\$ 10,000	\$ 9,700	2,677,080
OFF-CAMPUS CREDIT	-		-	-	-			-
TOTAL INSTRUCTION	12,319,644	565,910		395,805	-	10,000	9,700	17,147,628
RESEARCH	36,394	3,100		110,233	-			204,785
PUBLIC SERVICE	76,200	43,150	26,497	142,440	-			288,287
ACADEMIC SUPPORT								
LIBRARIES	289,792	79,810		15,600		576,952		1,058,996
ORGANIZED ACTIVITIES	129,498	108,040	43,933	125,970		-		407,441
OTHER ACADEMIC SUPPORT	1,123,705	50,892	376,412	1,102,708	_	322,163	_	2,975,880
TOTAL ACADEMIC SUPPORT	1,542,995	238,742	517,187	1,244,278	_	899,115	_	4,442,317
STUDENT SERVICES	2,193,164	448,220	737,819	779,359		-	43,500	4,202,062
INSTITUTIONAL SUPPORT	3,129,203	208,360	1,050,697	1,067,780			(2,467,735)	2,988,305
OPERATION & MAINT OF PLANT					-			
UTILITIES				1,385,465				1,385,465
OTHER OPERATION & MAINT	1,024,908	127,187	347,017	2,708,614	\$-	425,011		4,632,737
TOTAL OPERATION & MAINT OF PLAN	1,024,908	127,187	347,017	4,094,079	-	425,011	93,518	6,111,720
SCHOLARSHIPS/FELLOWSHIPS				13,445,856	_			13,445,856
DEBT SERVICE				35,000	1,988,746	_		2,023,746
SUB-TOTAL	20,322,508	1,634,669	6,580,844	21,314,830	1,988,746	1,334,126		53,175,723
TRANSFERS								
MANDATORY								
NON-MANDATORY							1,345,207	1,345,207
TOTAL EXPENDITURES & TRANSFERS	\$ 20,322,508	\$ 1,634,669	\$ 6,580,844	\$ 21,314,830	\$ 1,988,746	\$ 1,334,126	\$ (975,810)	\$ 52,199,913

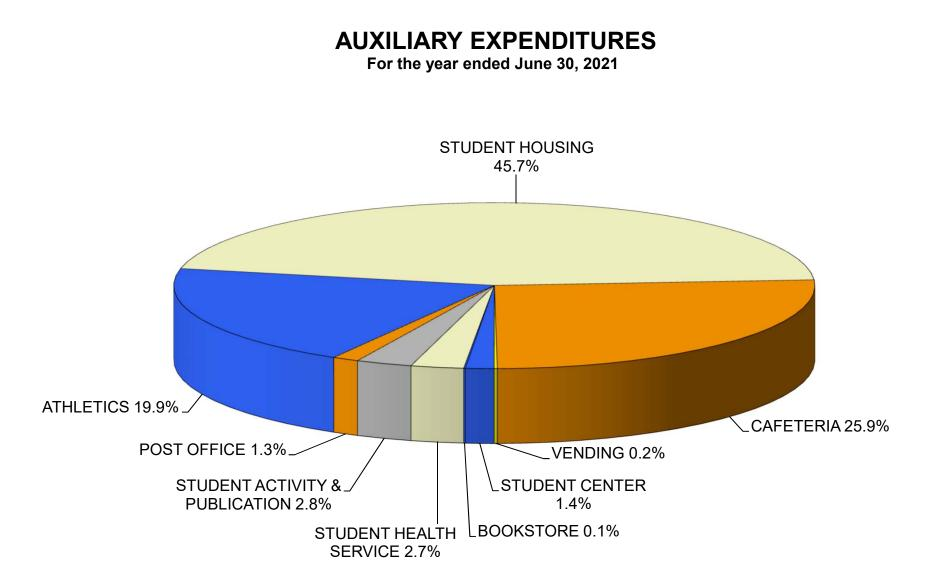
EDUCATIONAL & GENERAL EXPENDITURES

For the year ended June 30, 2021



SOUTHERN ARKANSAS UNIVERSITY CURRENT FUND EXPENDITURES -- UNRESTRICTED EDUCATIONAL & GENERAL (BUDGET) MAJOR OBJECT CLASSIFICATION FOR THE YEAR ENDED JUNE 30, 2021

		E	EXTRA		EX	PENSE		DEBT	(CAPITAL			
	SALARIES		HELP	BENEFITS	SU	PPLIES	;	SERVICE	(OUTLAY	TR	ANSFERS	TOTAL
INSTRUCTION													
TEACHING SALARIES	\$ 10,791,962			\$ 3,678,586									\$ 14,470,548
DEPT. OPERATING EXPENSE	1,527,682	\$	565,910	167,983	\$	395,805			\$	10,000	\$	9,700	2,677,080
OFF-CAMPUS CREDIT	-			-		-							-
TOTAL INSTRUCTION	12,319,644		565,910	3,846,569		395,805		-		10,000		9,700	17,147,628
RESEARCH	36,394		3,100	55,058		110,233		-					204,785
PUBLIC SERVICE	76,200		43,150	26,497		142,440							288,287
ACADEMIC SUPPORT													
LIBRARIES	289,792		79,810	96,842		15,600				576,952			1,058,996
ORGANIZED ACTIVITIES	129,498		108,040	43,933		125,970				-			407,441
OTHER ACADEMIC SUPPORT	1,123,705		50,892	376,412	1	,102,708				322,163			2,975,880
TOTAL ACADEMIC SUPPORT	1,542,995		238,742	517,187	1	,244,278	•			899,115	-		4,442,317
STUDENT SERVICES	2,193,164		448,220	737,819		779,359	•			-	-	43,500	4,202,062
INSTITUTIONAL SUPPORT	3,129,203		208,360	1,050,697	1	,067,780	•	-				(2,467,735)	2,988,305
OPERATION & MAINTENANCE OF PLANT							•						
UTILITIES					1	,385,465							1,385,465
OTHER OPERATION & MAINTENANCE	1,024,908		127,187	347,017	2	,708,614	\$	-		425,011			4,632,737
TOTAL OPERATION & MAINTENANCE OF PLANT	1,024,908		127,187	347,017	4	,094,079		-		425,011		93,518	6,111,720
SCHOLARSHIPS/FELLOWSHIPS					13	,445,856							13,445,856
DEBT SERVICE						35,000		1,988,746					2,023,746
SUB-TOTAL	20,322,508		1,634,669	6,580,844	21	,314,830		1,988,746		1,334,126			53,175,723
TRANSFERS													
MANDATORY													
NON-MANDATORY												1,345,207	1,345,207
TOTAL EXPENDITURES & TRANSFERS	\$ 20,322,508	\$	1,634,669	\$ 6,580,844	\$ 21	,314,830	\$	1,988,746	\$	1,334,126	\$	(975,810)	\$ 52,199,913



Account	Account Title	Amount
10-0000-4000	TUITION-UG-RESSEMESTER	\$ 12,581,873
10-0000-4001	TUITION-UG-RESSUMMER	706,007
10-0000-4002	TUITION-UG-NONRESSEMESTER	7,384,763
10-0000-4003	TUITION-UG-NONRESSUMMER	308,809
10-0000-4004	TUITION-GRADRESSEMESTER	1,901,570
10-0000-4005	TUITION-GRADRESSUMMER	903,773
10-0000-4006	TUITION-GRADNONRESSEMESTER	1,677,218
10-0000-4007	TUITION-GRAD-NONRESSUMMER	530,985
TOTAL TUITION	I	25,994,998
10-0000-4101	COURSE FEE-MUSIC	14,200
10-0000-4102	COURSE FEE-NONCREDIT COURSES	6,920
10-0000-4103	COURSE FEE-STUDENT TEACHING	7,530
10-0000-4104	COURSE FEE-CHOIR	2,560
10-0000-4105	COURSE FEE-NURSING	13,650
10-0000-4106	COURSE FEE-GRADUATE COUNSELING	1,990
10-0000-4111	SCUBA FEE	4,980
10-0000-4112	COURSE FEE-LIVE TEXT	128,540
10-0000-4113	MUSICAL INSTRUMENT USAGE FEE	22,060
10-0000-4114	SCIENCE LAB FEE	3,930
10-0000-4115	LAB REMEDIATION FEE	2,280
10-0000-4116	HKR COURSE CARD FEE	1,060
10-0000-4117	ART LAB FEES	850
10-0000-4118	AGRI LAB FEES	16,960
10-0000-4119	BIOLOGY LAB FEES	47,010
10-0000-4120	CHEMISTRY LAB FEES	22,880
10-0000-4121	COMPUTER SCIENCE LAB FEES	56,810
10-0000-4150	OTHER FEE-COURSE CHANGE	17,700
10-0000-4151	OTHER FEE-GRADUATION	91,140
10-0000-4152	OTHER FEE-LATE REGISTRATION	8,740
10-0000-4155	COMPUTER/TECHNOLOGY FEE	1,294,070
10-0000-4157	OTHER FEE-ASSESSMENT FEE	46,690
10-0000-4158	OTHER FEE-LABS	30,740
10-0000-4162	COMPUTER/TECH LIBRARY	49,770
10-0000-4163	COMPUTER/TECH CLASSROOM	99,540
10-0000-4164	DEFERRED PAYMENT PLAN	10,690
10-0000-4165	LATE PAYMENT FEE	56,780
10-0000-4166	OTHER FEE-FACILITY FEE	248,860
10-0000-4167	OTHER FEE-DOCUMENT FEE	93,370
10-0000-4168	OTHER FEE-LIBRARY FEE	298,630
10-0000-4170	FACILITY FEE - CAPITAL IMP	1,692,250
10-0000-4172	STUDENT RECREATION FEE	497,720
10-0000-4175	FRESH ORIENTATION FEES	51,940
10-0000-4177	NURSING COURSE FEE	40,330
10-0000-4178	GRADUATE APPLICATIONS FEES	12,290
10-0000-4179	ENGINEERING COURSE FEE	77,100
10-0000-4180		895,900
10-0000-4181	ON-LINE COURSE FEE	426,360
10-0000-4182	REINSTATEMENT FEE	6,600

10-0000-4183 ACADEMIC EXCELLENCE FEE 497,720 10-0000-4184 CRITICAL MAINTENANCE FEE 1,435,219 10-0000-4186 NURSING TESTING FEE 11,860 10-0000-4200 STATE APPR-GENERAL OPER 14,602,304 10-0000-4203 STATE APPR-PROPRIATION SYSTEM 50,000 10-0000-4203 STATE APPROPRIATION SYSTEM 50,000 10-0000-4303 FOUNDATION GIFT/GRANT 55,000 10-0000-4305 MAGALE-LIBRARY TRUST 35,000 10-0000-4306 FOUNDATION SCHOLARSHIPS 745,000 10-0000-430 FOUNDATION SCHOLARSHIPS 100,000 10-0000-430 FOUNDATION SCHOLARSHIPS 100,000 10-0000-430 FOUNDATION SCHOLARSHIPS 100,000 10-0000-430 INDIRECT COST FEDERAL PROG 101,000 10-0000-4342 INDIRECT COST FEDERAL PROG 101,000 10-0000-4405 RENT- EDUC PROP 1,000 10-0000-4440 SALES-DISCARDED PROPERTY 2,500 10-0000-4440 SALES-DISCARDED PROPERTY 2,500 10-0000-4440 SALES-DISCARDED PROPERTY 2,500	Account	Account Title	Amount
10-0000-4186 NURSING TESTING FEE 11,850 TOTAL OTHER STUDENT FEES 8,346,209 10-0000-4200 STATE APPR-GENERAL OPER. 14,602,304 10-0000-4200 STATE APPR-GENERAL OPER. 14,602,304 10-0000-4201 STATE APPROPRIATION SYSTEM 50,000 TOTAL STATE APPROPRIATIONS 16,113,670 10-0000-4303 FOUNDATION GIFT/GRANT 55,000 10-0000-4305 MAGALE-LIBRARY TRUST 35,000 10-0000-4306 FOUNDATION SCHOLARSHIPS 745,000 10-0000-4301 FEDERAL CWSP 320,000 10-0000-4304 INDIRECT COST FEDERAL PROG 100,000 10-0000-4304 INDIRECT COST FEDERAL PROG 100,000 10-0000-4304 INDIRECT COST FEDERAL PROG 100,000 10-0000-4305 SALES-AUTO STICKERS 73,450 10-0000-4405 RENT- EDUC PROP 1,000 10-0000-44405 RENT- EDUC PROP 1,000 10-0000-44405 SALES-MISC, FARM 15,000 10-0000-44405 SALES-MISC, FARM 16,000 10-0000-4460 SALES-MISC, FARM	10-0000-4183	ACADEMIC EXCELLENCE FEE	497,720
TOTAL OTHER STUDENT FEES 8,346,209 10-0000-4200 STATE APPR -GENERAL OPER. 14,602,304 10-0000-4203 STATE APPR OPRIATION SYSTEM 50,000 TOTAL STATE APPROPRIATIONS 16,113,670 10-0000-4203 FOUNDATION GIFT/GRANT 55,000 10-0000-4303 FOUNDATION SIFT/GRANT 55,000 10-0000-4305 MGALE-LIBRARY TRUST 35,000 10-0000-4305 FOUNDATION SCHOLARSHIPS 745,000 10-0000-4305 FOUNDATION SCHOLARSHIPS 320,000 10-0000-4305 FEDERAL CWSP 320,000 10-0000-4304 PROFESSORSHIPS 100,000 10-0000-4304 INDIRECT COST-FEDERAL PROG 101,000 10-0000-4304 INDIRECT COST-FEDERAL PROS 101,000 10-0000-4405 RENT- EDUC PROP 1,000 10-0000-4405 SALES-AUTO STICKERS 73,450 10-0000-4405 SALES-AUTO STICKERS 73,450 10-0000-4406 SALES-MIC STINSURANCE 2500 10-0000-4406 SALES-MIC STINSURANCE 250 10-0000-4406 SALES-AUTO STICKERS <td></td> <td></td> <td>1,435,219</td>			1,435,219
10-0000-4200 STATE APPRGENERAL OPER. 14,602,304 10-0000-4203 STATE APPROPRIATION SYSTEM 50,000 TOTAL STATE APPROPRIATION SYSTEM 16,113,670 10-0000-4203 FOUNDATION GIFT/GRANT 55,000 10-0000-4303 FOUNDATION GIFT/GRANT 55,000 10-0000-4305 MGALE-LIBRARY TRUST 35,000 10-0000-4306 FOUNDATION SCHOLARSHIPS 745,000 10-0000-4310 FEDERAL CWSP 320,000 10-0000-4315 SAU ENDOWMENT INCOME 8,700 10-0000-4316 PROFESSORSHIPS 100,000 10-0000-4324 INDIRECT COST-FEDERAL PROG 101,000 10-0000-4342 INDIRECT COST-FEDERAL PROG 101,000 10-0000-4434 INDIRECT COST RECOVERY-OTHER 80,000 10-0000-4434 PELL ADMINSTRATION 6635 TOTAL GIFTS AND GRANTS 1,451,335 10-0000-44405 RENT- EDUC PROP 1,000 10-0000-44405 SLES-AUTO STICKERS 73,450 10-0000-44405 SALES-AUTO STICKERS 74,500 10-0000-44405 SALES-MERE CAT	10-0000-4186	NURSING TESTING FEE	11,850
10-0000-4206 STATE APPR-EDUC EXCELLENCE 1,461,366 10-0000-4213 STATE APPROPRIATION SYSTEM 50,000 TOTAL STATE APPROPRIATIONS 16,113,670 10-0000-4303 FOUNDATION GIFT/GRANT 55,000 10-0000-4305 MAGALE-LIBRARY TRUST 35,000 10-0000-4306 FOUNDATION SCHOLARSHIPS 745,000 10-0000-4316 PEOFRAL CWSP 320,000 10-0000-4316 PROFESSORSHIPS 100,000 10-0000-4310 INDIRECT COST FEDERAL PROG 101,000 10-0000-4340 INDIRECT COST RECOVERY-OTHER 80,000 10-0000-4344 PELL ADMINSTRATION 6635 TOTAL GIFTS AND GRANTS 1,451,335 1,000 10-0000-4445 SALES-AUTO STICKERS 73,450 10-0000-4440 SALES-MEC COY STERVICE(NON DEPT) 4,000 10-0000-4440	TOTAL OTHER	STUDENT FEES	8,346,209
10-0000-4213 STATE APPROPRIATION SYSTEM 50,000 TOTAL STATE APPROPRIATIONS 16,113,670 16,100,430 16,113,670 10-0000-4303 FOUNDATION GIFT/GRANT 55,000 35,000 10-0000-4306 FOUNDATION SCHLARSHIPS 745,000 10-0000-4306 FOUNDATION SCHLARSHIPS 745,000 10-0000-4306 FOUNDATION SCHLARSHIPS 320,000 10-0000-4316 PROFESSORSHIPS 100,000 10-0000-4316 PROFESSORSHIPS 100,000 10-0000-4316 INDIRECT COST-FEDERAL PROG 101,000 10-0000-4314 INDIRECT COST-FEDERAL PROG 100,000 10-0000-4314 PELL ADMINSTRATION 6,635 TOTAL GIFTS AND GRANTS 1,451,335 1,451,335 10-0000-4440 SALES-AUTO STICKERS 73,450 10-0000-4440 SALES-AUTO STICKERS 75,000 10-0000-4440 SALES-AUTO STICKERS 75,000 10-0000-4440 SALES-AUTO STICKERS 250 10-0000-4460 SALES-AUTO STICKERS 250 10-0000-4460 SALES-AUTO STICKERS 2	10-0000-4200	STATE APPRGENERAL OPER.	14,602,304
TOTAL STATE APPROPRIATIONS 16,113,670 10-0000-4303 FOUNDATION GIFT/GRANT 55,000 10-0000-4305 MAGALE-LIBRARY TRUST 35,000 10-0000-4306 FOUNDATION SCHOLARSHIPS 745,000 10-0000-4310 FEDERAL CWSP 3220,000 10-0000-4315 SAU ENDOWMENT INCOME 8,700 10-0000-4316 PROFESSORSHIPS 100,000 10-0000-4314 PELL COST RECOVERY-OTHER 80,000 10-0000-4344 PELL ADMINSTRATION 6,635 TOTAL GIFTS AND GRANTS 1,451,335 10-0000-4445 SALES-AUTO STICKERS 73,450 10-0000-4445 SALES-AUTO STICKERS 73,650 10-0000-4445 SALES-AUTO STICKERS 73,650 10-0000-4446 SALES-AUTO STICKERS 73,650 10-0000-4440 SALES-AUTO STICKERS 75,000 10-0000-4440 SALES-AUTO STICKERS 73,650 10-0000-4440 SALES-AUTO STICKERS 75,000 10-0000-4440 SALES-AUTO STICKERS 75,000 10-0000-4400 SALES-AUTO STICKERS 250 <td></td> <td></td> <td></td>			
10-0000-4303 FOUNDATION GIFT/GRANT 55,000 10-0000-4305 MAGALE-LIBRARY TRUST 35,000 10-0000-4306 FOUNDATION SCHOLARSHIPS 745,000 10-0000-4316 FODERAL CWSP 320,000 10-0000-4316 PROFERSORSHIPS 100,000 10-0000-4316 PROFESSORSHIPS 100,000 10-0000-4340 INDIRECT COST-FEDERAL PROG 101,000 10-0000-4344 PELL ADMINSTRATION 6635 TOTAL GIFTS AND GRANTS 1,451,335 10-0000-4405 RENT- EDUC PROP 1,000 10-0000-4405 RENT- EDUC PROP 1,000 10-0000-4405 SALES-AUTO STICKERS 73,450 10-0000-4405 SALES-AUTO STICKERS 73,450 10-0000-4405 SALES-ID REPACEMENT 7,000 10-0000-4406 SALES-ID REPACEMENT 7,000 10-0000-4406 SALES-BOR CATTLE 75,000 10-0000-4400 SALES-BEEF CATTLE 75,000 10-0000-4400 SALES-BEEF CATTLE 75,000 10-0000-4400 INTEREST-INSURANCE 8,320	10-0000-4213	STATE APPROPRIATION SYSTEM	50,000
10-0000-4305 MAGALE-LIBRARY TRUST 35,000 10-0000-4306 FOUNDATION SCHOLARSHIPS 745,000 10-0000-4315 SAU ENDOWMENT INCOME 8,700 10-0000-4315 SAU ENDOWMENT INCOME 8,700 10-0000-4316 PROFESSORSHIPS 100,000 10-0000-4304 INDIRECT COST-FEDERAL PROG 101,000 10-0000-4304 INDIRECT COST RECOVERY-OTHER 80,000 10-0000-4344 PELL ADMINSTRATION 6.635 TOTAL GIFTS AND GRANTS 1,451,335 10-0000-4405 RENT- EDUC PROP 1,000 10-0000-4440 SALES-AUTO STICKERS 73,450 10-0000-4440 SALES-ID REPLACEMENT 7,000 10-0000-4440 SALES-DECOPY SERVICE(NON DEPT) 4,000 10-0000-4440 SALES-MENC, FARM 15,000 10-0000-4440 SALES-MISC, FARM 15,000 10-0000-4440 FINEEPRINT FEE 250 10-0000-4440 FINEERSTING FREE 8,320 10-0000-4450 FINES-TRAFFIC 45,000 10-0000-4501 FINES-ING FREE 300 10-0000-4503 FINES-LUBRARY BOOKS 750	TOTAL STATE	APPROPRIATIONS	16,113,670
10-0000-4306 FOUNDATION SCHOLARSHIPS 745,000 10-0000-4310 FEDERAL CWSP 320,000 10-0000-4315 SAU ENDOWMENT INCOME 8,700 10-0000-4316 PROFESSORSHIPS 100,000 10-0000-4340 INDIRECT COST-FEDERAL PROG 101,000 10-0000-4340 INDIRECT COST FEDERAL PROG 80,000 10-0000-4344 PELL ADMINSTRATION 6,635 TOTAL GIFTS AND GRANTS 1,451,335 10-0000-4405 RENT- EDUC PROP 1,000 10-0000-4440 SALES-AUTO STICKERS 73,450 10-0000-4440 SALES-AUTO STICKERS 73,450 10-0000-4440 SALES-DISCARDED PROPERTY 2,500 10-0000-4440 SALES-BID REPLACEMENT 7,000 10-0000-4440 SALES-BEE CATTLE 75,000 10-0000-4460 SALES-BEE CATTLE 75,000 10-0000-4460 SALES-BEE CATTLE 75,000 10-0000-4460 SALES-MISC, FARM 15,000 10-0000-4460 FINES-TRAFFIC 45,000 10-0000-4401 INTEREST-OTHER 74,550	10-0000-4303	FOUNDATION GIFT/GRANT	55,000
10-0000-4310 FEDERAL CWSP 320,000 10-0000-4315 SAU ENDOWMENT INCOME 8,700 10-0000-4316 PROFESSORSHIPS 100,000 10-0000-4340 INDIRECT COST FEDERAL PROG 101,000 10-0000-4342 INDIRECT COST RECOVERY-OTHER 80,000 10-0000-4344 PELL ADMINSTRATION 6,635 TOTAL GIFTS AND GRANTS 1,451,335 10-0000-4405 RENT- EDUC PROP 1,000 10-0000-4405 RENT- EDUC PROP 1,000 10-0000-4405 SALES-AUTO STICKERS 73,450 10-0000-4405 SALES-DISCARDED PROPERTY 2,500 10-0000-4446 SALES-MISC, FARM 15,000 10-0000-4446 SALES-MISC, FARM 15,000 10-0000-4460 SALES-MISC, FARM 15,000 10-0000-4460 FINGERPRINT FEE 250 10-0000-4460 FINGERPRINT FEE 250 10-0000-4460 FINGERPRINT FEE 261,070 10-0000-4450 FINES-TRAFFIC 45,000 10-0000-4500 FINES-TRAFFIC 45,000			
10-0000-4315 SAU ENDOWMENT INCOME 8,700 10-0000-4316 PROFESSORSHIPS 100,000 10-0000-4301 INDIRECT COST FEDERAL PROG 101,000 10-0000-4342 INDIRECT COST RECOVERY-OTHER 80,000 10-0000-4342 INDIRECT COST RECOVERY-OTHER 80,000 10-0000-4344 PELL ADMINSTRATION 6,635 TOTAL GIFTS AND GRANTS 1,451,335 10-0000-4405 RENT- EDUC PROP 1,000 10-0000-4405 SALES-AUTO STICKERS 73,450 10-0000-4406 SALES-DISCARDED PROPERTY 2,500 10-0000-4440 SALES-ID REPLACEMENT 7,000 10-0000-4440 SALES-BEF CATTLE 75,000 10-0000-4440 SALES-MEX CATTLE 250 10-0000-4406 SALES-MESC 251 10-0000-4407 INTEREST-INSURANCE 8,320 10-0000-4408 FINES-RETURENCE 250 10-0000-4409 INTEREST-OTHER 74,550 TOTAL SALES AND SERVICES 261,070 45,000 10-0000-4500 FINES-RETURED CHECK 500 10-0000-4501 FINES-RETURNED CHECK 500 <td></td> <td></td> <td></td>			
10-0000-4316 PROFESSORSHIPS 100,000 10-0000-4340 INDIRECT COST-FEDERAL PROG 101,000 10-0000-4342 INDIRECT COST RECOVERY-OTHER 80,000 10-0000-4344 PELL ADMINSTRATION 6,635 TOTAL GIFTS AND GRANTS 1,451,335 10-0000-4405 RENT- EDUC PROP 1,000 10-0000-4405 SALES-AUTO STICKERS 73,450 10-0000-4440 SALES-DISCARDED PROPERTY 2,500 10-0000-4440 SALES-DISCARDED PROPERTY 2,500 10-0000-4440 SALES-DREPLACEMENT 7,000 10-0000-4460 SALES-BEEF CATTLE 75,000 10-0000-4460 SALES-BEEF CATTLE 75,000 10-0000-4460 SALES-BEEF CATTLE 75,000 10-0000-4460 SALES-MISC. FARM 15,000 10-0000-4403 INTEREST-INSURANCE 8,320 10-0000-4493 INTEREST-INSURANCE 261,070 10-0000-4500 FINES-TRAFFIC 45,000 10-0000-4501 FINES-TRAFFIC 500 10-0000-4502 FINES-RETURNED CHECK 500		-	
10-0000-4340 INDIRECT COST-FEDERAL PROG 101,000 10-0000-4342 INDIRECT COST RECOVERY-OTHER 80,000 10-0000-4344 PELL ADMINSTRATION 6.635 TOTAL GIFTS AND GRANTS 1,451,335 10-0000-4405 RENT- EDUC PROP 1,000 10-0000-4405 SALES-AUTO STICKERS 73,450 10-0000-4440 SALES-ID SCARDED PROPERTY 2,500 10-0000-4446 SALES-ID REPLACEMENT 70,000 10-0000-4460 SALES-BEF CATTLE 75,000 10-0000-4460 SALES-MISC. FARM 15,000 10-0000-4406 SALES-MISC. FARM 15,000 10-0000-4400 FINCERPRINT FEE 250 10-0000-4401 INTEREST-INSURANCE 8,320 10-0000-4403 INTEREST-OTHER 74,550 TOTAL SALES AND SERVICES 261,070 10-0000-4500 FINES-RETURNED CHECK 500 10-0000-4501 FINES-RETURENED CHECK 500 10-0000-4502 FINES-RETURED CHECK 500 10-0000-4503 FINES-LIBRARY 1,000 10-0000-4504 FINES-LIBRARY BOOKS 750 10			
10-0000-4342 INDIRECT COST RECOVERY-OTHER 80,000 10-0000-4344 PELL ADMINSTRATION 6,635 TOTAL GIFTS AND GRANTS 1,451,335 10-0000-4405 RENT- EDUC PROP 1,000 10-0000-4435 SALES-AUTO STICKERS 73,450 10-0000-4440 SALES-DISCARDED PROPERTY 2,500 10-0000-4446 SALES-ID REPLACEMENT 7,000 10-0000-4446 SALES-MISC. FARM 15,000 10-0000-4460 SALES-BEEF CATTLE 75,000 10-0000-4460 SALES-MISC. FARM 15,000 10-0000-4460 SALES-MISC. FARM 15,000 10-0000-4480 FINGERPRINT FEE 250 10-0000-4491 INTEREST-INSURANCE 8,320 10-0000-4500 FINES-TRAFFIC 45,000 10-0000-4501 FINES-TRAFFIC 45,000 10-0000-4501 FINES-RETURNED CHECK 500 10-0000-4502 FINES-RETURNED CHECK 500 10-0000-4503 FINES-LIBRARY 1,000 10-0000-4504 FINES-LOST LIBRARY BOOKS 750 10-0000-4503 FINES-LOST LIBRARY BOOKS 750			-
TOTAL GIFTS AND GRANTS 1,451,335 10-0000-4405 RENT- EDUC PROP 1,000 10-0000-4435 SALES-AUTO STICKERS 73,450 10-0000-4440 SALES-IDISCARDED PROPERTY 2,500 10-0000-4446 SALES-DISCARDED PROPERTY 2,500 10-0000-4448 REVENUE-COPY SERVICE(NON DEPT) 4,000 10-0000-4460 SALES-BEEF CATTLE 75,000 10-0000-4460 SALES-BEEF CATTLE 75,000 10-0000-4460 SALES-MISC. FARM 15,000 10-0000-4460 SALES-MISC. FARM 15,000 10-0000-4490 FINESERPRINT FEE 250 10-0000-4491 INTEREST-INSURANCE 8,320 10-0000-4493 INTEREST-INSURANCE 8,320 10-0000-4500 FINES-TRAFFIC 45,000 10-0000-4501 FINES-RETURNED CHECK 500 10-0000-4502 FINES-RETURNED CHECK 500 10-0000-4503 FINES-LOST LIBRARY 1,000 10-0000-4504 SALES TAX REBATES 100,000 10-0000-4505 SALES TAX REBATES 100,000 <td></td> <td>INDIRECT COST RECOVERY-OTHER</td> <td></td>		INDIRECT COST RECOVERY-OTHER	
10-0000-4405 RENT- EDUC PROP 1,000 10-0000-4435 SALES-AUTO STICKERS 73,450 10-0000-4440 SALES-DISCARDED PROPERTY 2,500 10-0000-4446 SALES-ID REPLACEMENT 7,000 10-0000-4446 SALES-BEFC CATTLE 7,000 10-0000-4460 SALES-BEEF CATTLE 75,000 10-0000-4466 SALES-MISC. FARM 15,000 10-0000-4480 FINGERPRINT FEE 250 10-0000-4491 INTEREST-INSURANCE 8,320 10-0000-4493 INTEREST-OTHER 74,550 TOTAL SALES AND SERVICES 261,070 10-0000-4500 FINES-TRAFFIC 45,000 10-0000-4501 FINES-TRAFFIC 45,000 10-0000-4502 FINES-RETURNED CHECK 500 10-0000-4503 FINES-LOST LIBRARY BOOKS 750 10-0000-4504 SALES AX REBATES 100,000 10-0000-4591 SALES TAX REBATES 100,000 10-0000-4592 PCARD/TRAVEL CARD REBATE 150,000 10-0000-4599 OTHER INCOME 65,000	10-0000-4344	PELL ADMINSTRATION	6,635
10-0000-4435 SALES-AUTO STICKERS 73,450 10-0000-4440 SALES-DISCARDED PROPERTY 2,500 10-0000-4446 SALES-ID REPLACEMENT 7,000 10-0000-4448 REVENUE-COPY SERVICE(NON DEPT) 4,000 10-0000-4460 SALES-BEEF CATTLE 75,000 10-0000-4460 SALES-MISC. FARM 15,000 10-0000-4460 SALES-MISC. FARM 15,000 10-0000-4480 FINGERPRINT FEE 250 10-0000-4491 INTEREST-INSURANCE 8,320 10-0000-4493 INTEREST-OTHER 74,550 TOTAL SALES AND SERVICES 261,070 10-0000-4500 FINES-TRAFFIC 45,000 10-0000-4501 FINES-TRAFFIC 45,000 10-0000-4502 FINES-RETURNED CHECK 500 10-0000-4503 FINES-LOST LIBRARY BOOKS 750 10-0000-4503 FINES-LOST LIBRARY BOOKS 750 10-0000-4591 SALES TAX REBATES 100,000 10-0000-4592 PCARD/TRAVEL CARD REBATE 150,000 10-0000-4599 OTHER INCOME 65,000 10-0000-4599 OTHER INCOME 65,000	TOTAL GIFTS A	AND GRANTS	1,451,335
10-0000-4440 SALES-DISCARDED PROPERTY 2,500 10-0000-4446 SALES-ID REPLACEMENT 7,000 10-0000-4448 REVENUE-COPY SERVICE(NON DEPT) 4,000 10-0000-4460 SALES-BEEF CATTLE 75,000 10-0000-4460 SALES-MISC. FARM 15,000 10-0000-4460 FINGERPRINT FEE 250 10-0000-4491 INTEREST-INSURANCE 8,320 10-0000-4493 INTEREST-OTHER 74,550 TOTAL SALES AND SERVICES 261,070 10-0000-4500 FINES-TRAFFIC 45,000 10-0000-4501 FINES-LIBRARY 1,000 10-0000-4502 FINES-RETURNED CHECK 500 10-0000-4503 FINES-LOST LIBRARY BOOKS 750 10-0000-4575 TESTING FEE 3,300 10-0000-4591 SALES TAX REBATES 100,000 10-0000-4592 PCARD/TRAVEL CARD REBATE 150,000 10-0000-4599 OTHER INCOME 65,000 10-1422-4530 NATURAL RESOURCE RESEARCH CTR 10,000	10-0000-4405	RENT- EDUC PROP	1,000
10-0000-4446 SALES-ID REPLACEMENT 7,000 10-0000-4448 REVENUE-COPY SERVICE(NON DEPT) 4,000 10-0000-4460 SALES-BEEF CATTLE 75,000 10-0000-4466 SALES-MISC. FARM 15,000 10-0000-4480 FINGERPRINT FEE 250 10-0000-4491 INTEREST-INSURANCE 8,320 10-0000-4493 INTEREST-OTHER 74,550 TOTAL SALES AND SERVICES 261,070 10-0000-4500 FINES-TRAFFIC 45,000 10-0000-4501 FINES-TRAFFIC 45,000 10-0000-4502 FINES-RETURNED CHECK 500 10-0000-4502 FINES-LOST LIBRARY BOOKS 750 10-0000-4503 FINES-LOST LIBRARY BOOKS 750 10-0000-4591 SALES TAX REBATES 100,000 10-0000-4592 PCARD/TRAVEL CARD REBATE 150,000 10-0000-4599 OTHER INCOME 65,000 10-1422-4530 NATURAL RESOURCE RESEARCH CTR 10,000	10-0000-4435	SALES-AUTO STICKERS	
10-0000-4448 REVENUE-COPY SERVICE(NON DEPT) 4,000 10-0000-4460 SALES-BEEF CATTLE 75,000 10-0000-4460 SALES-MISC. FARM 15,000 10-0000-4460 FINGERPRINT FEE 250 10-0000-4491 INTEREST-INSURANCE 8,320 10-0000-4493 INTEREST-OTHER 74,550 TOTAL SALES AND SERVICES 261,070 10-0000-4500 FINES-TRAFFIC 45,000 10-0000-4501 FINES-TRAFFIC 45,000 10-0000-4502 FINES-RAFFIC 45,000 10-0000-4503 FINES-LIBRARY 1,000 10-0000-4504 FINES-LOST LIBRARY BOOKS 750 10-0000-4505 TESTING FEE 3,300 10-0000-4591 SALES TAX REBATES 100,000 10-0000-4592 PCARD/TRAVEL CARD REBATE 150,000 10-0000-4592 PCARD/TRAVEL CARD REBATE 150,000 10-0000-4599 OTHER INCOME 65,000 10-1422-4530 NATURAL RESOURCE RESEARCH CTR 10,000			
10-0000-4460 SALES-BEEF CATTLE 75,000 10-0000-4466 SALES-MISC. FARM 15,000 10-0000-4480 FINGERPRINT FEE 250 10-0000-4491 INTEREST-INSURANCE 8,320 10-0000-4493 INTEREST-OTHER 74,550 TOTAL SALES AND SERVICES 261,070 10-0000-4500 FINES-TRAFFIC 45,000 10-0000-4501 FINES-TRAFFIC 45,000 10-0000-4502 FINES-RETURNED CHECK 500 10-0000-4503 FINES-LIBRARY 1,000 10-0000-4503 FINES-LOST LIBRARY BOOKS 750 10-0000-4503 FINES-LOST LIBRARY BOOKS 750 10-0000-4501 SALES TAX REBATES 100,000 10-0000-4592 PCARD/TRAVEL CARD REBATE 150,000 10-0000-4599 OTHER INCOME 65,000 10-1422-4530 NATURAL RESOURCE RESEARCH CTR 10,000			
10-0000-4466 SALES-MISC. FARM 15,000 10-0000-4480 FINGERPRINT FEE 250 10-0000-4491 INTEREST-INSURANCE 8,320 10-0000-4493 INTEREST-OTHER 74,550 TOTAL SALES AND SERVICES 261,070 10-0000-4500 FINES-TRAFFIC 45,000 10-0000-4501 FINES-TRAFFIC 45,000 10-0000-4502 FINES-RETURNED CHECK 500 10-0000-4503 FINES-RETURNED CHECK 500 10-0000-4503 FINES-LOST LIBRARY BOOKS 750 10-0000-4575 TESTING FEE 3,300 10-0000-4591 SALES TAX REBATES 100,000 10-0000-4592 PCARD/TRAVEL CARD REBATE 150,000 10-0000-4599 OTHER INCOME 65,000 10-1422-4530 NATURAL RESOURCE RESEARCH CTR 10,000 <td></td> <td></td> <td></td>			
10-0000-4480 FINGERPRINT FEE 250 10-0000-4491 INTEREST-INSURANCE 8,320 10-0000-4493 INTEREST-OTHER 74,550 TOTAL SALES AND SERVICES 261,070 10-0000-4500 FINES-TRAFFIC 45,000 10-0000-4501 FINES-TRAFFIC 45,000 10-0000-4502 FINES-RETURNED CHECK 500 10-0000-4503 FINES-LOST LIBRARY BOOKS 750 10-0000-4591 SALES TAX REBATES 100,000 10-0000-4592 PCARD/TRAVEL CARD REBATE 150,000 10-0000-4599 OTHER INCOME 65,000 10-1422-4530 NATURAL RESOURCE RESEARCH CTR 10,000			
10-0000-4493 INTEREST-OTHER 74,550 TOTAL SALES AND SERVICES 261,070 10-0000-4500 FINES-TRAFFIC 45,000 10-0000-4501 FINES-LIBRARY 1,000 10-0000-4502 FINES-RETURNED CHECK 500 10-0000-4503 FINES-LOST LIBRARY BOOKS 750 10-0000-4591 SALES TAX REBATES 3,300 10-0000-4592 PCARD/TRAVEL CARD REBATE 150,000 10-0000-4599 OTHER INCOME 65,000 10-1422-4530 NATURAL RESOURCE RESEARCH CTR 10,000			
TOTAL SALES AND SERVICES 261,070 10-0000-4500 FINES-TRAFFIC 45,000 10-0000-4501 FINES-LIBRARY 1,000 10-0000-4502 FINES-RETURNED CHECK 500 10-0000-4503 FINES-LOST LIBRARY BOOKS 750 10-0000-4575 TESTING FEE 3,300 10-0000-4591 SALES TAX REBATES 100,000 10-0000-4592 PCARD/TRAVEL CARD REBATE 150,000 10-0000-4599 OTHER INCOME 65,000 10-1422-4530 NATURAL RESOURCE RESEARCH CTR 10,000	10-0000-4491	INTEREST-INSURANCE	8,320
10-0000-4500 FINES-TRAFFIC 45,000 10-0000-4501 FINES-LIBRARY 1,000 10-0000-4502 FINES-RETURNED CHECK 500 10-0000-4503 FINES-LOST LIBRARY BOOKS 750 10-0000-4575 TESTING FEE 3,300 10-0000-4591 SALES TAX REBATES 100,000 10-0000-4592 PCARD/TRAVEL CARD REBATE 150,000 10-0000-4599 OTHER INCOME 65,000 10-1422-4530 NATURAL RESOURCE RESEARCH CTR 10,000	10-0000-4493	INTEREST-OTHER	74,550
10-000-4501 FINES-LIBRARY 1,000 10-000-4502 FINES-RETURNED CHECK 500 10-0000-4503 FINES-LOST LIBRARY BOOKS 750 10-0000-4575 TESTING FEE 3,300 10-0000-4591 SALES TAX REBATES 100,000 10-0000-4592 PCARD/TRAVEL CARD REBATE 150,000 10-0000-4599 OTHER INCOME 65,000 10-1422-4530 NATURAL RESOURCE RESEARCH CTR 10,000	TOTAL SALES	AND SERVICES	261,070
10-0000-4502 FINES-RETURNED CHECK 500 10-0000-4503 FINES-LOST LIBRARY BOOKS 750 10-0000-4575 TESTING FEE 3,300 10-0000-4591 SALES TAX REBATES 100,000 10-0000-4592 PCARD/TRAVEL CARD REBATE 150,000 10-0000-4599 OTHER INCOME 65,000 10-1422-4530 NATURAL RESOURCE RESEARCH CTR 10,000	10-0000-4500	FINES-TRAFFIC	45,000
10-0000-4503 FINES-LOST LIBRARY BOOKS 750 10-0000-4575 TESTING FEE 3,300 10-0000-4591 SALES TAX REBATES 100,000 10-0000-4592 PCARD/TRAVEL CARD REBATE 150,000 10-0000-4599 OTHER INCOME 65,000 10-1422-4530 NATURAL RESOURCE RESEARCH CTR 10,000			
10-0000-4575 TESTING FEE 3,300 10-0000-4591 SALES TAX REBATES 100,000 10-0000-4592 PCARD/TRAVEL CARD REBATE 150,000 10-0000-4599 OTHER INCOME 65,000 10-1422-4530 NATURAL RESOURCE RESEARCH CTR 10,000			
10-0000-4591 SALES TAX REBATES 100,000 10-0000-4592 PCARD/TRAVEL CARD REBATE 150,000 10-0000-4599 OTHER INCOME 65,000 10-1422-4530 NATURAL RESOURCE RESEARCH CTR 10,000			
10-0000-4592 PCARD/TRAVEL CARD REBATE 150,000 10-0000-4599 OTHER INCOME 65,000 10-1422-4530 NATURAL RESOURCE RESEARCH CTR 10,000			
10-0000-4599 OTHER INCOME 65,000 10-1422-4530 NATURAL RESOURCE RESEARCH CTR 10,000			
10-1422-4530NATURAL RESOURCE RESEARCH CTR10,000			
TOTAL OTHER INCOME 375,550			
	TOTAL OTHER	INCOME	375,550

Account	Account Title	Amount
10-1461-4483	REVENUE:ONLINE COURSE DELIVERY	25,000
10-3196-4439	SALES-MERCHANDISE	65,000
		90,000
TOTAL EDUCA	\$ 52,632,832	

Account	Department	Account Title	Amount
20-0000-4310	AUXILIARY	FEDERAL CWSP	\$ 147,973
20-1010-4090	ATHLETIC ADMINISTRATION	ATHLETIC FEE	1,891,340
20-1012-4477	FOOTBALL	GATE RECEIPTS	20,000
20-1013-4477	MEN'S BASKETBALL	GATE RECEIPTS	5,000
20-1014-4477	BASEBALL	GATE RECEIPTS	2,000
20-1025-4425	CONCESSIONS	SALES-CONCESSION	35,000
20-1027-4477	SOFTBALL	GATE RECEIPTS	1,000
20-2000-4173 20-2000-4410 20-2000-4427 20-2000-4510 20-2000-4579	STUDENT HOUSING	UV SERVICE FEE ROOM AND BOARD CREDITS CAMPS AND CONFERENCES DEPOSIT FORFEITS HOUSING TERMINATION FEE	135,660 (1,193,025) 7,500 8,210 13,980 (1,027,675)
20-2001-4173	UNIVERSITY COURT	UV SERVICE FEE	880
20-2002-4173 20-2002-4411	MULERIDER POINTE APARTMENTS	UV SERVICE FEE RENT-STUDENT APARTMENT	7,830 215,890
20-2009-4410 20-2009-4413	UNIVERSITY HALL	RENT-RESIDENT HALL RENT-RESIDENCE HALL (SUMMER)	223,720 352,210 750 352,960
20-2010-4410 20-2010-4413	HONORS HALL-NORTH	RENT-RESIDENT HALL RENT-RESIDENCE HALL (SUMMER)	230,680 4,550
20-2011-4410 20-2011-4413	GREENE HALL	RENT-RESIDENT HALL RENT-RESIDENCE HALL (SUMMER)	235,230 521,840 1,400
			523,240

Account	Department	Account Title	Amount
20-2012-4410	TALBOT HALL	RENT-RESIDENT HALL	393,130
20-2013-4410	TALLEY HALL	RENT-RESIDENT HALL	525,720
20-2014-4410 20-2014-4413	HONORS HALL-SOUTH	RENT-RESIDENT HALL RENT-RESIDENCE HALL (SUMMER)	261,510 4,700
		-	266,210
20-2015-4410	BUSSEY HALL	RENT-RESIDENT HALL	511,310
20-2016-4410	HARROD HALL	RENT-RESIDENT HALL	367,130
20-2019-4410	FINCHER HALL	RENT-RESIDENT HALL	289,400
20-2022-4173	EFFICIENCY QUAD	UV SERVICE FEE	270
20-2027-4410	EICHENBERGER HALL	RENT-RESIDENT HALL	187,610
20-2028-4410	BURNS HARSH HALL	RENT-RESIDENT HALL	323,170
20-2030-4173 20-2030-4411 20-2030-4579	UNIVERSITY VILLAGE	UV SERVICE FEE RENT-STUDENT APARTMENT HOUSING TERMINATION FEE	31,980 1,429,420 5,500
		-	1,466,900
20-3011-4412	FACULTY HOUSING	RENT-FACULTY HOUSING	17,585
20-4011-4426 20-4011-4428 20-4011-4437	CAFETERIA	SALES-STUDENT MEALS CAFETERIA COMMISSIONS CONTRACT MAINTENANCE REIMBURSE	4,638,436 139,153 39,375
		-	4,816,964
20-4014-4431	VENDING-SNACK	SALES-VENDING SNACKS	4,375
20-4016-4430	VENDING-COKE/PEPSI	SALES-VENDING DRINKS	20,000
20-5021-4405	REYNOLDS CENTER	RENT- EDUC PROP	4,310

Account	Department	Account Title	Amount
20-5030-4408 20-5030-4425	STORY ARENA	RENT - STORY ARENA SALES-CONCESSION	 3,500 4,000
			 7,500
20-6011-4420	BOOKSTORE	COMMISSION SALES	 240,000
20-7011-4402 20-7011-4478 20-7011-4599	POST OFFICE	RENT - POST OFFICE POSTAGE SALES OTHER INCOME	 5,500 110,000 1,250
			 116,750
20-8011-4147 20-8011-4471	HEALTH SERVICES	OTHER FEE-STUDENT HEALTH FEE REVENUE-HEALTH SERVICES	 497,720 4,750
			 502,470
20-9011-4092	BRAY	STUDENT PUBLICATION FEE	 46,690
20-9013-4091	STUDENT ACTIVITIES	STUDENT ACTIVITY FEE	 398,180
TOTAL AUXILI	ARY REVENUES		\$ 12,916,342
58-0000-4493	PRIVATIZED HOUSING	INTEREST-OTHER	\$ 2,370
58-2023-4410	COLUMBIA RESIDENCE HALL	RENT-RESIDENT HALL	426,140
58-2025-4410	MAGNOLIA RESIDENCE HALL	RENT-RESIDENT HALL	419,450
58-2027-4410	ARKANSAS HALL	RENT-RESIDENT HALL	 421,120
TOTAL FOR PF	RIVATIZED HOUSING		\$ 1,269,080
TOTAL REVEN	UES		\$ 66,818,254

Account	Department	Account Title	Amount
10-1113-5010 10-1114-5010 10-1211-5010	ACCOUNTING/ECON/FINANCE MANAGEMENT/MARKETING/MIS TEACHER EDUCATION	TEACHING SALARIES	\$ 669,453 910,778 355,019
10-1214-5010 10-1221-5010 10-1311-5010 10-1314-5010	COUNSELING & PROF STUDIES HKR ART PERFORMING ARTS & MASS COMM		385,224 686,703 341,748 630,766
10-1321-5010 10-1331-5010 10-1332-5010 10-1411-5010	LANGUAGES HISTORY BEHAVIORAL/SOCIAL SCIENCES AGRICULTURE		680,716 393,018 403,272 441,519
10-1412-5010 10-1413-5010 10-1417-5010 10-1420-5010	BIOLOGY NURSING PUBLIC HEALTH ENGINEERING & PHYSICS		528,456 949,257 60,000 517,180
10-1421-5010 10-1432-5010 10-1433-5010 10-5116-5010	BIOCHEMISTRY & CHEMISTRY MATH & COMPUTER SCIENCE FRESH. RETENTION COURSES RESIDENTIAL LEARNING COMMUN.		 364,993 889,968 24,116 5,100
TOTAL FOR TE	EACHING SALARIES		\$ 9,237,286
10-1110-5011 10-1210-5011 10-1310-5011 10-1410-5011	RANKIN COLLEGE OF BUSINESS COLLEGE OF EDUCATION COLLEGE OF LIBERAL & PERF ARTS COLLEGE OF SCI & ENGINEERING	SUMMER TEACHING-S1	\$ 43,804 44,846 76,836 52,802
			 218,288
10-1110-5012 10-1210-5012 10-1310-5012 10-1410-5012	RANKIN COLLEGE OF BUSINESS COLLEGE OF EDUCATION COLLEGE OF LIBERAL & PERF ARTS COLLEGE OF SCI & ENGINEERING	SUMMER TEACHING-S2	 43,804 44,846 76,836 52,802
TOTAL FOR SU	JMMER TEACHING SALARIES		\$ 218,288 436,576
10-1110-5013 10-1210-5013 10-1310-5013 10-1410-5013	RANKIN COLLEGE OF BUSINESS COLLEGE OF EDUCATION COLLEGE OF LIBERAL & PERF ARTS COLLEGE OF SCI & ENGINEERING	OVERLOAD PAY-FALL	\$ 8,500 15,000 12,650 11,500
			 47,650

Department	Account Title	A	mount
RANKIN COLLEGE OF BUSINESS COLLEGE OF EDUCATION COLLEGE OF LIBERAL & PERF ARTS COLLEGE OF SCI & ENGINEERING	OVERLOAD PAY-SPRING		8,500 15,000 15,050 11,500
			50,050
/ERLOAD PAY		\$	97,700
RANKIN COLLEGE OF BUSINESS COLLEGE OF EDUCATION TEACHER EDUCATION ADMISS, FIELD EXP, & LICENSURE COUNSELING & PROF STUDIES HKR COLLEGE OF LIBERAL & PERF ARTS TRANSITIONAL STUDIES BEHAVIORAL/SOCIAL SCIENCES COLLEGE OF SCI & ENGINEERING AGRICULTURE NURSING MATH & COMPUTER SCIENCE SCHOOL OF GRADUATE STUDIES LIBRARY FARM/DAIRY SAU AQUATIC CENTER INFORMATION TECH SERVICES TECHNOLOGY COMPUTER LAB ADVISING CENTER OFFICE OF STUDENT LIFE STUDENT ACTIVITIES DEPARTMENT OF CAREER SERVICES TESTING/DISABILITY SERVICES COUNSELING SERVICES EARLY INTERVENTION SERVICES FINANCIAL AID BUSINESS OFFICE ENROLLMENT SERVICES OFFICE OF INTERNATIONAL STU REGISTRAR AGENCY TRANSFERS PRESIDENT VP ACADEMIC AFFAIRS VP FINANCE VP STUDENT AFFAIRS OFFICE OF ACCOUNTING HUMAN RESOURCES OFFICE OF PURCHASING/PAYROLL TELEPHONE - ENROLLMENT MOTOR POOL UNIVERSITY POLICE POLICE - PUBLIC SAFETY FEE ADMINISTRATIVE TECHNOLOGY	CLASSIFIED SALARIES	\$	26,823 28,773 13,680 23,412 13,680 22,800 27,104 11,400 22,800 49,257 22,433 23,412 22,433 22,433 22,433 22,433 22,433 22,433 22,433 22,433 22,433 22,433 22,433 22,433 22,433 22,433 22,5268 145,447 48,624 26,000 25,268 54,247 11,000 25,268 54,247 11,000 25,268 54,247 11,000 269,926 107,073 54,727 28,000 94,479 23,412 45,071 46,070 29,838 80,239 77,616 28,728 99,640 22,800 38,589 234,966 35,700 49,854
	RANKIN COLLEGE OF BUSINESS COLLEGE OF EDUCATION COLLEGE OF LIBERAL & PERF ARTS COLLEGE OF SCI & ENGINEERING /ERLOAD PAY RANKIN COLLEGE OF BUSINESS COLLEGE OF EDUCATION TEACHER EDUCATION ADMISS, FIELD EXP, & LICENSURE COUNSELING & PROF STUDIES HKR COLLEGE OF LIBERAL & PERF ARTS TRANSITIONAL STUDIES BEHAVIORAL/SOCIAL SCIENCES COLLEGE OF SCI & ENGINEERING AGRICULTURE NURSING MATH & COMPUTER SCIENCE SCHOOL OF GRADUATE STUDIES LIBRARY FARM/DAIRY SAU AQUATIC CENTER INFORMATION TECH SERVICES TECHNOLOGY COMPUTER LAB ADVISING CENTER OFFICE OF STUDENT LIFE STUDENT ACTIVITIES DEPARTMENT OF CAREER SERVICES TESTING/DISABILITY SERVICES COUNSELING SERVICES EARLY INTERVENTION SERVICES FINANCIAL AID BUSINESS OFFICE ENROLLMENT SERVICES OFFICE OF INTERNATIONAL STU REGISTRAR AGENCY TRANSFERS PRESIDENT VP ACADEMIC AFFAIRS VP FINANCE VP STUDENT AFFAIRS OFFICE OF ACCOUNTING HUMAN RESOURCES OFFICE OF PURCHASING/PAYROLL TELEPHONE - ENROLLMENT MOTOR POOL UNIVERSITY POLICE	RANKIN COLLEGE OF BUSINESS COLLEGE OF EDUCATION COLLEGE OF LIBERAL & PERF ARTS COLLEGE OF SCI & ENGINEERING ///////////////////////////////////	RANKIN COLLEGE OF BUSINESS COLLEGE OF EDUCATION COLLEGE OF LIBERAL & PERF ARTS COLLEGE OF SUSINESS COLLEGE OF SUSINESS COLLEGE OF SUSINESS COLLEGE OF BUSINESS COLLEGE OF BUSINESS COLLEGE OF EDUCATION TEACHER EDUCATION ADMISS, FIELD EXP, & LICENSURE COUNSELING & PROF STUDIES HKR COLLEGE OF LIBERAL & PERF ARTS TRANSITIONAL STUDIES BEHAVIORALSOCIAL SCIENCES COLLEGE OF SUSINESS COLLEGE OF SUSINESS COLUSING CENTER OFFICE OF SUSINESS SUSING CENTER OFFICE OF SUSINES SUSINESS COUNSELING SERVICES TESTING/DARLITY SERVICES TESTING/SABILITY SERVICES COUNSELING SERVICES CO

Account	Department	Account Title	Amount
10-6410-5015	ALUMNI		23,695
10-6420-5015	SAU FOUNDATION		66,225
10-6421-5015	DEVELOPMENT		27,440
10-6439-5015	COMMUNICATIONS (WEB)		28,000
10-6440-5015	COMMUNICATIONS CENTER		60,020
10-7100-5015	PLANT ADMINISTRATION		114,060
10-7200-5015	BUILDING MAINT.		44,909
10-7210-5015	CARPENTRY SHOP		111,327
10-7215-5015			69,436 25,205
10-7220-5015 10-7225-5015	HVAC SHOP PAINT SHOP		25,395 29,251
10-7230-5015	PLUMBING SHOP		63,210
10-7300-5015	CUSTODIAL		53,513
10-7500-5015	GROUNDS MAINT.		183,869
TOTAL FOR ED	DUCATIONAL		3,067,455
20-1010-5015	ATHLETIC ADMINISTRATION	CLASSIFIED SALARIES	30,499
20-2000-5015	STUDENT HOUSING		28,481
20-7011-5015	POST OFFICE		68,880
20-8011-5015	HEALTH SERVICES		23,412
20-9011-5015	BRAY		2,000
TOTAL FOR AU	JXILIARY		153,272
TOTAL FOR CL	ASSIFIED SALARIES		\$ 3,220,727
10-0000-5019	CURRENT E & G	CAREER SERVICE BONUS	\$ 90,000
10-1110-5020	RANKIN COLLEGE OF BUSINESS	ADMINISTRATIVE SALARIES	\$ 118,575
10-1113-5020	ACCOUNTING/ECON/FINANCE		4,500
10-1114-5020	MANAGEMENT/MARKETING/MIS		13,500
10-1210-5020	COLLEGE OF EDUCATION		58,750
10-1211-5020	TEACHER EDUCATION		4,500
10-1214-5020	COUNSELING & PROF STUDIES		15,000
10-1221-5020	HKR		12,000
10-1225-5020	COLLEGE OF EDU-ASSESS-NCATE		2,500
10-1310-5020	COLLEGE OF LIBERAL & PERF ARTS		91,161
10-1311-5020	ART		4,500
10-1314-5020	PERFORMING ARTS & MASS COMM		55,000
10-1321-5020	LANGUAGES		4,500
10-1323-5020	WRITING CENTER		27,894
10-1324-5020	TRANSITIONAL STUDIES		8,000
10-1325-5020	ESL-ENGLISH AS A 2ND LANGUAGE		36,204
10-1331-5020	HISTORY		2,500
10-1332-5020	BEHAVIORAL/SOCIAL SCIENCES		4,500
10-1410-5020 10-1411-5020	COLLEGE OF SCI & ENGINEERING AGRICULTURE		100,000
10-1411-5020	BIOLOGY		3,000 4,500
10-1412-5020	NURSING		4,500 68,500
10-1413-5020	ENGINEERING & PHYSICS		46,500
10-1421-5020	BIOCHEMISTRY & CHEMISTRY		2,500

Account	Department	Account Title	Amount
10-1422-5020	NATURAL RESOURCE RESEARCH CTR		47,096
10-1432-5020	MATH & COMPUTER SCIENCE		11,500
10-1450-5020	HONORS COLLEGE		74,712
10-1463-5020	CENTER FOR ECONOMIC EDUCATION		18,983
10-1485-5020	CONCURRENT		65,000
10-1510-5020	SCHOOL OF GRADUATE STUDIES		188,250
10-1520-5020	UNIVERSITY STUDIES		12,750
10-2361-5020	C/S SMALL BUSINESS DEV-FY20		18,197
10-2362-5020	C/S SMALL BUSINESS DEV-FY21		18,197
10-3050-5020	ECONOMIC DEVELOPMENT		10,200
10-3196-5020	SAU ON THE SQUARE		30,000
10-3200-5020	VISTA PROGRAM		36,000
10-4000-5020	ACADEMIC SUPPORT		43,657
10-4010-5020	LIBRARY		232,498
10-4300-5020	FARM/DAIRY		92,208
10-4517-5020	ACADEMIC ACCREDITATION		5,000
10-4518-5020	INSTITUTIONAL EFFECTIVENESS		75,949
10-4519-5020	CQI CONTINUOUS IMPROVEMENT		25,000
10-4521-5020	TITLE IX		5,000
10-4523-5020	INFORMATION TECH SERVICES		235,742
10-4530-5020	TECHNOLOGY COMPUTER LAB		143,097
10-4570-5020	ADVISING CENTER		168,565
10-4572-5020	ACADEMIC ADVISORS		144,528
10-4575-5020			57,096
10-5100-5020			80,700
10-5110-5020			87,610
10-5116-5020 10-5125-5020	RESIDENTIAL LEARNING COMMUN. MULTICULTURAL SERVICES		1,200
10-5220-5020	CHEERLEADERS		59,783 4,000
10-5225-5020	MULERIDER ACTIVITY CENTER		4,000 56,943
10-5300-5020	DEPARTMENT OF CAREER SERVICES		45,198
10-5310-5020	TESTING/DISABILITY SERVICES		45,118
10-5311-5020	COUNSELING SERVICES		166,114
10-5318-5020	EARLY INTERVENTION SERVICES		70,150
10-5400-5020	FINANCIAL AID		69,092
10-5425-5020	BUSINESS OFFICE		50.000
10-5450-5020	STUDENT AID COMPLIANCE		6,000
10-5500-5020	ENROLLMENT SERVICES		389,443
10-5504-5020	UNIVERSITY OUTREACH-TEXARKANA		50,000
10-5505-5020	OFFICE OF INTERNATIONAL STU		90,600
10-5550-5020	STUDENT SUCCESS		82,000
10-5600-5020	REGISTRAR		124,993
10-6110-5020	PRESIDENT		235,000
10-6116-5020	EXTERNAL RELATIONS		76,500
10-6120-5020	VP ACADEMIC AFFAIRS		171,666
10-6130-5020	VP ADMIN/LEGAL COUNSEL		136,962
10-6135-5020	VP FINANCE		135,469
10-6140-5020	VP STUDENT AFFAIRS		176,599
10-6160-5020	INSTITUTIONAL RESEARCH		66,300
10-6200-5020	OFFICE OF ACCOUNTING		70,380
10-6300-5020	HUMAN RESOURCES		58,038
10-6305-5020	OFFICE OF PURCHASING/PAYROLL		55,000
10-6330-5020	UNIVERSITY POLICE		134,669
10-6400-5020	ADMINISTRATIVE TECHNOLOGY		43,657
10-6410-5020	ALUMNI		116,460

Account	Department	Account Title		Amount
10-6420-5020	SAU FOUNDATION			79,560
10-6421-5020	DEVELOPMENT			264,545
10-6439-5020	COMMUNICATIONS (WEB)			69,020
10-6440-5020	COMMUNICATIONS CENTER			221,475
10-7100-5020	PLANT ADMINISTRATION			269,938
10-7220-5020	HVAC SHOP			60,000
TOTAL FOR ED	UCATIONAL & GENERAL			6,367,991
20-1010-5020	ATHLETIC ADMINISTRATION	ADMINISTRATIVE SALARIES		248,784
20-1011-5020	SPORTS INFORMATION			72,000
20-1012-5020	FOOTBALL			170,926
20-1013-5020	MEN'S BASKETBALL			54,607
20-1014-5020	BASEBALL			76,630
20-1016-5020	WOMEN'S BASKETBALL			53,000
20-1017-5020	VOLLEYBALL			25,000
20-1018-5020	MEN'S TENNIS			27,000
20-1019-5020	MEN'S GOLF			11,993
20-1020-5020	ATHLETIC TRAINER			38,752
20-1022-5020				33,088
20-1023-5020 20-1027-5020	MEN'S CROSS COUNTRY/TRACK SOFTBALL			36,669
20-1027-5020	WOMEN'S CROSS COUNTRY/TRACK			79,348 66,669
20-1029-5020	WOMEN'S GOLF			11,993
20-1035-5020	WOMEN'S TENNIS			27,000
20-1036-5020	JV SOFTBALL			31,000
20-2000-5020	STUDENT HOUSING			311,384
20-5021-5020	REYNOLDS CENTER			49,429
20-5030-5020	STORY ARENA			33,088
20-8011-5020	HEALTH SERVICES			169,475
20-9082-5020	BAND CAMP			7,221
20-9405-5020	TRAP SHOOTING			25,000
58-2023-5020	COLUMBIA RESIDENCE HALL			6,000
58-2025-5020	MAGNOLIA RESIDENCE HALL			6,000
58-2027-5020	ARKANSAS HALL			6,000
TOTAL FOR AU	IXILIARY			1,678,056
TOTAL FOR AD	MINISTRATIVE SALARIES		\$	8,046,047
10-0000-5040	CURRENT E & G	SALARY CONTINGENCY	\$	25,000
			<u> </u>	
10-1110-5045	RANKIN COLLEGE OF BUSINESS	ADJUNCTS *	\$	62,900
10-1210-5045	COLLEGE OF EDUCATION			328,300
10-1310-5045	COLLEGE OF LIBERAL & PERF ARTS			266,200
10-1410-5045	COLLEGE OF SCI & ENGINEERING			231,300
10-1433-5045	FRESH. RETENTION COURSES			111,800
TOTAL FOR AD	Allocate Fall 5045, Spring 5046, Summer I 5047 JUNCTS	, and Summer II 5048	\$	1,000,500
TOTAL FOR RE	GULAR SALARIES		\$	22,153,836

SOUTHERN ARKANSAS UNIVERSITY E & G AND AUXILIARY EXPENSE REPORT GRADUATE ASSISTANTS AND EXTRA HELP FOR THE YEAR ENDED JUNE 30, 2021

Account	Department	Account Title	ŀ	Amount
10-1510-5025	SCHOOL OF GRADUATE STUDIES	GRADUATE ASSISTANTS	\$	278,540
20-1010-5025	ATHLETIC ADMINISTRATION	GRADUATE ASSISTANTS		122,560
20-2000-5025	STUDENT HOUSING			30,830
20-5115-5025	BRUCE CENTER ACTIVITY CENTER			6,720
20-9013-5025	STUDENT ACTIVITIES			25,450
TOTAL FOR AU	JXILIARY - GRADUATE ASSISTANTS			185,560
TOTAL FOR G	RADUATE ASSISTANTS		\$	464,100
10-1110-5030	RANKIN COLLEGE OF BUSINESS	EXTRA HELP SALARIES	\$	500
10-1210-5030	COLLEGE OF EDUCATION		Ψ	1,700
10-1310-5030	COLLEGE OF LIBERAL & PERF ARTS			1,400
10-1314-5030	PERFORMING ARTS & MASS COMM			4,100
10-1316-5030	THEATRE PRODUCTION			1,000
10-1321-5030	LANGUAGES			8,000
10-1325-5030	ESL-ENGLISH AS A 2ND LANGUAGE			10,000
10-1410-5030	COLLEGE OF SCI & ENGINEERING			1,000
10-1411-5030	AGRICULTURE			1,000
10-1412-5030 10-1413-5030	BIOLOGY NURSING			1,000 500
10-1422-5030	NATURAL RESOURCE RESEARCH CTR			2,500
10-1432-5030	MATH & COMPUTER SCIENCE			1,000
10-1450-5030	HONORS COLLEGE			500
10-1510-5030	SCHOOL OF GRADUATE STUDIES			1,000
10-3195-5030	COMMUNITY ENRICHMENT			500
10-3196-5030	SAU ON THE SQUARE			7,500
10-3461-5030	COMMUNITY EDUCATION			7,500
10-4010-5030	LIBRARY FARM/DAIRY			500
10-4300-5030 10-4517-5030	ACADEMIC ACCREDITATION			10,000 1,000
10-4518-5030	INSTITUTIONAL EFFECTIVENESS			5,000
10-4521-5030	TITLE IX			5,800
10-4530-5030	TECHNOLOGY COMPUTER LAB			2,902
10-4575-5030	DISTANCE LEARNING			500
10-5100-5030	OFFICE OF STUDENT LIFE			1,000
10-5200-5030	INTRAMURALS			3,000
10-5220-5030	CHEERLEADERS			1,300
10-5225-5030				1,000
10-5318-5030	EARLY INTERVENTION SERVICES			1,000
10-5400-5030 10-5425-5030	FINANCIAL AID BUSINESS OFFICE			30,000 25,000
10-5500-5030	ENROLLMENT SERVICES			5,000
10-5505-5030	OFFICE OF INTERNATIONAL STU			3,500
10-5560-5030	FRESHMEN ORIENTATION (BAM)			6,000
10-6120-5030	VP ACADEMIC AFFAIRS			1,000
10-6140-5030	VP STUDENT AFFAIRS			1,000
10-6180-5030	OVERSTREET			1,000
10-6300-5030	HUMAN RESOURCES			15,000
10-6330-5030				10,000
10-6421-5030	DEVELOPMENT			40,000

SOUTHERN ARKANSAS UNIVERSITY E & G AND AUXILIARY EXPENSE REPORT GRADUATE ASSISTANTS AND EXTRA HELP FOR THE YEAR ENDED JUNE 30, 2021

Account	Department	Account Title	A	mount
10-6440-5030 10-6442-5030 10-6450-5030	COMMUNICATIONS CENTER COPY CENTER COMMENCEMENT			1,000 10,000 500
10-7100-5030 10-7200-5030 10-7300-5030 10-7500-5030	PLANT ADMINISTRATION BUILDING MAINT. CUSTODIAL GROUNDS MAINT.			17,800 45,000 3,427 2,670
TOTAL FOR E	& G - EXTRA HELP SALARIES			301,599
20-2000-5030 20-5021-5030 20-5030-5030 20-8011-5030	STUDENT HOUSING REYNOLDS CENTER STORY ARENA HEALTH SERVICES	EXTRA HELP SALARIES		77,000 1,000 2,500 12,000
TOTAL FOR AU	IXILIARY - EXTRA HELP SALARIES			92,500
TOTAL FOR EX	(TRA HELP SALARIES		\$	394,099
TOTAL FOR GF	RADUATE ASSISTANTS AND EXTRA HELP S	ALARIES	\$	858,199

Account	Department	Account Title		Amount
10-1110-5130	RANKIN COLLEGE OF BUSINESS	STUDENT LABOR *	\$	5,460
10-1113-5130	ACCOUNTING/ECON/FINANCE		·	7,250
10-1114-5130	MANAGEMENT/MARKETING/MIS			6,620
10-1210-5130	COLLEGE OF EDUCATION			8,110
10-1211-5130	TEACHER EDUCATION			4,050
10-1214-5130	COUNSELING & PROF STUDIES			2,870
10-1221-5130	HKR			5,680
10-1223-5130	ATHLETIC TRAINING			2,290
10-1310-5130	COLLEGE OF LIBERAL & PERF ARTS			4,250
10-1311-5130	ART			4,630
10-1316-5130	THEATRE PRODUCTION			26,270
10-1318-5130	BAND			11,550
10-1319-5130	CHOIR			1,750
10-1320-5130	JAZZ BAND			1,170
10-1321-5130	LANGUAGES			17,360
10-1323-5130	WRITING CENTER			13,970
10-1325-5130	ESL-ENGLISH AS A 2ND LANGUAGE			1,030
10-1331-5130	HISTORY			16,590
10-1332-5130	BEHAVIORAL/SOCIAL SCIENCES			12,730
10-1410-5130	COLLEGE OF SCI & ENGINEERING			7,170
10-1411-5130	AGRICULTURE			7,290
10-1412-5130	BIOLOGY			19,710
10-1413-5130	NURSING			11,830
10-1414-5130	VO AGRI			1,100
10-1420-5130	ENGINEERING & PHYSICS			5,290
10-1421-5130	BIOCHEMISTRY & CHEMISTRY			6,620
10-1422-5130	NATURAL RESOURCE RESEARCH CTR			15,610
10-1432-5130	MATH & COMPUTER SCIENCE			7,660
10-1433-5130	FRESH. RETENTION COURSES			15,240
10-1450-5130	HONORS COLLEGE			1,020
10-2310-5130	C/S UPWARD BOUND			3,100
10-3010-5130	GOLDEN TRIANGLE			550
10-3150-5130	MAGNOLIA CHRB-HUD			550
10-3196-5130	SAU ON THE SQUARE			26,550
10-4010-5130	LIBRARY			79,310
10-4110-5130	MULTIMEDIA TECHNOLOGY			2,040
10-4300-5130	FARM/DAIRY			81,940
10-4350-5130	SAU AQUATIC CENTER			16,100
10-4432-5130	MATH LAB			2,650
10-4521-5130	TITLE IX			1,250
10-4530-5130	TECHNOLOGY COMPUTER LAB			18,210
10-4570-5130	ADVISING CENTER			11,540
10-5100-5130				11,210
10-5110-5130	STUDENT ACTIVITIES			11,810
10-5120-5130				21,300
10-5125-5130				11,230
10-5130-5130	ACTIVITIES SET UP			3,110
10-5200-5130				18,080 166 050
10-5225-5130	MULERIDER ACTIVITY CENTER			166,950 5 270
10-5300-5130	DEPARTMENT OF CAREER SERVICES			5,270 8,050
10-5310-5130 10-5311-5130	TESTING/DISABILITY SERVICES COUNSELING SERVICES			8,050 2,890
10-5311-5130	ADA			2,890 3,140
10-5312-5130	ADA ADAPT			1,070
10-5318-5130	EARLY INTERVENTION SERVICES			16,360
10-0010-0100				10,000

Account	Department	Account Title	Amount
10-5400-5130	FINANCIAL AID		33,580
10-5500-5130	ENROLLMENT SERVICES		18,490
10-5505-5130	OFFICE OF INTERNATIONAL STU		7,630
10-5550-5130	STUDENT SUCCESS		6,830
10-5560-5130	FRESHMEN ORIENTATION (BAM)		4,100
10-5600-5130	REGISTRAR		20,320
10-6110-5130	PRESIDENT		13,800
10-6120-5130	VP ACADEMIC AFFAIRS		8,380
10-6180-5130	OVERSTREET		18,880
10-6200-5130	OFFICE OF ACCOUNTING		4,630
10-6300-5130	HUMAN RESOURCES		12,530
10-6305-5130	OFFICE OF PURCHASING/PAYROLL		8,200
10-6312-5130	TELEPHONE - ENROLLMENT		4,410
10-6320-5130	MOTOR POOL		2,250
10-6330-5130	UNIVERSITY POLICE		15,990
10-6410-5130	ALUMNI		7,640
10-6420-5130	SAU FOUNDATION		3,970
10-6421-5130	DEVELOPMENT		4,100
10-6430-5130	MEDIA RELATIONS		1,100
10-6439-5130	COMMUNICATIONS (WEB)		5,620
10-6442-5130	COPY CENTER		13,390
10-6445-5130	PHOTO/VIDEO		2,210
10-6446-5130	SATELLITE COPIERS		1,760
10-7100-5130			11,230
10-7210-5130	CARPENTRY SHOP		4,540
10-7215-5130 10-7220-5130	ELECTRICAL SHOP HVAC SHOP		3,450
10-7220-5130	PAINT SHOP		2,750
10-7230-5130	PLUMBING SHOP		6,150 2,370
10-7300-5130	CUSTODIAL		6,500
10-7500-5130	GROUNDS MAINT.		16,490
10-7501-5130	LITTER CONTROL		4,810
TOTAL FOR ED	DUCATIONAL & GENERAL		1,054,530
00 4040 5400			70.000
20-1010-5130	ATHLETIC ADMINISTRATION	STUDENT LABOR *	76,908
20-1013-5130	MEN'S BASKETBALL		4,810
20-2000-5130 20-2002-5130	STUDENT HOUSING MULERIDER POINTE APARTMENTS		13,890
	UNIVERSITY HALL		3,260
20-2009-5130 20-2010-5130	HONORS HALL-NORTH		17,975 17,975
20-2010-5130	GREENE HALL		17,975
20-2011-5130	TALBOT HALL		17,975
20-2012-5130	TALLEY HALL		17,975
20-2014-5130	HONORS HALL-SOUTH		17,975
20-2015-5130	BUSSEY HALL		17,975
20-2016-5130	HARROD HALL		17,975
20-2019-5130	FINCHER HALL		17,975
20-2027-5130	EICHENBERGER HALL		17,975
20-2028-5130	BURNS HARSH HALL		17,975
20-2030-5130	UNIVERSITY VILLAGE		11,250
20-5021-5130	REYNOLDS CENTER		47,870
20-5030-5130	STORY ARENA		7,170
20-5114-5130	INTERNATIONAL STUDENTS CENTER		6,470

Account	Department	Account Title	Amount
20-5115-5130	BRUCE CENTER ACTIVITY CENTER		17,590
20-7011-5130	POST OFFICE		8,500
20-8011-5130	HEALTH SERVICES		5,480
20-9011-5130	BRAY		10,000
20-9012-5130	MULERIDER		2,210
20-9405-5130	TRAP SHOOTING		 3,570
TOTAL FOR AU	JXILIARY		 416,703
58-2023-5130	COLUMBIA RESIDENCE HALL	STUDENT LABOR *	17,975
58-2025-5130	MAGNOLIA RESIDENCE HALL		17,975
58-2027-5130	ARKANSAS HALL		 17,975
			 53,925
	* Allocate Federal 5130 ar	nd Regular 5140	
TOTAL FOR ST	UDENT LABOR	-	\$ 1,525,158

SOUTHERN ARKANSAS UNIVERSITY E & G AND AUXILIARY EXPENSE REPORT FRINGE BENEFITS FOR THE YEAR ENDED JUNE 30, 2021

Account	Department	Account Title		Amount
10-0000-5900	CURRENT E & G	ALLOCATED FRINGES	\$	10,385
10-1110-5900	RANKIN COLLEGE OF BUSINESS		Ψ	80,147
10-1113-5900	ACCOUNTING/ECON/FINANCE			204,570
10-1114-5900	MANAGEMENT/MARKETING/MIS			280,553
10-1210-5900	COLLEGE OF EDUCATION			85,077
10-1211-5900	TEACHER EDUCATION			113,280
10-1212-5900	ADMISS, FIELD EXP, & LICENSURE			7,106
10-1214-5900	COUNSELING & PROF STUDIES			125,635
10-1221-5900	HKR			219,003
10-1225-5900	COLLEGE OF EDU-ASSESS-NCATE			759
10-1310-5900	COLLEGE OF LIBERAL & PERF ARTS			108,937
10-1311-5900	ART			105,099
10-1314-5900	PERFORMING ARTS & MASS COMM			208,431
10-1316-5900	THEATRE PRODUCTION			67
10-1321-5900	LANGUAGES			208,526
10-1323-5900	WRITING CENTER			8,467
10-1324-5900	TRANSITIONAL STUDIES			5,889
10-1325-5900	ESL-ENGLISH AS A 2ND LANGUAGE			11,661
10-1331-5900	HISTORY			120,055
10-1332-5900	BEHAVIORAL/SOCIAL SCIENCES			130,695
10-1410-5900	COLLEGE OF SCI & ENGINEERING			99,955
10-1411-5900	AGRICULTURE			141,805
10-1412-5900	BIOLOGY			161,839
10-1413-5900	NURSING			316,067
10-1417-5900				18,212
10-1420-5900	ENGINEERING & PHYSICS			171,098
10-1421-5900	BIOCHEMISTRY & CHEMISTRY			111,548
10-1422-5900	NATURAL RESOURCE RESEARCH CTR			14,463
10-1432-5900	MATH & COMPUTER SCIENCE			280,506
10-1433-5900	FRESH. RETENTION COURSES			14,834
10-1450-5900 10-1463-5900	HONORS COLLEGE CENTER FOR ECONOMIC EDUCATION			22,711
10-1485-5900	CONCURRENT			5,762 19,730
10-1483-5900	SCHOOL OF GRADUATE STUDIES			64,129
10-1520-5900	UNIVERSITY STUDIES			3,870
10-2361-5900	C/S SMALL BUSINESS DEV-FY20			14,957
10-2362-5900	C/S SMALL BUSINESS DEV-FY21			14,957
10-2800-5900	FACULTY RESEARCH			24,033
10-3050-5900	ECONOMIC DEVELOPMENT			3,096
10-3195-5900	COMMUNITY ENRICHMENT			34
10-3196-5900	SAU ON THE SQUARE			9,610
10-3200-5900	VISTA PROGRAM			10,927
10-3461-5900	COMMUNITY EDUCATION			504
10-4000-5900	ACADEMIC SUPPORT			13,252
10-4010-5900	LIBRARY			87,996
10-4300-5900	FARM/DAIRY			32,310
10-4350-5900	SAU AQUATIC CENTER			7,670
10-4517-5900	ACADEMIC ACCREDITATION			1,585
10-4518-5900	INSTITUTIONAL EFFECTIVENESS			23,389
10-4519-5900	CQI CONTINUOUS IMPROVEMENT			7,588
10-4521-5900	TITLE IX			1,908
10-4523-5900	INFORMATION TECH SERVICES			115,705
10-4530-5900	TECHNOLOGY COMPUTER LAB			58,390
10-4570-5900	ADVISING CENTER			59,058
10-4572-5900	ACADEMIC ADVISORS			43,870

SOUTHERN ARKANSAS UNIVERSITY E & G AND AUXILIARY EXPENSE REPORT FRINGE BENEFITS FOR THE YEAR ENDED JUNE 30, 2021

Account	Department	Account Title	Amount
10-4575-5900	DISTANCE LEARNING		17,364
10-5100-5900	OFFICE OF STUDENT LIFE		32,232
10-5110-5900	STUDENT ACTIVITIES		43,059
10-5116-5900	RESIDENTIAL LEARNING COMMUN.		1,912
10-5125-5900	MULTICULTURAL SERVICES		18,146
10-5200-5900	INTRAMURALS		202
10-5220-5900	CHEERLEADERS		1,302
10-5225-5900	MULERIDER ACTIVITY CENTER		17,352
10-5300-5900	DEPARTMENT OF CAREER SERVICES		17,058
10-5310-5900	TESTING/DISABILITY SERVICES		22,983
10-5311-5900	COUNSELING SERVICES		57,342
10-5318-5900	EARLY INTERVENTION SERVICES		24,699
10-5400-5900	FINANCIAL AID		104,921
10-5425-5900	BUSINESS OFFICE		49,358
10-5450-5900	STUDENT AID COMPLIANCE		1,821
10-5500-5900	ENROLLMENT SERVICES		135,158
10-5504-5900	UNIVERSITY OUTREACH-TEXARKANA		15,177
10-5505-5900	OFFICE OF INTERNATIONAL STU		36,235
10-5550-5900	STUDENT SUCCESS		24,890
10-5560-5900	FRESHMEN ORIENTATION (BAM)		403
10-5600-5900	REGISTRAR		66,618
10-6001-5900	AGENCY TRANSFERS		7,106
10-6110-5900	PRESIDENT		85,012
10-6116-5900	EXTERNAL RELATIONS		23,221
10-6120-5900	VP ACADEMIC AFFAIRS		66,158
10-6130-5900	VP ADMIN/LEGAL COUNSEL		41,573
10-6135-5900	VP FINANCE		50,177
10-6140-5900	VP STUDENT AFFAIRS		78,027
10-6160-5900	INSTITUTIONAL RESEARCH		20,125
10-6180-5900	OVERSTREET		67
10-6200-5900	OFFICE OF ACCOUNTING		44,922
10-6300-5900	HUMAN RESOURCES		27,345
10-6305-5900	OFFICE OF PURCHASING/PAYROLL		46,939
10-6312-5900	TELEPHONE - ENROLLMENT		6,921
10-6320-5900	MOTOR POOL		11,713
10-6330-5900	UNIVERSITY POLICE		112,870
10-6331-5900	POLICE - PUBLIC SAFETY FEE		10,836
10-6400-5900	ADMINISTRATIVE TECHNOLOGY		28,384
10-6410-5900	ALUMNI		42,542
10-6420-5900	SAU FOUNDATION		44,251
10-6421-5900	DEVELOPMENT		91,317
10-6439-5900	COMMUNICATIONS (WEB)		29,449
10-6440-5900	COMMUNICATIONS CENTER		85,511
10-6442-5900	COPY CENTER		672
10-6450-5900			34
10-7100-5900	PLANT ADMINISTRATION		117,754
10-7200-5900	BUILDING MAINT.		16,656
10-7210-5900	CARPENTRY SHOP		33,792
10-7215-5900			21,076
10-7220-5900	HVAC SHOP		25,921
10-7225-5900	PAINT SHOP		8,879

SOUTHERN ARKANSAS UNIVERSITY E & G AND AUXILIARY EXPENSE REPORT FRINGE BENEFITS FOR THE YEAR ENDED JUNE 30, 2021

Account	Department	Account Title	Amount
10-7230-5900	PLUMBING SHOP		19,187
10-7300-5900	CUSTODIAL		16,474
10-7500-5900	GROUNDS MAINT.		 55,991
TOTAL FOR ED	DUCATIONAL & GENERAL		 5,970,844
20-1010-5900	ATHLETIC ADMINISTRATION	ALLOCATED FRINGES	84,773
20-1011-5900	SPORTS INFORMATION		21,855
20-1012-5900	FOOTBALL		51,882
20-1013-5900	MEN'S BASKETBALL		16,575
20-1014-5900	BASEBALL		23,260
20-1016-5900	WOMEN'S BASKETBALL		16,087
20-1017-5900	VOLLEYBALL		7,588
20-1018-5900	MEN'S TENNIS		8,196
20-1019-5900	MEN'S GOLF		3,640
20-1020-5900	ATHLETIC TRAINER		11,763
20-1022-5900	RODEO		10,043
20-1023-5900	MEN'S CROSS COUNTRY/TRACK		11,130
20-1027-5900	SOFTBALL		24,085
20-1029-5900	WOMEN'S CROSS COUNTRY/TRACK		20,237
20-1032-5900	WOMEN'S GOLF		3,640
20-1035-5900	WOMEN'S TENNIS		8,196
20-1036-5900	JV SOFTBALL		9,410
20-2000-5900	STUDENT HOUSING		108,337
20-5021-5900	REYNOLDS CENTER		15,071
20-5030-5900	STORY ARENA		10,211
20-7011-5900	POST OFFICE		20,908
20-8011-5900	HEALTH SERVICES		59,355
20-9011-5900	BRAY		607
20-9082-5900	BAND CAMP		2,192
20-9405-5900	TRAP SHOOTING		7,588
58-2023-5900	COLUMBIA RESIDENCE HALL		1,821
58-2025-5900	MAGNOLIA RESIDENCE HALL		1,821
58-2027-5900	ARKANSAS HALL		1,821
			 562,092
TOTAL FOR AL	LOCATED FRINGES		\$ 6,532,936
10-0000-5920	CURRENT E & G	FAC/STAFF TUITION WAIVER	\$ 610,000
TOTAL FOR ST	AFF BENEFITS		\$ 7,142,936

Account	Department	Account Title	Amount
10-1110-6000	RANKIN COLLEGE OF BUSINESS	SUPPLIES & SERVICES	\$ 6,354
10-1113-6000	ACCOUNTING/ECON/FINANCE		3,766
10-1114-6000	MANAGEMENT/MARKETING/MIS		6,070
10-1210-6000	COLLEGE OF EDUCATION		4,254
10-1211-6000	TEACHER EDUCATION		6,854
10-1212-6000	ADMISS, FIELD EXP, & LICENSURE		20,000
10-1214-6000	COUNSELING & PROF STUDIES		3,000
10-1221-6000	HKR		9,463
10-1223-6000	ATHLETIC TRAINING		1,000
10-1310-6000	COLLEGE OF LIBERAL & PERF ARTS		2,370
10-1311-6000	ART		7,067
10-1314-6000	PERFORMING ARTS & MASS COMM		13,102
10-1316-6000	THEATRE PRODUCTION		20,000
10-1318-6000	BAND		21,500
10-1319-6000	CHOIR		2,120
10-1321-6000	LANGUAGES		8,038
10-1322-6000	YOUTH WRITING FEST.		2,000
10-1323-6000	WRITING CENTER		475
10-1324-6000	TRANSITIONAL STUDIES		500
10-1325-6000	ESL-ENGLISH AS A 2ND LANGUAGE		2,000
10-1331-6000	HISTORY		4,600
10-1332-6000	BEHAVIORAL/SOCIAL SCIENCES		6,543
10-1333-6000	PUBLIC ADMINISTRATION		995
10-1336-6000	ANTHROPOLOGY		369
10-1337-6000	ARCHEOLOGY/ANTHROPOLOGY		10,215
10-1410-6000	COLLEGE OF SCI & ENGINEERING		3,438
10-1411-6000	AGRICULTURE		5,870
10-1412-6000	BIOLOGY		17,122
10-1413-6000	NURSING		17,870
10-1414-6000	VO AGRI		1,900
10-1420-6000	ENGINEERING & PHYSICS		16,370
10-1421-6000	BIOCHEMISTRY & CHEMISTRY		10,490
10-1422-6000	NATURAL RESOURCE RESEARCH CTR		9,346
10-1432-6000	MATH & COMPUTER SCIENCE		17,370
10-1433-6000	FRESH. RETENTION COURSES		2,905
10-1450-6000	HONORS COLLEGE		4,500
10-1453-6000	FACULTY RECRUITING		18,916
10-1454-6000	INTERNATIONAL PROCESS. SERVICE		22,500
10-1463-6000	CENTER FOR ECONOMIC EDUCATION		332
10-1485-6000	CONCURRENT		2,750
10-1510-6000	SCHOOL OF GRADUATE STUDIES		8,787
10-1520-6000	UNIVERSITY STUDIES		800
10-2005-6000	GRANTS ADMIN.		1,178
10-2006-6000	C/S GRANTS		22,857
10-2220-6000	BUS INTELLECTUAL CONTR/RES		678
10-2600-6000	CLASSROOM TECHNOLOGY		5,984
10-2800-6000	FACULTY RESEARCH		58,953
10-2900-6000	TEACHING TECH. RESEARCH		7,760
10-2975-6000	STUDENT RESEARCH		6,000
10-3022-6000	MAKING MAGNOLIA BLOSSOM		2,025
10-3150-6000	MAGNOLIA CHRB-HUD		655
10-3195-6000	COMMUNITY ENRICHMENT		6,215
10-3196-6000	SAU ON THE SQUARE		5,000
10-3200-6000	VISTA PROGRAM		55,000
10-3421-6000	SCIENCE FAIR		995

Account	Department	Account Title	Amount
10-3461-6000	COMMUNITY EDUCATION		4,000
10-3465-6000	RURAL STUDIES		1,000
10-4010-6000	LIBRARY		15,600
10-4014-6000	REMEDIATION TESTING		1,875
10-4015-6000	LIVE TEXT SUBSCRIPTIONS		192,100
10-4110-6000	MULTIMEDIA TECHNOLOGY		2,009
10-4195-6000	FACULTY ENRICHMENT		2,000
10-4197-6000	FACULTY SENATE		345
10-4300-6000	FARM/DAIRY		93,000
10-4350-6000	SAU AQUATIC CENTER		2,000
10-4432-6000	MATH LAB		262
10-4510-6000	FACULTY DEVELOPMENT		8,000
10-4512-6000	HONOR PROFESSOR AWARDS		3,880
10-4515-6000	FACULTY EVALUATIONS		4,500
10-4516-6000	FAC EVAL/ADMIN		346
10-4517-6000	ACADEMIC ACCREDITATION		55,000
10-4518-6000	INSTITUTIONAL EFFECTIVENESS		1,500
10-4519-6000	CQI CONTINUOUS IMPROVEMENT		7,370
10-4521-6000	TITLE IX		3,037
10-4523-6000	INFORMATION TECH SERVICES		40,222
10-4530-6000	TECHNOLOGY COMPUTER LAB		38,764
10-4570-6000	ADVISING CENTER		6,615
10-4572-6000	ACADEMIC ADVISORS		2,200
10-4575-6000	DISTANCE LEARNING		100,000
10-4580-6000	BLACKBOARD		62,453
10-5100-6000	OFFICE OF STUDENT LIFE		18,845
10-5110-6000	STUDENT ACTIVITIES		8,056
10-5115-6000	STUDENT ORIENTATION		4,705
10-5116-6000	RESIDENTIAL LEARNING COMMUN.		1,592
10-5120-6000	PROJECT PAL		700
10-5125-6000	MULTICULTURAL SERVICES		12,899
10-5190-6000	PRESIDENT'S AMBASSADORS		14,944
10-5195-6000	STUDENT ENRICHMENT		500
10-5200-6000	INTRAMURALS		1,866
10-5220-6000	CHEERLEADERS		5,544
10-5225-6000	MULERIDER ACTIVITY CENTER		13,500
10-5300-6000	DEPARTMENT OF CAREER SERVICES		1,636
10-5310-6000	TESTING/DISABILITY SERVICES		8,100
10-5311-6000	COUNSELING SERVICES		3,375
10-5312-6000	ADA		583
10-5315-6000			1,386
10-5318-6000	EARLY INTERVENTION SERVICES		982
10-5320-6000	ASSESSMENT FEE (VPAA)		18,000
10-5400-6000			10,228
10-5425-6000	BUSINESS OFFICE		11,250
10-5500-6000	ENROLLMENT SERVICES		77,186
10-5504-6000			20,250
10-5505-6000	OFFICE OF INTERNATIONAL STU		5,311 5,000
10-5510-6000	CATALOGS & SCHEDULES PUBLICATIONS		5,000 31 562
10-5515-6000 10-5516-6000	MARKETING		31,562 230,000
10-5516-6000	STUDENT SUCCESS		230,000
10-5560-6000	FRESHMEN ORIENTATION (BAM)		74,300 27,000
10-5600-6000	REGISTRAR		27,000 9,340
10-5601-6000	REGISTRAR-VETERAN'S ADMIN		384
10 0001-0000			504

Account	Department	Account Title	Amount
10-5610-6000	STUDENT DATA IMAGING		9,937
10-5611-6000	STUDENT MESSAGING SERVICE		6,500
10-6100-6000	BOARD OF TRUSTEES		1,000
10-6110-6000	PRESIDENT		5,000
10-6116-6000	EXTERNAL RELATIONS		26,000
10-6120-6000	VP ACADEMIC AFFAIRS		11,375
10-6121-6000	VPAA-CONTINGENCY		3,785
10-6130-6000	VP ADMIN/LEGAL COUNSEL		5,000
10-6131-6000	VP ADMIN (CONTINGENCY)		5,000
10-6135-6000	VP FINANCE		5,000
10-6136-6000	VP FINANCE (CONTINGENCY)		5,000
10-6140-6000	VP STUDENT AFFAIRS		20,000
10-6141-6000	VP STUD AFFAIRS (CONTINGENCY)		15,000
10-6160-6000	INSTITUTIONAL RESEARCH		2,000
10-6175-6000	INSTITUTIONAL MEMBERSHIP		62,132
10-6180-6000	OVERSTREET		1,685
10-6190-6000	LEGAL/COLLECTIONS		40,000
10-6195-6000	OFFICIAL FUNCTIONS		5,000
10-6198-6000	STAFF SENATE		270
10-6205-6000	BAD DEBTS		225,000
10-6230-6000	VISA/MASTERCARD		200,000
10-6300-6000	HUMAN RESOURCES		4,492
10-6305-6000	OFFICE OF PURCHASING/PAYROLL		12,000
10-6310-6000	TELEPHONE		2,700
10-6312-6000	TELEPHONE - ENROLLMENT		2,152
10-6320-6000	MOTOR POOL		20,000
10-6321-6000	MOTOR POOL-COST ALLOCATION		(40,000)
10-6330-6000	UNIVERSITY POLICE		19,657
10-6345-6000	STAFF RECRUITMENT		11,250
10-6350-6000	STAFF DEVELOPMENT		18,456
10-6400-6000	ADMINISTRATIVE TECHNOLOGY		7,222
10-6410-6000	ALUMNI		23,500
10-6411-6000	ALUMNI/DEVELOPMENT PUBLICATION		66,190
10-6421-6000	DEVELOPMENT		31,850
10-6430-6000	MEDIA RELATIONS		8,566
10-6439-6000	COMMUNICATIONS (WEB)		3,037
10-6440-6000	COMMUNICATIONS CENTER		1,350
10-6442-6000	COPY CENTER		55,875
10-6443-6000	COPY CENTER-COST ALLOCATION		(300,000)
10-6444-6000	UNIVERSITY STORE		6,412
10-6445-6000	PHOTO/VIDEO		1,558
10-6446-6000	SATELLITE COPIERS		28,800
10-6450-6000	COMMENCEMENT		70,000
10-7100-6000			14,550
10-7102-6000	ALLOCATED TO ATHLETICS		(147,500)
10-7105-6000	PROPERTY INSURANCE AND TAXES		6,600
10-7200-6000	BUILDING MAINT.		134,116
10-7202-6000	BUILDING MAINT-PRESIDENT/EVENT		1,000
10-7210-6000	CARPENTRY SHOP		29,566
10-7215-6000			39,955
10-7220-6000	HVAC SHOP		111,734
10-7225-6000	PAINT SHOP		14,853
10-7230-6000	PLUMBING SHOP		22,410
10-7300-6000			18,269
10-7400-6000	UTILITIES		22,500

Account	Department	Account Title	Amount
10-7500-6000	GROUNDS MAINT.		19,594
10-7503-6000	PEST CONTROL		21,000
10-7504-6000	LANDSCAPING		6,000
10-7505-6000	SAFETY/SPECIAL PROJECTS		88,942
TOTAL FOR EDUCATIONAL & GENERAL		2,877,663	
20-1010-6000	ATHLETIC ADMINISTRATION		8,215
20-1011-6000	SPORTS INFORMATION		4,000
20-1012-6000	FOOTBALL		58,325
20-1013-6000	MEN'S BASKETBALL		8,350
20-1014-6000	BASEBALL		22,125
20-1016-6000	WOMEN'S BASKETBALL		8,350
20-1017-6000	VOLLEYBALL		9,325
20-1018-6000	MEN'S TENNIS		7,500
20-1019-6000	MEN'S GOLF		5,900
20-1020-6000			12,000
20-1021-6000	ATHLETIC TRAINER-MEDICAL		12,000
20-1022-6000			12,125
20-1023-6000	MEN'S CROSS COUNTRY/TRACK CONCESSIONS		14,225
20-1025-6000 20-1027-6000	SOFTBALL		25,000 18,725
20-1027-6000	WOMEN'S CROSS COUNTRY/TRACK		18,725
20-1029-0000	WOMEN'S CROSS COUNTRY/TRACK WOMEN'S GOLF		6,200
20-1035-6000	WOMEN'S TENNIS		7,500
20-1036-6000	JV SOFTBALL		2,250
20-1050-6000	ATHLETIC ALLOCATION		147,500
20-2000-6000	STUDENT HOUSING		9,842
20-2001-6000	UNIVERSITY COURT		4,365
20-2002-6000	MULERIDER POINTE APARTMENTS		1,000
20-2009-6000	UNIVERSITY HALL		9,000
20-2010-6000	HONORS HALL-NORTH		1,610
20-2011-6000	GREENE HALL		2,144
20-2012-6000	TALBOT HALL		2,144
20-2013-6000	TALLEY HALL		2,144
20-2014-6000	HONORS HALL-SOUTH		1,730
20-2015-6000	BUSSEY HALL		2,144
20-2016-6000	HARROD HALL		2,144
20-2018-6000	RESIDENCE HALL-D. ALLEN		160,270
20-2019-6000	FINCHER HALL		2,144
20-2027-6000	EICHENBERGER HALL		2,250
20-2028-6000	BURNS HARSH HALL		2,250
20-2030-6000	UNIVERSITY VILLAGE		18,000
20-2034-6000	RH CABLE TV		163,000
20-3011-6000	FACULTY HOUSING		2,612
20-4012-6000	FOOD SERVICE-CONTRACT		3,757,131
20-5021-6000	REYNOLDS CENTER		6,220
20-5030-6000	STORY ARENA		6,750
20-5114-6000	INTERNATIONAL STUDENTS CENTER		6,724
20-5115-6000			3,178
20-5116-6000	MULERIDER SPORTS CLUB		1,555
20-7011-6000	POST OFFICE		91,666

SOUTHERN ARKANSAS UNIVERSITY E & G AND AUXILIARY EXPENSE REPORT SUPPLIES AND SERVICES FOR THE YEAR ENDED JUNE 30, 2021

Account	Department	Account Title	Amount
20-8011-6000 20-9011-6000 20-9012-6000 20-9013-6000 20-9405-6000 58-2023-6000 58-2025-6000 58-2027-6000	HEALTH SERVICES BRAY MULERIDER STUDENT ACTIVITIES TRAP SHOOTING COLUMBIA RESIDENCE HALL MAGNOLIA RESIDENCE HALL ARKANSAS HALL		13,125 4,000 15,386 50,000 5,000 2,250 2,250 2,250 2,250 4,764,618
TOTAL FOR SU	JPPLIES & SERVICES		\$ 7,642,281
10-4300-6001	FARM/DAIRY	TRANSFERS TO AGENCIES	\$ 25,000
20-9013-6001	STUDENT ACTIVITIES		237,500
20-9014-6001	ACTIVITY ENRICHMENT FEE		8,750
TOTAL TRANS	FERS TO AGENCIES		\$ 271,250
10-4301-6004 10-9995-6004	MONROE FARM DEBT SERVICE	ACCOUNTING/PROF FEES	\$
TOTAL ACCOU	INTING/PROF FEES		\$ 40,000
10-1110-6005 10-3196-6005 10-6330-6005 10-7500-6005	RANKIN COLLEGE OF BUSINESS SAU ON THE SQUARE UNIVERSITY POLICE GROUNDS MAINT.	OTHER SUPPLIES	\$ 10,000 60,000 15,000 6,200
			91,200
20-2000-6005 20-5030-6005	STUDENT HOUSING STORY ARENA		125,000 8,100
			133,100
TOTAL FOR OT	THER SUPPLIES		\$ 224,300
10-6410-6008 10-7202-6008	ALUMNI BUILDING MAINT-PRESIDENT/EVENT	BUILDING/GROUNDS EXPENSES	\$ 4,000 1,000
			5,000

SOUTHERN ARKANSAS UNIVERSITY E & G AND AUXILIARY EXPENSE REPORT SUPPLIES AND SERVICES FOR THE YEAR ENDED JUNE 30, 2021

Account	Department	Account Title	Am	ount
20-2030-6008	UNIVERSITY VILLAGE			44,550
TOTAL BUILDI	NG/GROUNDS EXPENSES		\$	49,550
10-5310-6009	TESTING/DISABILITY SERVICES	GENERAL TESTING FEES	\$	1,500
10-1110-6011 10-1210-6011 10-1310-6011 10-1410-6011 10-1510-6011	RANKIN COLLEGE OF BUSINESS COLLEGE OF EDUCATION COLLEGE OF LIBERAL & PERF ARTS COLLEGE OF SCI & ENGINEERING SCHOOL OF GRADUATE STUDIES	CONTINGENCY	\$	1,500 1,500 1,500 1,500 1,500
TOTAL FOR CO	ONTINGENCY		\$	7,500
20-1012-6014 20-1013-6014 20-1014-6014 20-1016-6014 20-1017-6014 20-1027-6014 20-1036-6014	FOOTBALL MEN'S BASKETBALL BASEBALL WOMEN'S BASKETBALL VOLLEYBALL SOFTBALL JV SOFTBALL	OFFICIALS	\$	8,640 9,340 10,300 10,660 6,350 4,720 2,500
TOTAL FOR OF	FICIALS		\$	52,510
20-2000-6015	STUDENT HOUSING	CONTRIBUTION	\$	75,000
TOTAL FOR SU	JPPLIES & SERVICES		\$	8,363,891

SOUTHERN ARKANSAS UNIVERSITY E & G AND AUXILIARY EXPENSE REPORT MAINTENANCE / SERVICE CONTRACTS FOR THE YEAR ENDED JUNE 30, 2021

Account	Department	Account Title	Amount
10-4523-6060	INFORMATION TECH SERVICES	MNTCE/SERVICE CONTRACTS	\$ 326,434
10-4530-6060	TECHNOLOGY COMPUTER LAB		236,001
10-5500-6060	ENROLLMENT SERVICES		30,000
10-5505-6060	OFFICE OF INTERNATIONAL STU		20,400
10-5610-6060	STUDENT DATA IMAGING		23,216
10-6310-6060	TELEPHONE		35,275
10-6400-6060	ADMINISTRATIVE TECHNOLOGY		150,966
10-7110-6060	ENERGY MANAGEMENT		235,000
10-7201-6060	BLDG MNTCE-SERVICE CONTRACTS		177,895
10-7220-6060	HVAC SHOP		160,000
10-7300-6060	CUSTODIAL		 1,613,441
TOTAL FOR M	AINTENANCE AND SERVICE CONTRACTS		\$ 3,008,628

SOUTHERN ARKANSAS UNIVERSITY E &G AND AUXILIARY EXPENSE REPORT TRAVEL FOR THE YEAR ENDED JUNE 30, 2021

Account	Department	Account Title	Α	mount
10-1211-6180	TEACHER EDUCATION	TRAVEL	\$	12,000
10-1212-6180	ADMISS, FIELD EXP, & LICENSURE			10,000
10-1318-6180	BAND			10,000
10-1323-6180	WRITING CENTER			349
10-1413-6180	NURSING			6,535
10-1453-6180	FACULTY RECRUITING			5,000
10-1485-6180	CONCURRENT			2,000
10-1510-6180	SCHOOL OF GRADUATE STUDIES			6,000
10-2005-6180	GRANTS ADMIN.			967
10-2310-6180	C/S UPWARD BOUND			159
10-2361-6180	C/S SMALL BUSINESS DEV-FY20			2,250
10-2362-6180	C/S SMALL BUSINESS DEV-FY21			2,250
10-2980-6180	SPECIAL STUDENT TRAVEL			1,197
10-3195-6180	COMMUNITY ENRICHMENT			200
10-3196-6180	SAU ON THE SQUARE			100
10-4300-6180	FARM/DAIRY			970
10-4519-6180	CQI CONTINUOUS IMPROVEMENT			5,000
10-4521-6180				700
10-4523-6180	INFORMATION TECH SERVICES			1,940
10-4570-6180	ADVISING CENTER			1,540
10-5100-6180	OFFICE OF STUDENT LIFE			415
10-5110-6180	STUDENT ACTIVITIES			323
10-5115-6180	STUDENT ORIENTATION			78
10-5116-6180	RESIDENTIAL LEARNING COMMUN.			5,000
10-5125-6180	MULTICULTURAL SERVICES			3,000 900
10-5190-6180	PRESIDENT'S AMBASSADORS			192
10-5200-6180	INTRAMURALS			58
10-5220-6180	CHEERLEADERS			3,000
10-5225-6180	MULERIDER ACTIVITY CENTER			500
10-5300-6180	DEPARTMENT OF CAREER SERVICES			194
10-5310-6180	TESTING/DISABILITY SERVICES			280
10-5311-6180	COUNSELING SERVICES			400
10-5315-6180	ADAPT			118
10-5318-6180	EARLY INTERVENTION SERVICES			291
10-5400-6180	FINANCIAL AID			581
10-5400-6180	BUSINESS OFFICE			500
10-5500-6180	ENROLLMENT SERVICES			51,703
10-5505-6180	OFFICE OF INTERNATIONAL STU INTL STUDENT RECRUITING			1,843
10-5507-6180				1,000
10-5550-6180	STUDENT SUCCESS			1,406
10-6100-6180	BOARD OF TRUSTEES			1,000
10-6110-6180				1,880
10-6114-6180	PRESIDENT EMERITUS			600
10-6116-6180	EXTERNAL RELATIONS			1,800
10-6120-6180	VP ACADEMIC AFFAIRS			5,943
10-6130-6180	VP ADMIN/LEGAL COUNSEL			747
10-6135-6180				800
10-6140-6180	VP STUDENT AFFAIRS			972
10-6200-6180	OFFICE OF ACCOUNTING			1,100
10-6300-6180	HUMAN RESOURCES			400
10-6305-6180				600
	OFFICE OF PURCHASING/PAYROLL			
10-6330-6180	UNIVERSITY POLICE			7,954
10-6330-6180 10-6345-6180	UNIVERSITY POLICE STAFF RECRUITMENT			663
10-6330-6180	UNIVERSITY POLICE			

SOUTHERN ARKANSAS UNIVERSITY E &G AND AUXILIARY EXPENSE REPORT TRAVEL FOR THE YEAR ENDED JUNE 30, 2021

Account	Department	Account Title	Amount
10-6439-6180	COMMUNICATIONS (WEB)		791
10-6440-6180	COMMUNICATIONS CENTER		591
10-6445-6180	PHOTO/VIDEO		200
10-7100-6180	PLANT ADMINISTRATION		618
TOTAL FOR ED	DUCATIONAL & GENERAL		181,213
20-1010-6180	ATHLETIC ADMINISTRATION	TRAVEL	6,000
20-1011-6180	SPORTS INFORMATION		3,000
20-1012-6180	FOOTBALL		55,000
20-1013-6180	MEN'S BASKETBALL		37,500
20-1014-6180	BASEBALL		45,000
20-1016-6180	WOMEN'S BASKETBALL		37,500
20-1017-6180	VOLLEYBALL		17,000
20-1018-6180	MEN'S TENNIS		12,000
20-1019-6180	MEN'S GOLF		17,600
20-1020-6180	ATHLETIC TRAINER		5,000
20-1022-6180	RODEO		52,750
20-1023-6180	MEN'S CROSS COUNTRY/TRACK		22,500
20-1027-6180	SOFTBALL		44,750
20-1029-6180	WOMEN'S CROSS COUNTRY/TRACK		28,500
20-1032-6180	WOMEN'S GOLF		17,600
20-1034-6180	POST SEASON PLAY		25,000
20-1035-6180	WOMEN'S TENNIS		12,000
20-1036-6180	JV SOFTBALL		2,500
20-2000-6180	STUDENT HOUSING		2,376
20-5021-6180	REYNOLDS CENTER		466
20-7011-6180	POST OFFICE		500
20-8011-6180	HEALTH SERVICES		466
20-9405-6180	TRAP SHOOTING		4,000
TOTAL FOR AU	JXILIARY		449,008
TOTAL FOR TF	RAVEL		\$ 630,221

SOUTHERN ARKANSAS UNIVERSITY E & G AND AUXILIARY EXPENSE REPORT UTILITIES FOR THE YEAR ENDED JUNE 30, 2021

Account	Department	Account Title	Amount
10-7402-6450	ALLOCATED UTILITIES	ALLOCATED UTILITIES	\$ (949,561)
10-3196-6451 10-7400-6451	SAU ON THE SQUARE UTILITIES	ELECTRIC	5,000 1,366,562
			1,371,562
10-3196-6452 10-7202-6452 10-7400-6452	SAU ON THE SQUARE BUILDING MAINT-PRESIDENT/EVENT UTILITIES	GAS	1,000 980 462,164
			464,144
10-3196-6453 10-7202-6453	SAU ON THE SQUARE BUILDING MAINT-PRESIDENT/EVENT	WATER	1,250 2,120
10-7400-6453	UTILITIES		214,500 217,870
10-7400-6454	UTILITIES	SOLID WASTE	61,800
10-7400-6455	UTILITIES	WASTEWATER	230,000
10-7202-6456	BUILDING MAINT-PRESIDENT/EVENT	CABLE	1,380
TOTAL FOR CURRE	ENT E & G		1,397,195
20-2001-6451 20-2002-6451 20-5114-6451	UNIVERSITY COURT MULERIDER POINTE APARTMENTS INTERNATIONAL STUDENTS CENTER	ELECTRIC	24,218 26,400 3,700
			54,318
20-5114-6452	INTERNATIONAL STUDENTS CENTER	GAS	2,100
20-2001-6453 20-2002-6453	UNIVERSITY COURT MULERIDER POINTE APARTMENTS	WATER	7,200 5,500
20-5114-6453	INTERNATIONAL STUDENTS CENTER		<u> </u>
			14,200

SOUTHERN ARKANSAS UNIVERSITY E & G AND AUXILIARY EXPENSE REPORT UTILITIES FOR THE YEAR ENDED JUNE 30, 2021

Account	Department	Account Title	Amount
20-2001-6456 20-2002-6456	UNIVERSITY COURT MULERIDER POINTE APARTMENTS	CABLE	8,650 11,700
			20,350
TOTAL FOR AUX	LIARY ENTERPRISES		90,968
TOTAL FOR UTIL	ITIES		\$ 1,488,163

SOUTHERN ARKANSAS UNIVERSITY E & G AND AUXILIARY EXPENSE REPORT INSURANCE FOR THE YEAR ENDED JUNE 30, 2021

Account	Department	Account Title	Amo	unt
10-1413-6460	NURSING	INSURANCE	\$	2,500
10-6320-6460	MOTOR POOL			54,684
10-6340-6460	GENERAL INSURANCE			70,500
10-7105-6460	PROPERTY INSURANCE AND TAXES			231,600
10-7106-6460	ALLOCATED INSURANCE			(125,209)
TOTAL FOR EDU	CATION & GENERAL			234,075
20-1010-6460 20-1022-6460	ATHLETIC ADMINISTRATION RODEO			50,000 1,000
TOTAL FOR AUX	ILIARY			51,000
TOTAL FOR INSU	IRANCE		\$	285,075

SOUTHERN ARKANSAS UNIVERSITY E & G AND AUXILIARY EXPENSE REPORT DEBT SERVICE FOR THE YEAR ENDED JUNE 30, 2021

Account	Department	Account Title	Amount
10-4523-6621 10-4523-6621 10-4530-6621 10-4530-6621 10-7505-6621 10-7505-6621	INFORMATION TECH SERVICES INFORMATION TECH SERVICES TECHNOLOGY COMPUTER LAB TECHNOLOGY COMPUTER LAB SAFETY/SPECIAL PROJECTS SAFETY/SPECIAL PROJECTS	PRINCIPAL ON LEASE PURCHASE INTEREST ON LEASE PURCHASE PRINCIPAL ON LEASE PURCHASE INTEREST ON LEASE PURCHASE PRINCIPAL ON LEASE PURCHASE INTEREST ON LEASE PURCHASE	\$ 37,715 2,277 37,714 2,276 71,377 1,536
			152,895
10-9911-6610	REVOLVING LOAN FUND #01	PRINCIPAL ON DEBT RETIREMENT	53,919
10-9912-6610	REVOLVING LOAN FUND #02	PRINCIPAL ON DEBT RETIREMENT	59,668
10-9914-6610 10-9914-6620 10-9914-6630	2013 BOND ISSUE (SERIES B)	PRINCIPAL ON DEBT RETIREMENT INTEREST ON DEBT RETIREMENT PAYING AGENT FEE ON DEBT RET.	20,000 25,808 613
			46,421
10-9915-6620 10-9915-6630	2015 BOND ISSUE	INTEREST ON DEBT RETIREMENT PAYING AGENT FEE ON DEBT RET.	159,435 2,765
			162,200
10-9917-6610 10-9917-6620 10-9917-6630	2016B BOND ISSUE	PRINCIPAL ON DEBT RETIREMENT INTEREST ON DEBT RETIREMENT PAYING AGENT FEE ON DEBT RET.	230,000 193,474 2,567
			426,041
10-9919-6610 10-9919-6620 10-9919-6630	2018A BOND ISSUE	PRINCIPAL ON DEBT RETIREMENT INTEREST ON DEBT RETIREMENT PAYING AGENT FEE ON DEBT RET.	250,000 646,494 4,508
			901,002
10-9920-6620 10-9920-6630	2019A BOND ISSUE	INTEREST ON DEBT RETIREMENT PAYING AGENT FEE ON DEBT RET.	184,100
			186,600
TOTAL FOR EDUC	ATION & GENERAL		1,988,746

SOUTHERN ARKANSAS UNIVERSITY E & G AND AUXILIARY EXPENSE REPORT DEBT SERVICE FOR THE YEAR ENDED JUNE 30, 2021

Account	Department	Account Title	Amount
20-9908-6610 20-9908-6620 20-9908-6630	2016 BOND ISSUE	PRINCIPAL ON DEBT RETIREMENT INTEREST ON DEBT RETIREMENT PAYING AGENT FEE ON DEBT RET.	310,000 257,698 3,174
			570,872
20-9915-6610 20-9915-6620	2017 BOND ISSUE	PRINCIPAL ON DEBT RETIREMENT INTEREST ON DEBT RETIREMENT	170,000 290,532
20-9915-6630		PAYING AGENT FEE ON DEBT RET.	2,995 463,527
20-9916-6620	2018B BOND ISSUE	INTEREST ON DEBT RETIREMENT	304,288
20-9916-6630		PAYING AGENT FEE ON DEBT RET.	<u>2,869</u> 307,157
20.0017.0010			
20-9917-6610 20-9917-6620	UNIVERSITY COURT LOAN	PRINCIPAL ON DEBT RETIREMENT INTEREST ON DEBT RETIREMENT	56,395 13,969
			70,364
20-9918-6610 20-9918-6620	MULERIDER POINTE APT LOAN	PRINCIPAL ON DEBT RETIREMENT INTEREST ON DEBT RETIREMENT	190,158 41,921
			232,079
20-9919-6620 20-9919-6630	2019B BOND ISSUE	INTEREST ON DEBT RETIREMENT PAYING AGENT FEE ON DEBT RET.	248,550 2,500
20-3313-0000		TATING AGENTTEE ON DEDTRET.	251,050
TOTAL FOR AUXIL	LIARY		1,895,049
TOTAL DEBT SER	VICE		\$ 3,883,795
I OTAL DEDI SER			φ 3,003,795

SOUTHERN ARKANSAS UNIVERSITY E & G AND AUXILIARY EXPENSE REPORT SCHOLARSHIPS AND WAIVERS FOR THE YEAR ENDED JUNE 30, 2021

Account	Department	Account Title		Amount
10-1313-6800	ENCORE	SCHOLARSHIPS & WAIVERS	\$	9.700
10-1450-6800	HONORS COLLEGE		Ŧ	105,300
10-1510-6800	SCHOOL OF GRADUATE STUDIES			2,640
10-5115-6800	STUDENT ORIENTATION			12,354
10-5190-6800	PRESIDENT'S AMBASSADORS			96,000
10-5220-6800	CHEERLEADERS			37,200
10-8000-6800	ACADEMIC SCHOLARSHIP			7,261,633
10-8100-6800	MUSIC SCHOLARSHIPS			114,100
10-8102-6800	BAND SCHOLARSHIPS			529,000
10-8110-6800	THEATRE SCHOLARSHIPS			55,000
10-8120-6800	ART SCHOLARSHIPS			7,500
10-8130-6800	AGRICULTURE SCHOLARSHIPS			95,000
10-8200-6800	OVER 60 WAIVERS			120,880
10-8209-6800	LA PARISH WAIVER			767,720
10-8210-6800	OUT-OF-STATE WAIVERS			1,567,610
10-8211-6800	ARKANSAS TAX WAIVERS			7,114
10-8212-6800	MILITARY WAIVERS			15,000
10-8213-6800	FACULTY/STAFF WELLNESS WAIVER			35,000
10-8215-6800	CONCURRENT WAIVER			654,020
10-8218-6800	BOWIE COUNTY WAIVER			905,660
10-8220-6800	ALUMNI WAIVER			10,725
10-8300-6800	STUDENT LEADERSHIP SCHOLARSHIP			122,700
10-8320-6800	COMMUNITY COLLEGE SCHOLARSHIP			409,000
10-8321-6800	TRANSFER SCHOLARSHIPS			180,000
10-8330-6800	NON-TRADITIONAL SCHOLARSHIPS			80,000
10-8335-6800	DEPARTMENTAL SCHOLARSHIPS			105,000
10-8345-6800	RECRUITMENT/RETENTION SCHOL			140,000
TOTAL FOR EDU	CATIONAL & GENERAL			13,445,856
20-1012-6800	FOOTBALL	SCHOLARSHIPS & WAIVERS		E10.002
20-1012-6800	MEN'S BASKETBALL	SCHULARSHIPS & WAIVERS		519,992 165,000
20-1013-0800	BASEBALL			128,000
20-1014-0800	WOMEN'S BASKETBALL			165,000
20-1017-6800	VOLLEYBALL			110,000
20-1018-6800	MEN'S TENNIS			50,000
20-1019-6800	MEN'S GOLF			40,000
20-1019-0800	RODEO			90,000
20-1022-0000	MEN'S CROSS COUNTRY/TRACK			95,000
20-1023-0000	SOFTBALL			138,000
20-1029-6800	WOMEN'S CROSS COUNTRY/TRACK			111,000
20-1032-6800	WOMEN'S GOLF			42,000
20-1032-0000	WOMEN'S TENNIS			65,000
20-2000-6800	STUDENT HOUSING			475,000
20-2030-6800	UNIVERSITY VILLAGE			36,300
20-9011-6800	BRAY			2,500
TOTAL FOR AUX	ILIARY			2,232,792
			¢	15 670 640
I UTAL FUR SUR	OLARSHIPS AND WAIVERS		\$	15,678,648

SOUTHERN ARKANSAS UNIVERSITY E & G AND AUXILIARY EXPENSE REPORT MAINTENANCE (ALLOCATED UTILITIES, PLANT AND INSURANCE) FOR THE YEAR ENDED JUNE 30, 2021

Account	Department	Account Title	Amount
20-2001-6900	UNIVERSITY COURT	UTIL & INS ALLOCATION	\$ 35,368
20-2009-6900	UNIVERSITY HALL		32,232
20-2010-6900	HONORS HALL-NORTH		74,051
20-2011-6900	GREENE HALL		95,174
20-2012-6900	TALBOT HALL		95,174
20-2013-6900	TALLEY HALL		95,174
20-2014-6900	HONORS HALL-SOUTH		42,433
20-2015-6900	BUSSEY HALL		111,081
20-2016-6900	HARROD HALL		84,803
20-2019-6900	FINCHER HALL		71,715
20-2027-6900	EICHENBERGER HALL		44,180
20-2028-6900	BURNS HARSH HALL		54,980
20-3011-6900	FACULTY HOUSING		3,673
20-4011-6900	CAFETERIA		32,709
20-5021-6900	REYNOLDS CENTER		4,467
20-6011-6900	BOOKSTORE		11,836
20-7011-6900	POST OFFICE		3,422
20-8011-6900	HEALTH SERVICES		5,314
58-2023-6900	COLUMBIA RESIDENCE HALL		88,492
58-2025-6900	MAGNOLIA RESIDENCE HALL		 88,492
TOTAL FOR M	AINTENANCE		\$ 1,074,770

SOUTHERN ARKANSAS UNIVERSITY E & G AND AUXILIARY EXPENSE REPORT EQUIPMENT AND LIBRARY HOLDINGS FOR THE YEAR ENDED JUNE 30, 2021

Account	Department	Account Title	Amount
10-1422-7000 10-4010-7000 10-4515-7000 10-4523-7000 10-4530-7000 10-4560-7000 10-7205-7000	NATURAL RESOURCE RESEARCH CTR LIBRARY FACULTY EVALUATIONS INFORMATION TECH SERVICES TECHNOLOGY COMPUTER LAB CLASSROOM TECHNOLOGY FEE CAP IMPROVE/RESERVES	EQUIPMENT PURCHASES	\$ 10,000 49,770 2,000 62,699 144,864 112,600 425,011
TOTAL FOR ED	DUCATIONAL & GENERAL		 806,944
20-2000-7000 20-8011-7000 TOTAL FOR AU	STUDENT HOUSING HEALTH SERVICES JXILIARY	EQUIPMENT PURCHASES	 200,000 99,540 299,540
TOTAL FOR SM	IALL EQUIPMENT		\$ 1,106,484
10-4010-7450	LIBRARY	LIBRARY HOLDINGS	\$ 67,947
10-4010-7451	LIBRARY	LIBRARY HOLDINGS-SUBSCRIPTIONS	\$ 298,630
10-4010-7452	LIBRARY	SUBCRIPTIONS OTHER	\$ 160,605
TOTAL FOR EQ	QUIPMENT AND LIBRARY HOLDINGS		\$ 1,633,666

SOUTHERN ARKANSAS UNIVERSITY E & G AND AUXILIARY EXPENSE REPORT TRANSFERS FOR THE YEAR ENDED JUNE 30, 2021

Account	Department	Account Title	Amount
10-5225-8200 10-7202-8200 10-7205-8200	MULERIDER ACTIVITY CENTER BUILDING MAINT-PRESIDENT/EVENT CAP IMPROVE/RESERVES	M & O TRANSFERS	\$ 43,500 10,573 82,945
TOTAL FOR ED	DUCATIONAL & GENERAL		 137,018
20-2001-8200 20-2002-8200 20-2009-8200 20-2028-8200 20-2030-8200 20-4310-8200	UNIVERSITY COURT MULERIDER POINTE APARTMENTS UNIVERSITY HALL BURNS HARSH HALL UNIVERSITY VILLAGE RODEO ARENA		 17,340 26,955 43,750 30,470 97,375 8,000
TOTAL FOR AU	JXILIARY		 223,890
TOTAL FOR M	& O TRANSFERS		\$ 360,908
10-0000-8300 10-1450-8300 10-6137-8300 10-6331-8300 10-6410-8300 10-6450-8300	CURRENT E & G HONORS COLLEGE UNIVERSITY RESERVES POLICE - PUBLIC SAFETY FEE ALUMNI COMMENCEMENT	INTERFUND TRANSFERS	\$ 1,345,207 9,700 (2,350,000) (147,735) 25,000 5,000
TOTAL FOR ED	DUCATIONAL & GENERAL		 (1,112,828)
20-1010-8300 20-4016-8300 20-5021-8300 58-2023-8300 58-2025-8300 58-2027-8300	ATHLETIC ADMINISTRATION VENDING-COKE/PEPSI REYNOLDS CENTER COLUMBIA RESIDENCE HALL MAGNOLIA RESIDENCE HALL ARKANSAS HALL		 (1,391,407) 15,600 (33,400) 468,085 468,085 316,225 (156,812)
			 <u> </u>
TOTAL FOR IN	TERFUND TRANSFERS		\$ (1,269,640)

Account	Department	Account Title	Amount
10-0000-5019 10-0000-5040 10-0000-5900 10-0000-5920 10-0000-8300	CURRENT E & G	CAREER SERVICE BONUS SALARY CONTINGENCY ALLOCATED FRINGES FAC/STAFF TUITION WAIVER INTERFUND TRANSFERS	\$ 90,000 25,000 10,385 610,000 1,345,207
TOTAL FOR NO	DN-CLASSIFIED CURRENT E & G		2,080,592.00
10-1110-5011 10-1110-5012 10-1110-5013 10-1110-5014 10-1110-5015 10-1110-5020 10-1110-5030 10-1110-5030 10-1110-5130 10-1110-5900 10-1110-6005 10-1110-6011	RANKIN COLLEGE OF BUSINESS	SUMMER TEACHING-S1 SUMMER TEACHING-S2 OVERLOAD PAY-FALL OVERLOAD PAY-SPRING CLASSIFIED SALARIES ADMINISTRATIVE SALARIES EXTRA HELP SALARIES ADJUNCTS STUDENT LABOR ALLOCATED FRINGES SUPPLIES & SERVICES OTHER SUPPLIES CONTINGENCY	43,804.00 43,804 8,500 26,823 118,575 500 62,900 5,460 80,147 6,354 10,000 1,500
10-1113-5010 10-1113-5020 10-1113-5130 10-1113-5900 10-1113-6000	ACCOUNTING/ECON/FINANCE	TEACHING SALARIES ADMINISTRATIVE SALARIES STUDENT LABOR ALLOCATED FRINGES SUPPLIES & SERVICES	669,453 4,500 7,250 204,570 3,766 889,539
10-1114-5010 10-1114-5020 10-1114-5130 10-1114-5900 10-1114-6000	MANAGEMENT/MARKETING/MIS	TEACHING SALARIES ADMINISTRATIVE SALARIES STUDENT LABOR ALLOCATED FRINGES SUPPLIES & SERVICES	910,778 13,500 6,620 280,553 6,070
10-1210-5011 10-1210-5012 10-1210-5013 10-1210-5014 10-1210-5015 10-1210-5030 10-1210-5030 10-1210-5045 10-1210-5130 10-1210-5900 10-1210-6000 10-1210-6011	COLLEGE OF EDUCATION	SUMMER TEACHING-S1 SUMMER TEACHING-S2 OVERLOAD PAY-FALL OVERLOAD PAY-SPRING CLASSIFIED SALARIES ADMINISTRATIVE SALARIES EXTRA HELP SALARIES ADJUNCTS STUDENT LABOR ALLOCATED FRINGES SUPPLIES & SERVICES CONTINGENCY	1,217,521 44,846 44,846 15,000 15,000 28,773 58,750 1,700 328,300 8,110 85,077 4,254 1,500 636,156

636,156

Account	Department	Account Title	Amount
10-1211-5010	TEACHER EDUCATION	TEACHING SALARIES	355,019
10-1211-5015		CLASSIFIED SALARIES	13,680
10-1211-5020		ADMINISTRATIVE SALARIES	4,500
10-1211-5130		STUDENT LABOR	4,050
10-1211-5900		ALLOCATED FRINGES	113,280
10-1211-6000		SUPPLIES & SERVICES	6,854
10-1211-6180		TRAVEL	12,000
			509,383
10-1212-5015	ADMISS, FIELD EXP, & LICENSURE	CLASSIFIED SALARIES	23,412
10-1212-5900		ALLOCATED FRINGES	7,106
10-1212-6000		SUPPLIES & SERVICES	20,000
10-1212-6180		TRAVEL	10,000
			60,518
10-1214-5010	COUNSELING & PROF STUDIES	TEACHING SALARIES	385,224
10-1214-5015		CLASSIFIED SALARIES	13,680
10-1214-5020		ADMINISTRATIVE SALARIES	15,000
10-1214-5130		STUDENT LABOR	2,870
10-1214-5900		ALLOCATED FRINGES	125,635
10-1214-6000		SUPPLIES & SERVICES	3,000
			545,409
10-1221-5010	HKR	TEACHING SALARIES	686,703
10-1221-5015		CLASSIFIED SALARIES	22,800
10-1221-5020		ADMINISTRATIVE SALARIES	12,000
10-1221-5130		STUDENT LABOR	5,680
10-1221-5900		ALLOCATED FRINGES	219,003
10-1221-6000		SUPPLIES & SERVICES	9,463
			955,649
10-1223-5130	ATHLETIC TRAINING	STUDENT LABOR	2,290
10-1223-6000		SUPPLIES & SERVICES	1,000
			3,290
10-1225-5020	COLLEGE OF EDU-ASSESS-NCATE	ADMINISTRATIVE SALARIES	2,500
10-1225-5900		ALLOCATED FRINGES	759
			3,259

Account	Department	Account Title	Amount
10-1310-5011 10-1310-5012 10-1310-5013 10-1310-5014 10-1310-5020 10-1310-5030 10-1310-5045 10-1310-5130 10-1310-5130 10-1310-5900 10-1310-6001	COLLEGE OF LIBERAL & PERF ARTS	SUMMER TEACHING-S1 SUMMER TEACHING-S2 OVERLOAD PAY-FALL OVERLOAD PAY-SPRING CLASSIFIED SALARIES ADMINISTRATIVE SALARIES EXTRA HELP SALARIES ADJUNCTS STUDENT LABOR ALLOCATED FRINGES SUPPLIES & SERVICES CONTINGENCY	76,836 76,836 12,650 15,050 27,104 91,161 1,400 266,200 4,250 108,937 2,370 1,500
10-1311-5010 10-1311-5020 10-1311-5130 10-1311-5900 10-1311-6000	ART	TEACHING SALARIES ADMINISTRATIVE SALARIES STUDENT LABOR ALLOCATED FRINGES SUPPLIES & SERVICES	341,748 4,500 4,630 105,099 7,067 463,044
10-1313-6800	ENCORE	SCHOLARSHIPS & WAIVERS	9,700
10-1314-5010 10-1314-5020 10-1314-5030 10-1314-5900 10-1314-6000	PERFORMING ARTS & MASS COMM	TEACHING SALARIES ADMINISTRATIVE SALARIES EXTRA HELP SALARIES ALLOCATED FRINGES SUPPLIES & SERVICES	630,766 55,000 4,100 208,431 13,102 911,399
10-1316-5030 10-1316-5130 10-1316-5900 10-1316-6000	THEATRE PRODUCTION	EXTRA HELP SALARIES STUDENT LABOR ALLOCATED FRINGES SUPPLIES & SERVICES	1,000 26,270 67 20,000 47,337
10-1318-5130 10-1318-6000 10-1318-6180	BAND	STUDENT LABOR SUPPLIES & SERVICES TRAVEL	11,550 21,500 10,000
			43,050
10-1319-5130 10-1319-6000	CHOIR	STUDENT LABOR SUPPLIES & SERVICES	1,750 2,120
			3,870
10-1320-5130	JAZZ BAND	STUDENT LABOR	1,170

Account	Department	Account Title	Amount
10-1321-5010 10-1321-5020 10-1321-5030 10-1321-5130	LANGUAGES	TEACHING SALARIES ADMINISTRATIVE SALARIES EXTRA HELP SALARIES STUDENT LABOR	680,716 4,500 8,000 17,360
10-1321-5900 10-1321-6000		ALLOCATED FRINGES SUPPLIES & SERVICES	208,526 8,038
			927,140
10-1322-6000	YOUTH WRITING FEST.	SUPPLIES & SERVICES	2,000
10-1323-5020 10-1323-5130 10-1323-5900 10-1323-6000 10-1323-6180	WRITING CENTER	ADMINISTRATIVE SALARIES STUDENT LABOR ALLOCATED FRINGES SUPPLIES & SERVICES TRAVEL	27,894 13,970 8,467 475 349
			51,155
10-1324-5015 10-1324-5020 10-1324-5900 10-1324-6000	TRANSITIONAL STUDIES	CLASSIFIED SALARIES ADMINISTRATIVE SALARIES ALLOCATED FRINGES SUPPLIES & SERVICES	11,400 8,000 5,889 500
			25,789
10-1325-5020 10-1325-5030 10-1325-5130 10-1325-5900 10-1325-6000	ESL-ENGLISH AS A 2ND LANGUAGE	ADMINISTRATIVE SALARIES EXTRA HELP SALARIES STUDENT LABOR ALLOCATED FRINGES SUPPLIES & SERVICES	36,204 10,000 1,030 11,661 2,000
			60,895
10-1331-5010 10-1331-5020 10-1331-5130 10-1331-5900 10-1331-6000	HISTORY	TEACHING SALARIES ADMINISTRATIVE SALARIES STUDENT LABOR ALLOCATED FRINGES SUPPLIES & SERVICES	393,018 2,500 16,590 120,055 4,600
			536,763
10-1332-5010 10-1332-5015 10-1332-5020 10-1332-5130 10-1332-5900 10-1332-6000	BEHAVIORAL/SOCIAL SCIENCES	TEACHING SALARIES CLASSIFIED SALARIES ADMINISTRATIVE SALARIES STUDENT LABOR ALLOCATED FRINGES SUPPLIES & SERVICES	403,272 22,800 4,500 12,730 130,695 6,543
			580,540
10-1333-6000	PUBLIC ADMINISTRATION	SUPPLIES & SERVICES	995
10-1336-6000	ANTHROPOLOGY	SUPPLIES & SERVICES	369

Account	Department	Account Title	Amount
10-1337-6000	ARCHEOLOGY/ANTHROPOLOGY	SUPPLIES & SERVICES	10,215
10-1410-5011 10-1410-5012 10-1410-5013 10-1410-5014 10-1410-5020 10-1410-5030 10-1410-5030 10-1410-5045 10-1410-5130 10-1410-5900 10-1410-6001	COLLEGE OF SCI & ENGINEERING	SUMMER TEACHING-S1 SUMMER TEACHING-S2 OVERLOAD PAY-FALL OVERLOAD PAY-SPRING CLASSIFIED SALARIES ADMINISTRATIVE SALARIES EXTRA HELP SALARIES ADJUNCTS STUDENT LABOR ALLOCATED FRINGES SUPPLIES & SERVICES CONTINGENCY	52,802 52,802 11,500 11,500 49,257 100,000 1,000 231,300 7,170 99,955 3,438 1,500
10-1411-5010 10-1411-5015 10-1411-5020 10-1411-5030 10-1411-5130 10-1411-5900 10-1411-6000	AGRICULTURE	TEACHING SALARIES CLASSIFIED SALARIES ADMINISTRATIVE SALARIES EXTRA HELP SALARIES STUDENT LABOR ALLOCATED FRINGES SUPPLIES & SERVICES	441,519 22,433 3,000 1,000 7,290 141,805 5,870 622,917
10-1412-5010 10-1412-5020 10-1412-5030 10-1412-5130 10-1412-5900 10-1412-6000	BIOLOGY	TEACHING SALARIES ADMINISTRATIVE SALARIES EXTRA HELP SALARIES STUDENT LABOR ALLOCATED FRINGES SUPPLIES & SERVICES	528,456 4,500 1,000 19,710 161,839 17,122 732,627
10-1413-5010 10-1413-5015 10-1413-5020 10-1413-5030 10-1413-5130 10-1413-5900 10-1413-6000 10-1413-6180 10-1413-6460	NURSING	TEACHING SALARIES CLASSIFIED SALARIES ADMINISTRATIVE SALARIES EXTRA HELP SALARIES STUDENT LABOR ALLOCATED FRINGES SUPPLIES & SERVICES TRAVEL INSURANCE	949,257 23,412 68,500 500 11,830 316,067 17,870 6,535 2,500
10-1414-5130 10-1414-6000	VO AGRI	STUDENT LABOR SUPPLIES & SERVICES	1,396,471 1,100 1,900 3,000

PUBLIC HEALTH ENGINEERING & PHYSICS	TEACHING SALARIES ALLOCATED FRINGES TEACHING SALARIES	60,000 18,212 78,212
ENGINEERING & PHYSICS	TEACHING SALARIES	78,212
ENGINEERING & PHYSICS	TEACHING SALARIES	
	ADMINISTRATIVE SALARIES STUDENT LABOR ALLOCATED FRINGES SUPPLIES & SERVICES	517,180 46,500 5,290 171,098 16,370
		756,438
BIOCHEMISTRY & CHEMISTRY	TEACHING SALARIES ADMINISTRATIVE SALARIES STUDENT LABOR ALLOCATED FRINGES SUPPLIES & SERVICES	364,993 2,500 6,620 111,548 10,490
		496,151
NATURAL RESOURCE RESEARCH CTR	ADMINISTRATIVE SALARIES EXTRA HELP SALARIES STUDENT LABOR ALLOCATED FRINGES SUPPLIES & SERVICES EQUIPMENT PURCHASES	47,096 2,500 15,610 14,463 9,346 10,000
		99,015
MATH & COMPUTER SCIENCE	TEACHING SALARIES CLASSIFIED SALARIES ADMINISTRATIVE SALARIES EXTRA HELP SALARIES STUDENT LABOR ALLOCATED FRINGES SUPPLIES & SERVICES	889,968 22,433 11,500 1,000 7,660 280,506 17,370
		1,230,437
FRESH. RETENTION COURSES	TEACHING SALARIES ADJUNCTS STUDENT LABOR ALLOCATED FRINGES SUPPLIES & SERVICES	24,116 111,800 15,240 14,834 2,905 168,895
	NATURAL RESOURCE RESEARCH CTR	STUDENT LABOR ALLOCATED FRINGES SUPPLIES & SERVICESBIOCHEMISTRY & CHEMISTRYTEACHING SALARIES ADMINISTRATIVE SALARIES STUDENT LABOR ALLOCATED FRINGES SUPPLIES & SERVICESNATURAL RESOURCE RESEARCH CTRADMINISTRATIVE SALARIES EXTRA HELP SALARIES SUPPLIES & SERVICESMATURAL RESOURCE RESEARCH CTRADMINISTRATIVE SALARIES EXTRA HELP SALARIES SUPPLIES & SERVICESMATH & COMPUTER SCIENCETEACHING SALARIES CLASSIFIED SALARIES EXTRA HELP SALARIES STUDENT LABOR ALLOCATED FRINGES SUPPLIES & SERVICESFRESH. RETENTION COURSESTEACHING SALARIES ADJUNCTS STUDENT LABOR ALLOCATED FRINGESFRESH. RETENTION COURSESTEACHING SALARIES ADJUNCTS STUDENT LABOR ALLOCATED FRINGES

Account	Department	Account Title	Amount
10-1450-5020 10-1450-5030 10-1450-5130 10-1450-5900 10-1450-6000 10-1450-6800 10-1450-8300	HONORS COLLEGE	ADMINISTRATIVE SALARIES EXTRA HELP SALARIES STUDENT LABOR ALLOCATED FRINGES SUPPLIES & SERVICES SCHOLARSHIPS & WAIVERS INTERFUND TRANSFERS	74,712 500 1,020 22,711 4,500 105,300 9,700
10-1453-6000 10-1453-6180	FACULTY RECRUITING	SUPPLIES & SERVICES TRAVEL	218,443 18,916 5,000 23,916
10-1454-6000	INTERNATIONAL PROCESS. SERVICE	SUPPLIES & SERVICES	22,500
10-1463-5020 10-1463-5900 10-1463-6000	CENTER FOR ECONOMIC EDUCATION	ADMINISTRATIVE SALARIES ALLOCATED FRINGES SUPPLIES & SERVICES	18,983 5,762 332
10-1485-5020 10-1485-5900 10-1485-6000 10-1485-6180	CONCURRENT	ADMINISTRATIVE SALARIES ALLOCATED FRINGES SUPPLIES & SERVICES TRAVEL	25,077 65,000 19,730 2,750 2,000
10-1510-5015 10-1510-5020 10-1510-5025 10-1510-5030 10-1510-5900 10-1510-6000 10-1510-6011 10-1510-6180 10-1510-6800	SCHOOL OF GRADUATE STUDIES	CLASSIFIED SALARIES ADMINISTRATIVE SALARIES GRADUATE ASSISTANTS EXTRA HELP SALARIES ALLOCATED FRINGES SUPPLIES & SERVICES CONTINGENCY TRAVEL SCHOLARSHIPS & WAIVERS	89,480 22,800 188,250 278,540 1,000 64,129 8,787 1,500 6,000 2,640
10-1520-5020 10-1520-5900 10-1520-6000	UNIVERSITY STUDIES	ADMINISTRATIVE SALARIES ALLOCATED FRINGES SUPPLIES & SERVICES	573,646 12,750 3,870 800 17,420
TOTAL FOR IN	STRUCTION		16,774,185

Account	Department	Account Title	Amount
10-2005-6000 10-2005-6180	GRANTS ADMIN.	SUPPLIES & SERVICES TRAVEL	1,178 967
			2,145
10-2006-6000	C/S GRANTS	SUPPLIES & SERVICES	22,857
10-2220-6000	BUS INTELLECTUAL CONTR/RES	SUPPLIES & SERVICES	678
10-2310-5130 10-2310-6180	C/S UPWARD BOUND	STUDENT LABOR TRAVEL	3,100 159
			3,259
10-2361-5020 10-2361-5900 10-2361-6180	C/S SMALL BUSINESS DEV-FY20	ADMINISTRATIVE SALARIES ALLOCATED FRINGES TRAVEL	18,197 14,957 2,250
			35,404
10-2362-5020 10-2362-5900 10-2362-6180	C/S SMALL BUSINESS DEV-FY21	ADMINISTRATIVE SALARIES ALLOCATED FRINGES TRAVEL	18,197 14,957 2,250
			35,404
10-2600-6000	CLASSROOM TECHNOLOGY	SUPPLIES & SERVICES	5,984
10-2800-5900 10-2800-6000	FACULTY RESEARCH	ALLOCATED FRINGES SUPPLIES & SERVICES	24,033 58,953
			82,986
10-2900-6000	TEACHING TECH. RESEARCH	SUPPLIES & SERVICES	7,760
10-2975-6000	STUDENT RESEARCH	SUPPLIES & SERVICES	6,000
10-2980-6180	SPECIAL STUDENT TRAVEL	TRAVEL	1,197
TOTAL FOR RE	ESEARCH		203,674
10-3010-5130	GOLDEN TRIANGLE	STUDENT LABOR	550
10-3022-6000	MAKING MAGNOLIA BLOSSOM	SUPPLIES & SERVICES	2,025
10-3050-5020 10-3050-5900	ECONOMIC DEVELOPMENT	ADMINISTRATIVE SALARIES ALLOCATED FRINGES	10,200 3,096
			13,296

Account	Department	Account Title	Amount
10-3150-5130 10-3150-6000	MAGNOLIA CHRB-HUD	STUDENT LABOR SUPPLIES & SERVICES	550 655
			1,205
10-3195-5030 10-3195-5900 10-3195-6000 10-3195-6180	COMMUNITY ENRICHMENT	EXTRA HELP SALARIES ALLOCATED FRINGES SUPPLIES & SERVICES TRAVEL	500 34 6,215 200 6,949
$\begin{array}{c} 10-3196-5020\\ 10-3196-5030\\ 10-3196-5130\\ 10-3196-5900\\ 10-3196-6000\\ 10-3196-6005\\ 10-3196-6180\\ 10-3196-6451\\ 10-3196-6452\\ 10-3196-6453\end{array}$	SAU ON THE SQUARE	ADMINISTRATIVE SALARIES EXTRA HELP SALARIES STUDENT LABOR ALLOCATED FRINGES SUPPLIES & SERVICES OTHER SUPPLIES TRAVEL ELECTRIC GAS WATER	$\begin{array}{r} 30,000\\ 7,500\\ 26,550\\ 9,610\\ 5,000\\ 60,000\\ 100\\ 5,000\\ 1,000\\ 1,250\end{array}$
10-3200-5020 10-3200-5900 10-3200-6000	VISTA PROGRAM	ADMINISTRATIVE SALARIES ALLOCATED FRINGES SUPPLIES & SERVICES	146,010 36,000 10,927 55,000
			101,927
10-3421-6000	SCIENCE FAIR	SUPPLIES & SERVICES	995
10-3461-5030 10-3461-5900 10-3461-6000	COMMUNITY EDUCATION	EXTRA HELP SALARIES ALLOCATED FRINGES SUPPLIES & SERVICES	7,500 504 4,000
			12,004
10-3465-6000	RURAL STUDIES	SUPPLIES & SERVICES	1,000
TOTAL FOR PL	JBLIC SERVICE		285,961
10-4000-5020 10-4000-5900	ACADEMIC SUPPORT	ADMINISTRATIVE SALARIES ALLOCATED FRINGES	43,657 13,252
			56,909

Account	Department	Account Title	Amount
10-4010-5015 10-4010-5020 10-4010-5030	LIBRARY	CLASSIFIED SALARIES ADMINISTRATIVE SALARIES EXTRA HELP SALARIES FED CWSP	57,294 232,498 500 70,210
10-4010-5130			79,310
10-4010-5900 10-4010-6000		ALLOCATED FRINGES SUPPLIES & SERVICES	87,996 15,600
10-4010-8000		EQUIPMENT PURCHASES	49,770
10-4010-7450		LIBRARY HOLDINGS	67,947
10-4010-7451		LIBRARY HOLDINGS-SUBSCRIPTION	298,630
10-4010-7452		SUBCRIPTIONS OTHER	160,605
		_	1,050,150
10-4014-6000	REMEDIATION TESTING	SUPPLIES & SERVICES	1,875
10-4015-6000	LIVE TEXT SUBSCRIPTIONS	SUPPLIES & SERVICES	192,100
10-4110-5130	MULTIMEDIA TECHNOLOGY	STUDENT LABOR	2,040
10-4110-6000	MOLTIMEDIA TECHNOLOGI	SUPPLIES & SERVICES	2,040
			4,049
10-4195-6000	FACULTY ENRICHMENT	SUPPLIES & SERVICES	2,000
10-4197-6000	FACULTY SENATE	SUPPLIES & SERVICES	345
10-4300-5015	FARM/DAIRY	CLASSIFIED SALARIES	12,022
10-4300-5020		ADMINISTRATIVE SALARIES	92,208
10-4300-5030		EXTRA HELP SALARIES	10,000
10-4300-5130		FED CWSP	81,940
10-4300-5900		ALLOCATED FRINGES	32,310
10-4300-6000		SUPPLIES & SERVICES	93,000
10-4300-6001		TRANSFERS TO AGENCIES	25,000
10-4300-6180		TRAVEL	970
			347,450
10-4301-6004	MONROE FARM	ACCOUNTING/PROF FEES	5,000
10-4350-5015	SAU AQUATIC CENTER	CLASSIFIED SALARIES	25,268
10-4350-5130		STUDENT LABOR	16,100
10-4350-5900		ALLOCATED FRINGES	7,670
10-4350-6000		SUPPLIES & SERVICES	2,000
			51,038
10-4432-5130	MATH LAB	STUDENT LABOR	2,650
10-4432-6000		SUPPLIES & SERVICES	2,000
		<u> </u>	
			2,912
10-4510-6000	FACULTY DEVELOPMENT	SUPPLIES & SERVICES	8,000
10-4512-6000	HONOR PROFESSOR AWARDS	SUPPLIES & SERVICES	3,880

Account	Department	Account Title	Amount
10-4515-6000 10-4515-7000	FACULTY EVALUATIONS	SUPPLIES & SERVICES EQUIPMENT PURCHASES	4,500 2,000
			6,500
10-4516-6000	FAC EVAL/ADMIN	SUPPLIES & SERVICES	346
10-4517-5020 10-4517-5030 10-4517-5900 10-4517-6000	ACADEMIC ACCREDITATION	ADMINISTRATIVE SALARIES EXTRA HELP SALARIES ALLOCATED FRINGES SUPPLIES & SERVICES	5,000 1,000 1,585 55,000 62,585
10-4518-5020 10-4518-5030 10-4518-5900 10-4518-6000	INSTITUTIONAL EFFECTIVENESS	ADMINISTRATIVE SALARIES EXTRA HELP SALARIES ALLOCATED FRINGES SUPPLIES & SERVICES	75,949 5,000 23,389 1,500
			105,838
10-4519-5020 10-4519-5900 10-4519-6000 10-4519-6180	CQI CONTINUOUS IMPROVEMENT	ADMINISTRATIVE SALARIES ALLOCATED FRINGES SUPPLIES & SERVICES TRAVEL	25,000 7,588 7,370 5,000
			44,958
10-4521-5020 10-4521-5030 10-4521-5130 10-4521-5900 10-4521-6000 10-4521-6180	TITLE IX	ADMINISTRATIVE SALARIES EXTRA HELP SALARIES STUDENT LABOR ALLOCATED FRINGES SUPPLIES & SERVICES TRAVEL	5,000 5,800 1,250 1,908 3,037 700
10-4523-5015 10-4523-5020 10-4523-5900 10-4523-6000 10-4523-6060 10-4523-6180 10-4523-6611 10-4523-6621 10-4523-7000	INFORMATION TECH SERVICES	CLASSIFIED SALARIES ADMINISTRATIVE SALARIES ALLOCATED FRINGES SUPPLIES & SERVICES MNTCE/SERVICE CONTRACTS TRAVEL PRINCIPAL ON LEASE INTEREST ON LEASE EQUIPMENT PURCHASES	17,695 145,447 235,742 115,705 40,222 326,434 1,940 37,715 2,277 62,699 968 181

968,181

Account	Department	Account Title	Amount
10-4530-5015 10-4530-5020 10-4530-5030 10-4530-5130 10-4530-6000 10-4530-6060 10-4530-6611 10-4530-6621 10-4530-7000	TECHNOLOGY COMPUTER LAB	CLASSIFIED SALARIES ADMINISTRATIVE SALARIES EXTRA HELP SALARIES STUDENT LABOR ALLOCATED FRINGES SUPPLIES & SERVICES MNTCE/SERVICE CONTRACTS PRINCIPAL ON LEASE INTEREST ON LEASE EQUIPMENT PURCHASES	48,624 143,097 2,902 18,210 58,390 38,764 236,001 37,714 2,276 144,864 730,842
10-4560-7000	CLASSROOM TECHNOLOGY FEE	EQUIPMENT PURCHASES	112,600
10-4570-5015 10-4570-5020 10-4570-5130 10-4570-5900 10-4570-6000 10-4570-6180	ADVISING CENTER	CLASSIFIED SALARIES ADMINISTRATIVE SALARIES STUDENT LABOR ALLOCATED FRINGES SUPPLIES & SERVICES TRAVEL	26,000 168,565 11,540 59,058 6,615 155 271,933
10-4572-5020 10-4572-5900 10-4572-6000	ACADEMIC ADVISORS	ADMINISTRATIVE SALARIES ALLOCATED FRINGES SUPPLIES & SERVICES	144,528 43,870 2,200
10-4575-5020 10-4575-5030 10-4575-5900 10-4575-6000	DISTANCE LEARNING	ADMINISTRATIVE SALARIES EXTRA HELP SALARIES ALLOCATED FRINGES SUPPLIES & SERVICES	190,598 57,096 500 17,364 100,000 174,960
10-4580-6000	BLACKBOARD	SUPPLIES & SERVICES	62,453
TOTAL FOR AC	CADEMIC SUPPORT		4,475,197
10-5100-5015 10-5100-5020 10-5100-5030 10-5100-5130 10-5100-5900 10-5100-6000 10-5100-6180	OFFICE OF STUDENT LIFE	CLASSIFIED SALARIES ADMINISTRATIVE SALARIES EXTRA HELP SALARIES STUDENT LABOR ALLOCATED FRINGES SUPPLIES & SERVICES TRAVEL	25,268 80,700 1,000 11,210 32,232 18,845 415 169,670

Account	Department	Account Title	Amount
10-5110-5015 10-5110-5020 10-5110-5130 10-5110-5900 10-5110-6000 10-5110-6180	STUDENT ACTIVITIES	CLASSIFIED SALARIES ADMINISTRATIVE SALARIES STUDENT LABOR ALLOCATED FRINGES SUPPLIES & SERVICES TRAVEL	54,247 87,610 11,810 43,059 8,056 323
			205,105
10-5115-6000 10-5115-6180 10-5115-6800	STUDENT ORIENTATION	SUPPLIES & SERVICES TRAVEL SCHOLARSHIPS & WAIVERS	4,705 78 12,354
			17,137
10-5116-5010 10-5116-5020 10-5116-5900 10-5116-6000 10-5116-6180	RESIDENTIAL LEARNING COMMUN.	TEACHING SALARIES ADMINISTRATIVE SALARIES ALLOCATED FRINGES SUPPLIES & SERVICES TRAVEL	5,100 1,200 1,912 1,592 5,000
			14,804
10-5120-5130 10-5120-6000	PROJECT PAL	STUDENT LABOR SUPPLIES & SERVICES	21,300 700
			22,000
10-5125-5020 10-5125-5130 10-5125-5900 10-5125-6000 10-5125-6180	MULTICULTURAL SERVICES	ADMINISTRATIVE SALARIES STUDENT LABOR ALLOCATED FRINGES SUPPLIES & SERVICES TRAVEL	59,783 11,230 18,146 12,899 900 102,958
10-5130-5130	ACTIVITIES SET UP	STUDENT LABOR	3,110
10-5190-6000 10-5190-6180 10-5190-6800	PRESIDENT'S AMBASSADORS	SUPPLIES & SERVICES TRAVEL SCHOLARSHIPS & WAIVERS	14,944 192 96,000 111,136
10-5195-6000	STUDENT ENRICHMENT	SUPPLIES & SERVICES	500
10-5200-5030 10-5200-5130 10-5200-5900 10-5200-6000 10-5200-6180	INTRAMURALS	EXTRA HELP SALARIES STUDENT LABOR ALLOCATED FRINGES SUPPLIES & SERVICES TRAVEL	3,000 18,080 202 1,866 58 23,206

Account	Department	Account Title	Amount
10-5220-5020 10-5220-5030 10-5220-5900 10-5220-6000 10-5220-6180 10-5220-6800	CHEERLEADERS	ADMINISTRATIVE SALARIES EXTRA HELP SALARIES ALLOCATED FRINGES SUPPLIES & SERVICES TRAVEL SCHOLARSHIPS & WAIVERS	4,000 1,300 1,302 5,544 3,000 37,200
			52,346
10-5225-5020 10-5225-5030 10-5225-5130 10-5225-5900 10-5225-6000 10-5225-6180 10-5225-8200	MULERIDER ACTIVITY CENTER	ADMINISTRATIVE SALARIES EXTRA HELP SALARIES STUDENT LABOR ALLOCATED FRINGES SUPPLIES & SERVICES TRAVEL M & O TRANSFER	56,943 1,000 166,950 17,352 13,500 500 43,500
			299,745
10-5300-5015 10-5300-5020 10-5300-5130 10-5300-5900 10-5300-6000 10-5300-6180	DEPARTMENT OF CAREER SERVICES	CLASSIFIED SALARIES ADMINISTRATIVE SALARIES STUDENT LABOR ALLOCATED FRINGES SUPPLIES & SERVICES TRAVEL	11,000 45,198 5,270 17,058 1,636 194
			80,356
10-5310-5015 10-5310-5020 10-5310-5130 10-5310-5900 10-5310-6000 10-5310-6009 10-5310-6180	TESTING/DISABILITY SERVICES	CLASSIFIED SALARIES ADMINISTRATIVE SALARIES FED CWSP ALLOCATED FRINGES SUPPLIES & SERVICES GENERAL TESTING FEES TRAVEL	30,600 45,118 8,050 22,983 8,100 1,500 280
			116,631
10-5311-5015 10-5311-5020 10-5311-5130 10-5311-5900 10-5311-6000 10-5311-6180	COUNSELING SERVICES	CLASSIFIED SALARIES ADMINISTRATIVE SALARIES STUDENT LABOR ALLOCATED FRINGES SUPPLIES & SERVICES TRAVEL	22,800 166,114 2,890 57,342 3,375 400 252,921
10-5312-5130	ADA	STUDENT LABOR	3,140
10-5312-6000		SUPPLIES & SERVICES	583
			3,723

Account	Department	Account Title	Amount
10-5315-5130	ADAPT	STUDENT LABOR	1,070
10-5315-6000		SUPPLIES & SERVICES	1,386
10-5315-6180		TRAVEL	118
			2,574
10-5318-5015	EARLY INTERVENTION SERVICES	CLASSIFIED SALARIES	11,000
10-5318-5020		ADMINISTRATIVE SALARIES	70,150
10-5318-5030		EXTRA HELP SALARIES	1,000
10-5318-5130		STUDENT LABOR	16,360
10-5318-5900		ALLOCATED FRINGES	24,699
10-5318-6000		SUPPLIES & SERVICES	982
10-5318-6180		TRAVEL	291
			124,482
10-5320-6000	ASSESSMENT FEE (VPAA)	SUPPLIES & SERVICES	18,000
10-5400-5015	FINANCIAL AID	CLASSIFIED SALARIES	269,926
10-5400-5020		ADMINISTRATIVE SALARIES	69,092
10-5400-5030		EXTRA HELP SALARIES	30,000
10-5400-5130		STUDENT LABOR	33,580
10-5400-5900		ALLOCATED FRINGES	104,921
10-5400-6000		SUPPLIES & SERVICES	10,228
10-5400-6180		TRAVEL	581
			518,328
10-5425-5015	BUSINESS OFFICE	CLASSIFIED SALARIES	107,073
10-5425-5020		ADMINISTRATIVE SALARIES	50,000
10-5425-5030		EXTRA HELP SALARIES	25,000
10-5425-5900		ALLOCATED FRINGES	49,358
10-5425-6000		SUPPLIES & SERVICES	11,250
10-5425-6180		TRAVEL	500
			243,181
10-5450-5020	STUDENT AID COMPLIANCE	ADMINISTRATIVE SALARIES	6,000
10-5450-5900		ALLOCATED FRINGES	1,821
			7,821
10-5500-5015	ENROLLMENT SERVICES	CLASSIFIED SALARIES	54,727
10-5500-5020		ADMINISTRATIVE SALARIES	389,443
10-5500-5030		EXTRA HELP SALARIES	5,000
10-5500-5130		STUDENT LABOR	18,490
10-5500-5900		ALLOCATED FRINGES	135,158
10-5500-6000		SUPPLIES & SERVICES	77,186
10-5500-6060		MNTCE/SERVICE CONTRACTS	30,000
10-5500-6180		TRAVEL	51,703
			761,707

Account	Department	Account Title	Amount
10-5504-5020 10-5504-5900 10-5504-6000	UNIVERSITY OUTREACH-TEXARKANA	ADMINISTRATIVE SALARIES ALLOCATED FRINGES SUPPLIES & SERVICES	50,000 15,177 20,250
			85,427
10-5505-5015 10-5505-5020 10-5505-5030 10-5505-5130 10-5505-5900 10-5505-6000 10-5505-6060 10-5505-6180	OFFICE OF INTERNATIONAL STU	CLASSIFIED SALARIES ADMINISTRATIVE SALARIES EXTRA HELP SALARIES STUDENT LABOR ALLOCATED FRINGES SUPPLIES & SERVICES MNTCE/SERVICE CONTRACTS TRAVEL	28,000 90,600 3,500 7,630 36,235 5,311 20,400 1,843
			193,519
10-5507-6180	INTL STUDENT RECRUITING	TRAVEL	1,000
10-5510-6000	CATALOGS & SCHEDULES	SUPPLIES & SERVICES	5,000
10-5515-6000	PUBLICATIONS	SUPPLIES & SERVICES	31,562
10-5516-6000	MARKETING	SUPPLIES & SERVICES	230,000
10-5550-5020 10-5550-5130 10-5550-5900 10-5550-6000 10-5550-6180	STUDENT SUCCESS	ADMINISTRATIVE SALARIES STUDENT LABOR ALLOCATED FRINGES SUPPLIES & SERVICES TRAVEL	82,000 6,830 24,890 74,300 1,406
			189,426
10-5560-5030 10-5560-5130 10-5560-5900 10-5560-6000	FRESHMEN ORIENTATION (BAM)	EXTRA HELP SALARIES STUDENT LABOR ALLOCATED FRINGES SUPPLIES & SERVICES	6,000 4,100 403 27,000
			37,503
10-5600-5015 10-5600-5020 10-5600-5130 10-5600-5900 10-5600-6000	REGISTRAR	CLASSIFIED SALARIES ADMINISTRATIVE SALARIES STUDENT LABOR ALLOCATED FRINGES SUPPLIES & SERVICES	94,479 124,993 20,320 66,618 9,340
			315,750
10-5601-6000	REGISTRAR-VETERAN'S ADMIN	SUPPLIES & SERVICES	384
10-5610-6000 10-5610-6060	STUDENT DATA IMAGING	SUPPLIES & SERVICES MNTCE/SERVICE CONTRACTS	9,937 23,216
			33,153

Account	Department	Account Title	Amount
10-5611-6000	STUDENT MESSAGING SERVICE	SUPPLIES & SERVICES	6,500
TOTAL FOR ST	TUDENT SERVICES		4,280,665
10-6001-5015 10-6001-5900	AGENCY TRANSFERS	CLASSIFIED SALARIES ALLOCATED FRINGES	23,412 7,106
			30,518
10-6100-6000 10-6100-6180	BOARD OF TRUSTEES	SUPPLIES & SERVICES TRAVEL	1,000 1,000
			2,000
10-6110-5015 10-6110-5020 10-6110-5130 10-6110-5900 10-6110-6000 10-6110-6180	PRESIDENT	CLASSIFIED SALARIES ADMINISTRATIVE SALARIES STUDENT LABOR ALLOCATED FRINGES SUPPLIES & SERVICES TRAVEL	45,071 235,000 13,800 85,012 5,000 1,880 385,763
10-6114-6180	PRESIDENT EMERITUS	TRAVEL	600
10-6116-5020 10-6116-5900 10-6116-6000 10-6116-6180	EXTERNAL RELATIONS	ADMINISTRATIVE SALARIES ALLOCATED FRINGES SUPPLIES & SERVICES TRAVEL	76,500 23,221 26,000 1,800
10-6120-5015 10-6120-5020 10-6120-5030 10-6120-5130 10-6120-5900 10-6120-6000 10-6120-6180	VP ACADEMIC AFFAIRS	CLASSIFIED SALARIES ADMINISTRATIVE SALARIES EXTRA HELP SALARIES STUDENT LABOR ALLOCATED FRINGES SUPPLIES & SERVICES TRAVEL	127,521 46,070 171,666 1,000 8,380 66,158 11,375 5,943
			310,592
10-6121-6000	VPAA-CONTINGENCY	SUPPLIES & SERVICES	3,785
10-6130-5020 10-6130-5900 10-6130-6000 10-6130-6180	VP ADMIN/LEGAL COUNSEL	ADMINISTRATIVE SALARIES ALLOCATED FRINGES SUPPLIES & SERVICES TRAVEL	136,962 41,573 5,000 747
			184,282
10-6131-6000	VP ADMIN (CONTINGENCY)	SUPPLIES & SERVICES	5,000

Account	Department	Account Title	Amount
10-6135-5015 10-6135-5020 10-6135-5900 10-6135-6000	VP FINANCE	CLASSIFIED SALARIES ADMINISTRATIVE SALARIES ALLOCATED FRINGES SUPPLIES & SERVICES	29,838 135,469 50,177 5,000
10-6135-6180		TRAVEL	800
10-6136-6000	VP FINANCE (CONTINGENCY)	SUPPLIES & SERVICES	5,000
10-6137-8300	UNIVERSITY RESERVES	INTERFUND TRANSFERS	(2,350,000)
10-6140-5015 10-6140-5020 10-6140-5030 10-6140-5900 10-6140-6000 10-6140-6180	VP STUDENT AFFAIRS	CLASSIFIED SALARIES ADMINISTRATIVE SALARIES EXTRA HELP SALARIES ALLOCATED FRINGES SUPPLIES & SERVICES TRAVEL	80,239 176,599 1,000 78,027 20,000 972 356,837
10-6141-6000	VP STUD AFFAIRS (CONTINGENCY)	SUPPLIES & SERVICES	15,000
10-6160-5020 10-6160-5900 10-6160-6000	INSTITUTIONAL RESEARCH	ADMINISTRATIVE SALARIES ALLOCATED FRINGES SUPPLIES & SERVICES	66,300 20,125 2,000
			88,425
10-6175-6000	INSTITUTIONAL MEMBERSHIP	SUPPLIES & SERVICES	62,132
10-6180-5030 10-6180-5130 10-6180-5900 10-6180-6000	OVERSTREET	EXTRA HELP SALARIES STUDENT LABOR ALLOCATED FRINGES SUPPLIES & SERVICES	1,000 18,880 67 1,685 21,632
10-6190-6000	LEGAL/COLLECTIONS	SUPPLIES & SERVICES	40,000
10-6195-6000	OFFICIAL FUNCTIONS	SUPPLIES & SERVICES	5,000
10-6198-6000	STAFF SENATE	SUPPLIES & SERVICES	270
10-6200-5015 10-6200-5020 10-6200-5130 10-6200-5900 10-6200-6180	OFFICE OF ACCOUNTING	CLASSIFIED SALARIES ADMINISTRATIVE SALARIES STUDENT LABOR ALLOCATED FRINGES TRAVEL	77,616 70,380 4,630 44,922 1,100
40.0005.0005			198,648
10-6205-6000	BAD DEBTS	SUPPLIES & SERVICES	225,000
10-6230-6000	VISA/MASTERCARD	SUPPLIES & SERVICES	200,000

Account	Department	Account Title	Amount
10-6300-5015 10-6300-5020 10-6300-5030 10-6300-5130 10-6300-5900 10-6300-6000 10-6300-6180	HUMAN RESOURCES	CLASSIFIED SALARIES ADMINISTRATIVE SALARIES EXTRA HELP SALARIES STUDENT LABOR ALLOCATED FRINGES SUPPLIES & SERVICES TRAVEL	28,728 58,038 15,000 12,530 27,345 4,492 400
			146,533
10-6305-5015 10-6305-5020 10-6305-5130 10-6305-5900 10-6305-6000 10-6305-6180	OFFICE OF PURCHASING/PAYROLL	CLASSIFIED SALARIES ADMINISTRATIVE SALARIES STUDENT LABOR ALLOCATED FRINGES SUPPLIES & SERVICES TRAVEL	99,640 55,000 8,200 46,939 12,000 600 222,379
10-6310-6000	TELEPHONE	SUPPLIES & SERVICES	2,700
10-6310-6060		MNTCE/SERVICE CONTRACTS	35,275
			37,975
10-6312-5015 10-6312-5130 10-6312-5900 10-6312-6000	TELEPHONE - ENROLLMENT	CLASSIFIED SALARIES STUDENT LABOR ALLOCATED FRINGES SUPPLIES & SERVICES	22,800 4,410 6,921 2,152
			36,283
10-6320-5015 10-6320-5130 10-6320-5900 10-6320-6000 10-6320-6460	MOTOR POOL	CLASSIFIED SALARIES STUDENT LABOR ALLOCATED FRINGES SUPPLIES & SERVICES INSURANCE	38,589 2,250 11,713 20,000 54,684 127,236
10-6321-6000	MOTOR POOL-COST ALLOCATION	SUPPLIES & SERVICES	(40,000)
10-6330-5015 10-6330-5020 10-6330-5030 10-6330-5130 10-6330-5900 10-6330-6000 10-6330-6005 10-6330-6180	UNIVERSITY POLICE	CLASSIFIED SALARIES ADMINISTRATIVE SALARIES EXTRA HELP SALARIES STUDENT LABOR ALLOCATED FRINGES SUPPLIES & SERVICES OTHER SUPPLIES TRAVEL	234,966 134,669 10,000 15,990 112,870 19,657 15,000 7,954 551,106

Account	Department	Account Title	Amount
10-6331-5015 10-6331-5900 10-6331-8300	POLICE - PUBLIC SAFETY FEE	CLASSIFIED SALARIES ALLOCATED FRINGES INTERFUND TRANSFERS	35,700 10,836 (147,735)
			(101,199)
10-6340-6460	GENERAL INSURANCE	INSURANCE	70,500
		-	70,500
10-6345-6000 10-6345-6180	STAFF RECRUITMENT	SUPPLIES & SERVICES TRAVEL	11,250 663
		-	11,913
10-6350-6000	STAFF DEVELOPMENT	SUPPLIES & SERVICES	18,456
10-6400-5015 10-6400-5020 10-6400-5900 10-6400-6000 10-6400-6060	ADMINISTRATIVE TECHNOLOGY	CLASSIFIED SALARIES ADMINISTRATIVE SALARIES ALLOCATED FRINGES SUPPLIES & SERVICES MNTCE/SERVICE CONTRACTS	49,854 43,657 28,384 7,222 150,966 280,083
10-6410-5015 10-6410-5020 10-6410-5130 10-6410-5900 10-6410-6008 10-6410-6180 10-6410-8300	ALUMNI	CLASSIFIED SALARIES ADMINISTRATIVE SALARIES FED CWSP ALLOCATED FRINGES SUPPLIES & SERVICES BUILDING/GROUNDS EXPENSES TRAVEL INTERFUND TRANSFERS	23,695 116,460 7,640 42,542 23,500 4,000 1,000 25,000
		-	243,837
10-6411-6000	ALUMNI/DEVELOPMENT PUBLICATION	SUPPLIES & SERVICES	66,190
10-6420-5015 10-6420-5020 10-6420-5130 10-6420-5900	SAU FOUNDATION	CLASSIFIED SALARIES ADMINISTRATIVE SALARIES STUDENT LABOR ALLOCATED FRINGES	66,225 79,560 3,970 44,251
40 0404 5045			194,006
10-6421-5015 10-6421-5020 10-6421-5030 10-6421-5130 10-6421-5900 10-6421-6000 10-6421-6180	DEVELOPMENT	CLASSIFIED SALARIES ADMINISTRATIVE SALARIES EXTRA HELP SALARIES FED CWSP ALLOCATED FRINGES SUPPLIES & SERVICES TRAVEL	27,440 264,545 40,000 4,100 91,317 31,850 17,000 476,252
		-	

Account	Department	Account Title	Amount
10-6430-5130 10-6430-6000	MEDIA RELATIONS	STUDENT LABOR SUPPLIES & SERVICES	1,100 8,566
			9,666
10-6439-5015 10-6439-5020 10-6439-5130 10-6439-5900 10-6439-6000 10-6439-6180	COMMUNICATIONS (WEB)	CLASSIFIED SALARIES ADMINISTRATIVE SALARIES STUDENT LABOR ALLOCATED FRINGES SUPPLIES & SERVICES TRAVEL	28,000 69,020 5,620 29,449 3,037 791
			135,917
10-6440-5015 10-6440-5020 10-6440-5030 10-6440-5900 10-6440-6000 10-6440-6180	COMMUNICATIONS CENTER	CLASSIFIED SALARIES ADMINISTRATIVE SALARIES EXTRA HELP SALARIES ALLOCATED FRINGES SUPPLIES & SERVICES TRAVEL	60,020 221,475 1,000 85,511 1,350 591
			369,947
10-6442-5030 10-6442-5130 10-6442-5900 10-6442-6000	COPY CENTER	EXTRA HELP SALARIES STUDENT LABOR ALLOCATED FRINGES SUPPLIES & SERVICES	10,000 13,390 672 55,875
			79,937
10-6443-6000	COPY CENTER-COST ALLOCATION	SUPPLIES & SERVICES	(300,000)
10-6444-6000	UNIVERSITY STORE	SUPPLIES & SERVICES	6,412
10-6445-5130 10-6445-6000 10-6445-6180	PHOTO/VIDEO	STUDENT LABOR SUPPLIES & SERVICES TRAVEL	2,210 1,558 200
			3,968
10-6446-5130 10-6446-6000	SATELLITE COPIERS	STUDENT LABOR SUPPLIES & SERVICES	1,760 28,800
			30,560
10-6450-5030 10-6450-5900 10-6450-6000 10-6450-8300	COMMENCEMENT	EXTRA HELP SALARIES ALLOCATED FRINGES SUPPLIES & SERVICES INTERFUND TRANSFERS	500 34 70,000 5,000
			75,534
	STITUTIONAL SUPPORT		2 802 780

TOTAL FOR INSTITUTIONAL SUPPORT

2,892,780

Account	Department	Account Title	Amount
10-7100-5015 10-7100-5020 10-7100-5030 10-7100-5130 10-7100-5900 10-7100-6000 10-7100-6180	PLANT ADMINISTRATION	CLASSIFIED SALARIES ADMINISTRATIVE SALARIES EXTRA HELP SALARIES STUDENT LABOR ALLOCATED FRINGES SUPPLIES & SERVICES TRAVEL	114,060 269,938 17,800 11,230 117,754 14,550 618
			545,950
10-7102-6000	ALLOCATED TO ATHLETICS	SUPPLIES & SERVICES	(147,500)
10-7105-6000 10-7105-6460	PROPERTY INSURANCE AND TAXES	SUPPLIES & SERVICES INSURANCE	6,600 231,600
			238,200
10-7106-6460	ALLOCATED INSURANCE	INSURANCE	(125,209)
10-7110-6060	ENERGY MANAGEMENT	MNTCE/SERVICE CONTRACTS	235,000
10-7200-5015 10-7200-5030 10-7200-5900 10-7200-6000	BUILDING MAINT.	CLASSIFIED SALARIES EXTRA HELP SALARIES ALLOCATED FRINGES SUPPLIES & SERVICES	44,909 45,000 16,656 134,116
			240,681
10-7201-6060	BLDG MNTCE-SERVICE CONTRACTS	MNTCE/SERVICE CONTRACTS	177,895
10-7202-6000 10-7202-6008 10-7202-6452 10-7202-6453 10-7202-6456 10-7202-8200	BUILDING MAINT-PRESIDENT/EVENT	SUPPLIES & SERVICES BLDG/GROUNDS EXPENSES GAS WATER CABLE M & O TRANSFER	1,000 1,000 980 2,120 1,380 10,573 17,053
10-7205-7000	CAP IMPROVE/RESERVES	EQUIPMENT PURCHASES	425,011
10-7205-8200	CAP INIFROVE/RESERVES	M & O TRANSFER	82,945
			507,956
10-7210-5015 10-7210-5130 10-7210-5900 10-7210-6000	CARPENTRY SHOP	CLASSIFIED SALARIES STUDENT LABOR ALLOCATED FRINGES SUPPLIES & SERVICES	111,327 4,540 33,792 29,566 179,225

Account	Department	Account Title	Amount
10-7215-5015 10-7215-5130 10-7215-5900 10-7215-6000	ELECTRICAL SHOP	CLASSIFIED SALARIES STUDENT LABOR ALLOCATED FRINGES SUPPLIES & SERVICES	69,436 3,450 21,076 39,955
			133,917
10-7220-5015 10-7220-5020 10-7220-5130 10-7220-5900 10-7220-6000 10-7220-6060	HVAC SHOP	CLASSIFIED SALARIES ADMINISTRATIVE SALARIES STUDENT LABOR ALLOCATED FRINGES SUPPLIES & SERVICES MNTCE/SERVICE CONTRACTS	25,395 60,000 2,750 25,921 111,734 160,000
			385,800
10-7225-5015 10-7225-5130 10-7225-5900 10-7225-6000	PAINT SHOP	CLASSIFIED SALARIES STUDENT LABOR ALLOCATED FRINGES SUPPLIES & SERVICES	29,251 6,150 8,879 14,853 59,133
10-7230-5015 10-7230-5130 10-7230-5900 10-7230-6000	PLUMBING SHOP	CLASSIFIED SALARIES STUDENT LABOR ALLOCATED FRINGES SUPPLIES & SERVICES	63,210 2,370 19,187 22,410
			107,177
10-7300-5015 10-7300-5030 10-7300-5130 10-7300-5900 10-7300-6000 10-7300-6060	CUSTODIAL	CLASSIFIED SALARIES EXTRA HELP SALARIES STUDENT LABOR ALLOCATED FRINGES SUPPLIES & SERVICES MNTCE/SERVICE CONTRACTS	53,513 3,427 6,500 16,474 18,269 1,613,441
			1,711,624
10-7400-6000 10-7400-6451 10-7400-6452 10-7400-6453 10-7400-6454 10-7400-6455	UTILITIES	SUPPLIES & SERVICES ELECTRIC GAS WATER SOLID WASTE WASTEWATER	22,500 1,366,562 462,164 214,500 61,800 230,000
			2,357,526
10-7402-6450	ALLOCATED UTILITIES	ALLOCATED UTILITIES	(949,561)

Account	Department	Account Title	Amount
10-7500-5015 10-7500-5030 10-7500-5130 10-7500-5900	GROUNDS MAINT.	CLASSIFIED SALARIES EXTRA HELP SALARIES STUDENT LABOR ALLOCATED FRINGES	183,869 2,670 16,490 55,991
10-7500-6000 10-7500-6005		SUPPLIES & SERVICES OTHER SUPPLIES	19,594 6,200
			284,814
10-7501-5130	LITTER CONTROL	STUDENT LABOR	4,810
10-7503-6000	PEST CONTROL	SUPPLIES & SERVICES	21,000
10-7504-6000	LANDSCAPING	SUPPLIES & SERVICES	6,000
10-7505-6000	SAFETY/SPECIAL PROJECTS	SUPPLIES & SERVICES	88,942
10-7505-6611 10-7505-6621		PRINCIPAL ON LEASE INTEREST ON LEASE	71,377 1,536
			161,855
TOTAL FOR M	AINTENANCE & OPERATION		6,153,346
10-8000-6800	ACADEMIC SCHOLARSHIP	SCHOLARSHIPS & WAIVERS	7,261,633
10-8100-6800 10-8102-6800	MUSIC SCHOLARSHIPS BAND SCHOLARSHIPS	SCHOLARSHIPS & WAIVERS SCHOLARSHIPS & WAIVERS	114,100 529,000
10-8110-6800	THEATRE SCHOLARSHIPS	SCHOLARSHIPS & WAIVERS	55,000
10-8120-6800	ART SCHOLARSHIPS	SCHOLARSHIPS & WAIVERS	7,500
10-8130-6800	AGRICULTURE SCHOLARSHIPS	SCHOLARSHIPS & WAIVERS	95,000
10-8200-6800	OVER 60 WAIVERS LA PARISH WAIVER	SCHOLARSHIPS & WAIVERS	120,880
10-8209-6800 10-8210-6800	OUT-OF-STATE WAIVERS	SCHOLARSHIPS & WAIVERS SCHOLARSHIPS & WAIVERS	767,720 1,567,610
10-8211-6800	ARKANSAS TAX WAIVERS	SCHOLARSHIPS & WAIVERS	7,114
10-8212-6800	MILITARY WAIVERS	SCHOLARSHIPS & WAIVERS	15,000
10-8213-6800	FACULTY/STAFF WELLNESS WAIVER	SCHOLARSHIPS & WAIVERS	35,000
10-8215-6800	CONCURRENT WAIVER	SCHOLARSHIPS & WAIVERS	654,020
10-8218-6800	BOWIE COUNTY WAIVER	SCHOLARSHIPS & WAIVERS	905,660
10-8220-6800		SCHOLARSHIPS & WAIVERS	10,725
10-8300-6800 10-8320-6800	STUDENT LEADERSHIP SCHOLARSHIP COMMUNITY COLLEGE SCHOLARSHIP	SCHOLARSHIPS & WAIVERS SCHOLARSHIPS & WAIVERS	122,700 409,000
10-8321-6800	TRANSFER SCHOLARSHIPS	SCHOLARSHIPS & WAIVERS	180,000
10-8330-6800	NON-TRADITIONAL SCHOLARSHIPS	SCHOLARSHIPS & WAIVERS	80,000
10-8335-6800	DEPARTMENTAL SCHOLARSHIPS	SCHOLARSHIPS & WAIVERS	105,000
10-8345-6800	RECRUITMENT/RETENTION SCHOL	SCHOLARSHIPS & WAIVERS	140,000
TOTAL FOR SO	CHOLARSHIPS & WAIVERS		13,182,662
10-9911-6610	REVOLVING LOAN FUND #01	PRINCIPAL	53,919
10-9912-6610	REVOLVING LOAN FUND #2	PRINCIPAL	59,668

Account	Department	Account Title	Amount
10-9914-6610 10-9914-6620 10-9914-6630	2013 BOND ISSUE (SERIES B)	PRINCIPAL INTEREST PAYING AGENT FEE	20,000 25,808 613
			46,421
10-9915-6620 10-9915-6630	2015 BOND ISSUE	INTEREST PAYING AGENT FEE	159,435 2,765
			162,200
10-9917-6610 10-9917-6620 10-9917-6630	2016B BOND ISSUE	PRINCIPAL INTEREST PAYING AGENT FEE	230,000 193,474 2,567
			426,041
10-9919-6610 10-9919-6620 10-9919-6630	2018A BOND ISSUE	PRINCIPAL INTEREST PAYING AGENT FEE	250,000 646,494 4,508
			901,002
10-9920-6620 10-9920-6630	2019A BOND ISSUE	INTEREST PAYING AGENT FEE	184,100 2,500
			186,600
10-9995-6004	DEBT SERVICE	ACCOUNTING/PROF FEES	35,000
TOTAL FOR DE	EBT SERVICE		1,870,851
TOTAL FOR CL	JRRENT E & G		\$ 52,199,913
20-1010-5015 20-1010-5020 20-1010-5025 20-1010-5130 20-1010-5900 20-1010-6000 20-1010-6180 20-1010-6460 20-1010-8300	ATHLETIC ADMINISTRATION	CLASSIFIED SALARIES ADMINISTRATIVE SALARIES GRADUATE ASSISTANTS STUDENT LABOR ALLOCATED FRINGES SUPPLIES & SERVICES TRAVEL INSURANCE INTERFUND TRANSFERS	\$ 30,499 248,784 122,560 76,908 84,773 8,215 6,000 50,000 (1,391,407)
20-1011-5020 20-1011-5900 20-1011-6000 20-1011-6180	SPORTS INFORMATION	ADMINISTRATIVE SALARIES ALLOCATED FRINGES SUPPLIES & SERVICES TRAVEL	(763,668) 72,000 21,855 4,000 3,000 100,855

Account	Department	Account Title	Amount
20-1012-5020	FOOTBALL	ADMINISTRATIVE SALARIES	170,926
20-1012-5900		ALLOCATED FRINGES	51,882
20-1012-6000		SUPPLIES & SERVICES	58,325
20-1012-6014		OFFICIALS	8,640
20-1012-6180		TRAVEL	55,000
20-1012-6800		SCHOLARSHIPS & WAIVERS	519,992
			864,765
20-1013-5020	MEN'S BASKETBALL	ADMINISTRATIVE SALARIES	54,607
20-1013-5130		STUDENT LABOR	4,810
20-1013-5900		ALLOCATED FRINGES	16,575
20-1013-6000		SUPPLIES & SERVICES	8,350
20-1013-6014		OFFICIALS	9,340
20-1013-6180		TRAVEL	37,500
20-1013-6800		SCHOLARSHIPS & WAIVERS	165,000
			296,182
20-1014-5020	BASEBALL	ADMINISTRATIVE SALARIES	76,630
20-1014-5900	BROEBREE	ALLOCATED FRINGES	23,260
20-1014-6000		SUPPLIES & SERVICES	22,125
20-1014-6014		OFFICIALS	10,300
20-1014-6180		TRAVEL	45,000
20-1014-6800		SCHOLARSHIPS & WAIVERS	128,000
			305,315
20-1016-5020	WOMEN'S BASKETBALL	ADMINISTRATIVE SALARIES	53,000
20-1016-5900		ALLOCATED FRINGES	16,087
20-1016-6000		SUPPLIES & SERVICES	8,350
20-1016-6014		OFFICIALS	10,660
20-1016-6180		TRAVEL	37,500
20-1016-6800		SCHOLARSHIPS & WAIVERS	165,000
			290,597
20-1017-5020	VOLLEYBALL	ADMINISTRATIVE SALARIES	25,000
20-1017-5900		ALLOCATED FRINGES	7,588
20-1017-6000		SUPPLIES & SERVICES	9,325
20-1017-6014		OFFICIALS	6,350
20-1017-6180		TRAVEL	17,000
20-1017-6800		SCHOLARSHIPS & WAIVERS	110,000
			175,263
20-1018-5020	MEN'S TENNIS	ADMINISTRATIVE SALARIES	27,000
20-1018-5900		ALLOCATED FRINGES	8,196
20-1018-6000		SUPPLIES & SERVICES	7,500
20-1018-6180		TRAVEL	12,000
20-1018-6800		SCHOLARSHIPS & WAIVERS	50,000
			104,696

Account	Department	Account Title	Amount
20-1019-5020 20-1019-5900 20-1019-6000 20-1019-6180 20-1019-6800	MEN'S GOLF	ADMINISTRATIVE SALARIES ALLOCATED FRINGES SUPPLIES & SERVICES TRAVEL SCHOLARSHIPS & WAIVERS	11,993 3,640 5,900 17,600 40,000
20-1020-5020 20-1020-5900 20-1020-6000 20-1020-6180	ATHLETIC TRAINER	ADMINISTRATIVE SALARIES ALLOCATED FRINGES SUPPLIES & SERVICES TRAVEL	79,133 38,752 11,763 12,000 5,000 67,515
20-1021-6000	ATHLETIC TRAINER-MEDICAL	SUPPLIES & SERVICES	12,000
20-1022-5020 20-1022-5900 20-1022-6000 20-1022-6180 20-1022-6460 20-1022-6800	RODEO	ADMINISTRATIVE SALARIES ALLOCATED FRINGES SUPPLIES & SERVICES TRAVEL INSURANCE SCHOLARSHIPS & WAIVERS	33,088 10,043 12,125 52,750 1,000 90,000
20-1023-5020 20-1023-5900 20-1023-6000 20-1023-6180 20-1023-6800	MEN'S CROSS COUNTRY/TRACK	ADMINISTRATIVE SALARIES ALLOCATED FRINGES SUPPLIES & SERVICES TRAVEL SCHOLARSHIPS & WAIVERS	199,006 36,669 11,130 14,225 22,500 95,000 179,524
20-1025-6000	CONCESSIONS	SUPPLIES & SERVICES	25,000
20-1027-5020 20-1027-5900 20-1027-6000 20-1027-6014 20-1027-6180 20-1027-6800	SOFTBALL	ADMINISTRATIVE SALARIES ALLOCATED FRINGES SUPPLIES & SERVICES OFFICIALS TRAVEL SCHOLARSHIPS & WAIVERS	79,348 24,085 18,725 4,720 44,750 138,000 309,628
20-1029-5020 20-1029-5900 20-1029-6000 20-1029-6180 20-1029-6800	WOMEN'S CROSS COUNTRY/TRACK	ADMINISTRATIVE SALARIES ALLOCATED FRINGES SUPPLIES & SERVICES TRAVEL SCHOLARSHIPS & WAIVERS	66,669 20,237 18,725 28,500 111,000 245,131

Account	Department	Account Title	Amount
20-1032-5020 20-1032-5900 20-1032-6000 20-1032-6180	WOMEN'S GOLF	ADMINISTRATIVE SALARIES ALLOCATED FRINGES SUPPLIES & SERVICES TRAVEL	11,993 3,640 6,200 17,600
20-1032-6800		SCHOLARSHIPS & WAIVERS	<u>42,000</u> 81,433
20-1034-6180	POST SEASON PLAY	TRAVEL	25,000
20-1035-5020 20-1035-5900 20-1035-6000 20-1035-6180 20-1035-6800	WOMEN'S TENNIS	ADMINISTRATIVE SALARIES ALLOCATED FRINGES SUPPLIES & SERVICES TRAVEL SCHOLARSHIPS & WAIVERS	27,000 8,196 7,500 12,000 65,000 119,696
20-1036-5020 20-1036-5900 20-1036-6000 20-1036-6014 20-1036-6180	JV SOFTBALL	ADMINISTRATIVE SALARIES ALLOCATED FRINGES SUPPLIES & SERVICES OFFICIALS TRAVEL	31,000 9,410 2,250 2,500 2,500 47,660
20-1050-6000	ATHLETIC ALLOCATION	SUPPLIES & SERVICES	147,500
TOTAL FOR IN	TERCOLLEGIATE ATHLETICS		2,912,231
20-2000-5015 20-2000-5020 20-2000-5030 20-2000-5130 20-2000-5900 20-2000-6000 20-2000-6005 20-2000-6015 20-2000-6180 20-2000-6800 20-2000-7000	STUDENT HOUSING	CLASSIFIED SALARIES ADMINISTRATIVE SALARIES GRADUATE ASSISTANTS EXTRA HELP SALARIES STUDENT LABOR ALLOCATED FRINGES SUPPLIES & SERVICES OTHER SUPPLIES CONTRIBUTION TRAVEL SCHOLARSHIPS & WAIVERS EQUIPMENT PURCHASES	28,481 311,384 30,830 77,000 13,890 108,337 9,842 125,000 75,000 2,376 475,000 200,000 1,457,140
20-2001-6000 20-2001-6451 20-2001-6453 20-2001-6456 20-2001-6900 20-2001-8200	UNIVERSITY COURT	SUPPLIES & SERVICES ELECTRIC WATER CABLE UTIL & INS ALLOCATION M & O TRANSFER	4,365 24,218 7,200 8,650 35,368 17,340 97,141

Account	Department	Account Title	Amount
20-2002-5130 20-2002-6000 20-2002-6451 20-2002-6453 20-2002-6456 20-2002-8200	MULERIDER POINTE APARTMENTS	STUDENT LABOR SUPPLIES & SERVICES ELECTRIC WATER CABLE M & O TRANSFER	3,260 1,000 26,400 5,500 11,700 26,955
20-2009-5130 20-2009-6000 20-2009-6900 20-2009-8200	UNIVERSITY HALL	STUDENT LABOR SUPPLIES & SERVICES UTIL & INS ALLOCATION M & O TRANSFER	74,815 17,975 9,000 32,232 43,750
20-2010-5130 20-2010-6000 20-2010-6900	HONORS HALL-NORTH	STUDENT LABOR SUPPLIES & SERVICES UTIL & INS ALLOCATION	102,957 17,975 1,610 74,051
20-2011-5130 20-2011-6000 20-2011-6900	GREENE HALL	STUDENT LABOR SUPPLIES & SERVICES UTIL & INS ALLOCATION	93,636 17,975 2,144 95,174
20-2012-5130 20-2012-6000 20-2012-6900	TALBOT HALL	STUDENT LABOR SUPPLIES & SERVICES UTIL & INS ALLOCATION	115,293 17,975 2,144 95,174
20-2013-5130 20-2013-6000 20-2013-6900	TALLEY HALL	STUDENT LABOR SUPPLIES & SERVICES UTIL & INS ALLOCATION	115,293 17,975 2,144 95,174
20-2014-5130 20-2014-6000 20-2014-6900	HONORS HALL-SOUTH	STUDENT LABOR SUPPLIES & SERVICES UTIL & INS ALLOCATION	115,293 17,975 1,730 42,433
20-2015-5130 20-2015-6000 20-2015-6900	BUSSEY HALL	STUDENT LABOR SUPPLIES & SERVICES UTIL & INS ALLOCATION	62,138 17,975 2,144 111,081 131,200

Account	Department	Account Title	Amount
20-2016-5130 20-2016-6000 20-2016-6900	HARROD HALL	STUDENT LABOR SUPPLIES & SERVICES UTIL & INS ALLOCATION	17,975 2,144 84,803
20-20-10-0000			104,922
20-2018-6000	RESIDENCE HALL-D. ALLEN	SUPPLIES & SERVICES	160,270
20-2019-5130	FINCHER HALL	STUDENT LABOR	17,975
20-2019-6000		SUPPLIES & SERVICES	2,144
20-2019-6900		UTIL & INS ALLOCATION	71,715
			91,834
20-2027-5130	EICHENBERGER HALL	STUDENT LABOR	17,975
20-2027-6000		SUPPLIES & SERVICES	2,250
20-2027-6900		UTIL & INS ALLOCATION	44,180
			64,405
20-2028-5130	BURNS HARSH HALL	STUDENT LABOR	17,975
20-2028-6000	DURINO HAROH HALL	SUPPLIES & SERVICES	2,250
20-2028-6900		UTIL & INS ALLOCATION	54,980
20-2028-8200		M & O TRANSFER	30,470
			105,675
20-2030-5130	UNIVERSITY VILLAGE	STUDENT LABOR	11 250
20-2030-5130	UNIVERSITY VILLAGE	SUPPLIES & SERVICES	11,250 18,000
20-2030-6008		BLDG/GROUNDS EXPENSES	44,550
20-2030-6800		SCHOLARSHIPS & WAIVERS	36,300
20-2030-8200		M & O TRANSFER	97,375
			207,475
20-2034-6000	RH CABLE TV	SUPPLIES & SERVICES	163,000
TOTAL FOR ST	UDENT HOUSING		3,262,487
TOTALTOROT			0,202,401
20-3011-6000	FACULTY HOUSING	SUPPLIES & SERVICES	2,612
20-3011-6900		UTIL & INS ALLOCATION	3,673
TOTAL FOR FA	CULTY HOUSING		6,285
20-4011-6900	CAFETERIA	UTIL & INS ALLOCATION	32,709

Account	Department	Account Title	Amount
20-4012-6000	FOOD SERVICE-CONTRACT	SUPPLIES & SERVICES	3,757,131
20-4016-8300	VENDING-COKE/PEPSI	INTERFUND TRANSFERS	15,600
20-4310-8200	RODEO ARENA	M & O TRANSFER	8,000
TOTAL FOR FO	DOD SERVICE		3,813,440
20-5021-5020 20-5021-5030 20-5021-5130 20-5021-5900 20-5021-6000 20-5021-6180 20-5021-6900 20-5021-8300	REYNOLDS CENTER	ADMINISTRATIVE SALARIES EXTRA HELP SALARIES STUDENT LABOR ALLOCATED FRINGES SUPPLIES & SERVICES TRAVEL UTIL & INS ALLOCATION INTERFUND TRANSFERS	49,429 1,000 47,870 15,071 6,220 466 4,467 (33,400)
20-5030-5020 20-5030-5030 20-5030-5130 20-5030-5900 20-5030-6000 20-5030-6005	STORY ARENA	ADMINISTRATIVE SALARIES EXTRA HELP SALARIES FED CWSP ALLOCATED FRINGES SUPPLIES & SERVICES OTHER SUPPLIES	91,123 33,088 2,500 7,170 10,211 6,750 8,100
20-5114-5130 20-5114-6000 20-5114-6451 20-5114-6452 20-5114-6453	INTERNATIONAL STUDENTS CENTER	STUDENT LABOR SUPPLIES & SERVICES ELECTRIC GAS WATER	67,819 6,470 6,724 3,700 2,100 1,500
20-5115-5025 20-5115-5130 20-5115-6000	BRUCE CENTER ACTIVITY CENTER	GRADUATE ASSISTANTS STUDENT LABOR SUPPLIES & SERVICES	20,494 6,720 17,590 3,178 27,488
20-5116-6000	MULERIDER SPORTS CLUB	SUPPLIES & SERVICES	1,555
TOTAL FOR ST	UDENT ACTIVITIES		208,479
20-6011-6900	BOOKSTORE	UTIL & INS ALLOCATION	11,836
TOTAL FOR BO	DOKSTORE		11,836

Account	Department	Account Title	Amount
20-7011-5015 20-7011-5130 20-7011-5900 20-7011-6000 20-7011-6180 20-7011-6900	POST OFFICE	CLASSIFIED SALARIES STUDENT LABOR ALLOCATED FRINGES SUPPLIES & SERVICES TRAVEL UTIL & INS ALLOCATION	68,880 8,500 20,908 91,666 500 3,422
TOTAL FOR PO	DST OFFICE		193,876
20-8011-5015 20-8011-5020 20-8011-5030 20-8011-5130 20-8011-5900 20-8011-6000 20-8011-6180 20-8011-6900 20-8011-7000	HEALTH SERVICES	CLASSIFIED SALARIES ADMINISTRATIVE SALARIES EXTRA HELP SALARIES STUDENT LABOR ALLOCATED FRINGES SUPPLIES & SERVICES TRAVEL UTIL & INS ALLOCATION EQUIPMENT PURCHASES	23,412 169,475 12,000 5,480 59,355 13,125 466 5,314 99,540
TOTAL FOR HE	EALTH SERVICES		388,167
20-9011-5015 20-9011-5130 20-9011-5900 20-9011-6000 20-9011-6800	BRAY	CLASSIFIED SALARIES STUDENT LABOR ALLOCATED FRINGES SUPPLIES & SERVICES SCHOLARSHIPS & WAIVERS	2,000 10,000 607 4,000 2,500 19,107
20-9012-5130 20-9012-6000	MULERIDER	STUDENT LABOR SUPPLIES & SERVICES	2,210 15,386
20-9013-5025 20-9013-6000 20-9013-6001	STUDENT ACTIVITIES	GRADUATE ASSISTANTS SUPPLIES & SERVICES TRANSFERS TO AGENCIES	17,596 25,450 50,000 237,500 312,950
20-9014-6001	ACTIVITY ENRICHMENT FEE	TRANSFERS TO AGENCIES	8,750
20-9082-5020 20-9082-5900	BAND CAMP	ADMINISTRATIVE SALARIES ALLOCATED FRINGES	7,221 2,192 9,413
			5,5

Account	Department	Account Title	Amount
20-9405-5020 20-9405-5130 20-9405-5900 20-9405-6000 20-9405-6180	TRAP SHOOTING	ADMINISTRATIVE SALARIES STUDENT LABOR ALLOCATED FRINGES SUPPLIES & SERVICES TRAVEL	25,000 3,570 7,588 5,000 4,000
			45,158
20-9908-6610 20-9908-6620	2016 BOND ISSUE	PRINCIPAL INTEREST	310,000 257,698
20-9908-6630		PAYING AGENT FEE	3,174
			570,872
20-9915-6610	2017 BOND ISSUE	PRINCIPAL	170,000
20-9915-6620 20-9915-6630		INTEREST PAYING AGENT FEE	290,532 2,995
			463,527
20-9916-6620	2018B BOND ISSUE	INTEREST	304,288
20-9916-6630		PAYING AGENT FEE	2,869
			307,157
20-9917-6610 20-9917-6620	UNIVERSITY COURT LOAN	PRINCIPAL INTEREST	56,395 13,969
20-0011-0020			70,364
20-9918-6610	MULERIDER POINTE APT LOAN	PRINCIPAL	190,158
20-9918-6620	MULERIDER FOINTE AFT LOAN	INTEREST	41,921
			232,079
20-9919-6620	2019B BOND ISSUE	INTEREST	248,550
20-9919-6630		PAYING AGENT FEE	2,500
			251,050
TOTAL FOR OT	THER		2,308,023
TOTAL FOR AL	JXILIARY ENTERPRISES		\$ 13,104,824
58-2023-5020	COLUMBIA RESIDENCE HALL	ADMINISTRATIVE SALARIES	\$ 6,000
58-2023-5130 58-2023-5900		STUDENT LABOR ALLOCATED FRINGES	17,975 1,821
58-2023-6000		SUPPLIES & SERVICES	2,250
58-2023-6900 58-2023-8300		UTIL & INS ALLOCATION INTERFUND TRANSFERS	88,492 468,085
			584,623

Account	Department	Account Title		Amount
58-2025-5020 58-2025-5130 58-2025-5900 58-2025-6000 58-2025-6900 58-2025-8300	MAGNOLIA RESIDENCE HALL	ADMINISTRATIVE SALARIES STUDENT LABOR ALLOCATED FRINGES SUPPLIES & SERVICES UTIL & INS ALLOCATION INTERFUND TRANSFERS		6,000 17,975 1,821 2,250 88,492 468,085
				584,623
58-2027-5020 58-2027-5130 58-2027-5900 58-2027-6000 58-2027-8300	ARKANSAS HALL	ADMINISTRATIVE SALARIES STUDENT LABOR ALLOCATED FRINGES SUPPLIES & SERVICES INTERFUND TRANSFERS		6,000 17,975 1,821 2,250 316,225
				344,271
TOTAL FOR PF	RIVATIZED HOUSING		\$	1,513,517
TOTAL EXPEN	TOTAL EXPENDITURES			66,818,254

	<u>Name</u>	Account # / Position	<u>%</u>	<u>Tenure</u>	<u>Salary</u>
Rankin Colle	ege of Business				
	inance/Economics	10-1113-5010			
5	Logan, Brian	Assistant Professor		NTT	\$ 56,233
	Logan, Jennifer	Professor/Puterbaugh Prof.	75	Т	68,742
	Nations, Jody	Instructor		NTT	58,033
	Ortiz, Dennis	Assistant Professor		TT	121,000
	Warrick, Shane	Associate Professor/Freeman Prof.		T	105,168
	Whitehead, Megan	Instructor		NTT	56,100
	Zhao, Xiaofeng	Associate Professor/Chair/Rankin Prof.		Т	98,625
	Unfilled	Assistant Professor			105,552
					669,453
Management	/Marketing/MIS	10-1114-5010			
	Almotairi, Majed	Assistant Professor		TT	85,000
	Clark, James	Associate Professor		Т	86,155
	Givens, Lindsay	Instructor		NTT	57,222
	Green, Kenneth	Professor/LeMay Professorship		Т	105,065
	Hough, Christie	Associate Professor/Phillips Dir of MBA		Т	87,154
	Pearson, Sheila	Associate Professor		Т	69,745
	Plumlee, Gerald	Associate Professor		Т	72,481
	Sronce, Robin	Professor/Dean	25	Т	39,525
	Trout, James	Instructor		NTT	50,005
	Watson, Ronald K	Assistant Professor		NTT	78,097
	Wise, Timothy	Professor/Chair/Turner Professorship		Т	93,034
	Wright, Alan	Professor		Т	87,295
					910,778
Total Rankir	n College of Business				1,580,231
College of E	ducation				
College of E		10,1211,5010			
College of E Teacher Edu	cation	10-1211-5010	42	NTT	14 641
	cation Anderson, Adam	Instructor/Baseball	43	NTT	
	cation Anderson, Adam Louden, Jennifer	Instructor/Baseball Associate Professor	43	Т	53,366
	cation Anderson, Adam Louden, Jennifer Moseley, Denise	Instructor/Baseball Associate Professor Assistant Professor	43	T T	53,366 67,628
	cation Anderson, Adam Louden, Jennifer Moseley, Denise Oden, Lisa	Instructor/Baseball Associate Professor Assistant Professor Assistant Professor	43	T T TT	53,366 67,628 48,960
	cation Anderson, Adam Louden, Jennifer Moseley, Denise Oden, Lisa Petty, Clinton	Instructor/Baseball Associate Professor Assistant Professor Assistant Professor Assistant Professor	43	T T TT TT	53,366 67,628 48,960 55,000
	cation Anderson, Adam Louden, Jennifer Moseley, Denise Oden, Lisa Petty, Clinton Samples, Jessica	Instructor/Baseball Associate Professor Assistant Professor Assistant Professor Assistant Professor Assistant Professor	43	Т Т ПТ ПТ ПТ	53,366 67,628 48,960 55,000 53,000
	cation Anderson, Adam Louden, Jennifer Moseley, Denise Oden, Lisa Petty, Clinton	Instructor/Baseball Associate Professor Assistant Professor Assistant Professor Assistant Professor	43	T T TT TT	14,641 53,366 67,628 48,960 55,000 53,000 62,424 355,019
Teacher Edu	cation Anderson, Adam Louden, Jennifer Moseley, Denise Oden, Lisa Petty, Clinton Samples, Jessica Wilson, Connie	Instructor/Baseball Associate Professor Assistant Professor Assistant Professor Assistant Professor Assistant Professor Assistant Professor	43	Т Т ПТ ПТ ПТ	53,366 67,628 48,960 55,000 53,000 62,424
Teacher Edu	cation Anderson, Adam Louden, Jennifer Moseley, Denise Oden, Lisa Petty, Clinton Samples, Jessica Wilson, Connie nd Prof Studies	Instructor/Baseball Associate Professor Assistant Professor Assistant Professor Assistant Professor Assistant Professor Assistant Professor In-1214-5010		T TT TT TT TT TT	53,366 67,628 48,960 55,000 53,000 62,424 355,019
Teacher Edu	cation Anderson, Adam Louden, Jennifer Moseley, Denise Oden, Lisa Petty, Clinton Samples, Jessica Wilson, Connie Ind Prof Studies Bloss, Kim	Instructor/Baseball Associate Professor Assistant Professor Assistant Professor Assistant Professor Assistant Professor Assistant Professor I0-1214-5010 Professor/Dean	43	T TT TT TT TT TT TT	53,366 67,628 48,960 55,000 53,000 62,424 355,019 37,500
Teacher Edu	cation Anderson, Adam Louden, Jennifer Moseley, Denise Oden, Lisa Petty, Clinton Samples, Jessica Wilson, Connie Ind Prof Studies Bloss, Kim Boyd, Jamie	Instructor/Baseball Associate Professor Assistant Professor Assistant Professor Assistant Professor Assistant Professor Assistant Professor 10-1214-5010 Professor/Dean Assistant Professor/Dir AFEL		T TT TT TT TT TT TT TT	53,366 67,628 48,960 55,000 53,000 62,424 355,019 37,500 61,162
Teacher Edu	cation Anderson, Adam Louden, Jennifer Moseley, Denise Oden, Lisa Petty, Clinton Samples, Jessica Wilson, Connie I I I I I I I I I I I I I I I I I I I	Instructor/Baseball Associate Professor Assistant Professor Assistant Professor Assistant Professor Assistant Professor Assistant Professor 10-1214-5010 Professor/Dean Assistant Professor/Dir AFEL Associate Professor/Chair (TE)		T TT TT TT TT TT TT TT T T	53,366 67,628 48,960 55,000 53,000 62,424 355,019 37,500 61,162 57,779
Teacher Edu	cation Anderson, Adam Louden, Jennifer Moseley, Denise Oden, Lisa Petty, Clinton Samples, Jessica Wilson, Connie I I I I I I I I I I I I I I I I I I I	Instructor/Baseball Associate Professor Assistant Professor Assistant Professor Assistant Professor Assistant Professor Assistant Professor 10-1214-5010 Professor/Dean Assistant Professor/Dir AFEL Associate Professor/Chair (TE) Assistant Professor/Dir ERZ		T TT TT TT TT TT T NTT T NTT	53,366 67,628 48,960 55,000 53,000 62,424 355,019 37,500 61,162 57,779 13,230
Teacher Edu	cation Anderson, Adam Louden, Jennifer Moseley, Denise Oden, Lisa Petty, Clinton Samples, Jessica Wilson, Connie I I I I I I I I I I I I I I I I I I I	Instructor/Baseball Associate Professor Assistant Professor Assistant Professor Assistant Professor Assistant Professor Assistant Professor 10-1214-5010 Professor/Dean Assistant Professor/Dir AFEL Associate Professor/Chair (TE) Assistant Professor/Dir ERZ Associate Professor		T TT TT TT TT TT T NTT T NTT T NTT T	53,366 67,628 48,960 55,000 53,000 62,424 355,019 37,500 61,162 57,779 13,230 53,424
Teacher Edu	cation Anderson, Adam Louden, Jennifer Moseley, Denise Oden, Lisa Petty, Clinton Samples, Jessica Wilson, Connie I I I I I I I I I I I I I I I I I I I	Instructor/Baseball Associate Professor Assistant Professor Assistant Professor Assistant Professor Assistant Professor Assistant Professor 10-1214-5010 Professor/Dean Assistant Professor/Dir AFEL Associate Professor/Chair (TE) Assistant Professor/Dir ERZ Associate Professor Assistant Professor		T TT TT TT TT TT T NTT T NTT T TT	53,366 67,628 48,960 55,000 53,000 62,424 355,019 37,500 61,162 57,779 13,230 53,424 56,796
Teacher Edu	cation Anderson, Adam Louden, Jennifer Moseley, Denise Oden, Lisa Petty, Clinton Samples, Jessica Wilson, Connie I I I I I I I I I I I I I I I I I I I	Instructor/Baseball Associate Professor Assistant Professor Assistant Professor Assistant Professor Assistant Professor Assistant Professor 10-1214-5010 Professor/Dean Assistant Professor/Dir AFEL Associate Professor/Chair (TE) Assistant Professor/Dir ERZ Associate Professor		T TT TT TT TT TT T NTT T NTT T TT	53,366 67,628 48,960 55,000 62,424 355,019 37,500 61,162 57,779 13,230 53,424 56,796 58,718
Teacher Edu	cation Anderson, Adam Louden, Jennifer Moseley, Denise Oden, Lisa Petty, Clinton Samples, Jessica Wilson, Connie I I I I I I I I I I I I I I I I I I I	Instructor/Baseball Associate Professor Assistant Professor Assistant Professor Assistant Professor Assistant Professor Assistant Professor 10-1214-5010 Professor/Dean Assistant Professor/Dir AFEL Associate Professor/Chair (TE) Assistant Professor/Dir ERZ Associate Professor Assistant Professor		T TT TT TT TT TT T NTT T NTT T TT	53,366 67,628 48,960 55,000 53,000 62,424 355,019 37,500 61,162

<u>Department</u>	<u>Name</u>	Account # / Position	<u>%</u>	<u>Tenure</u>	<u>Salary</u>
HKR		10-1221-5010			
	Adams, Chad	Instructor/Football	50	NTT	26,00
	Anderson, Jason	Instructor/Head Coach	49	NTT	37,39
	Cole, Kenneth D	Instructor/Head Athletic Trainer	48	NTT	35,75
	Collins, Adam	Instructor/Head Coach	50	NTT	35,50
	Dingman, Steven D	Instructor/Chair		NTT	53,797
	Gillespie, Rachel	Instructor/Assistant Athletic Trainer			40,00
	Huang, Jingyang	Assistant Professor		TT	51,424
	Keopple, Bill	Instructor/Head Coach	50	NTT	48,78
	Keopple, Landon	Instructor/Football	50	NTT	26,13
	Kiilsgaard, Jan Marie	Instructor/Director of Ath Training Ed Prog		NTT	53,348
	Maneval, Mark	Visiting Professor (One semester)		NTT	20,000
	Mata, Julie	Instructor	<u> </u>	NTT	45,000
	Parks, Lindsey	Instructor/Head Coach	50	NTT	25,000
	Pettigrew, Justin	Instructor/Head Coach	50	NTT	36,293
	Pittman, Rashad	Instructor/Football	50	NTT	17,500
	Sharpe, Andrew	Instructor/Head Coach	50	NTT	37,107
	White, George	Associate Professor		Т	57,668
	Unfilled	Assistant Professor			40,000
					686,703
	e of Education				1,426,946
Total College					
College of Li	beral & Performing Arts	10-1311-5010			
	beral & Performing Arts	10-1311-5010 Assistant Professor		тт	52 500
College of Li	beral & Performing Arts Coppersmith, Kurt	Assistant Professor		TT	52,500 48,000
College of Li	beral & Performing Arts Coppersmith, Kurt Lambert, Nathan	Assistant Professor Instructor		NTT	48,000
College of Li	beral & Performing Arts Coppersmith, Kurt Lambert, Nathan Lowther, Rhaelene	Assistant Professor Instructor Associate Professor		NTT T	48,000 61,617
College of Li	beral & Performing Arts Coppersmith, Kurt Lambert, Nathan Lowther, Rhaelene Ochs, Steven E	Assistant Professor Instructor Associate Professor Professor/Chair		NTT T T	48,000 61,617 69,463
College of Li	beral & Performing Arts Coppersmith, Kurt Lambert, Nathan Lowther, Rhaelene Ochs, Steven E Stout, R Scotland	Assistant Professor Instructor Associate Professor Professor/Chair Associate Professor		NTT T T T	48,000 61,617 69,463 59,678
College of Li	beral & Performing Arts Coppersmith, Kurt Lambert, Nathan Lowther, Rhaelene Ochs, Steven E	Assistant Professor Instructor Associate Professor Professor/Chair		NTT T T	48,000 61,617 69,463 59,678 50,490
College of Li	beral & Performing Arts Coppersmith, Kurt Lambert, Nathan Lowther, Rhaelene Ochs, Steven E Stout, R Scotland	Assistant Professor Instructor Associate Professor Professor/Chair Associate Professor		NTT T T T	48,000 61,617 69,463 59,678 50,490
College of Li Art	beral & Performing Arts Coppersmith, Kurt Lambert, Nathan Lowther, Rhaelene Ochs, Steven E Stout, R Scotland Zusman, Anna	Assistant Professor Instructor Associate Professor Professor/Chair Associate Professor		NTT T T T	52,500 48,000 61,617 69,463 59,678 50,490 341,748
College of Li Art	beral & Performing Arts Coppersmith, Kurt Lambert, Nathan Lowther, Rhaelene Ochs, Steven E Stout, R Scotland	Assistant Professor Instructor Associate Professor Professor/Chair Associate Professor Assistant Professor		NTT T T T	48,000 61,617 69,463 59,678 50,490 341,748
College of Li Art	beral & Performing Arts Coppersmith, Kurt Lambert, Nathan Lowther, Rhaelene Ochs, Steven E Stout, R Scotland Zusman, Anna rts & Mass Comm. Bara, Brittany	Assistant Professor Instructor Associate Professor Professor/Chair Associate Professor Assistant Professor 10-1314-5010 Assistant Professor/Director of Theatre		NTT T T TT TT TT	48,000 61,617 69,463 59,678 50,490 341,748 55,000
College of Li Art	beral & Performing Arts Coppersmith, Kurt Lambert, Nathan Lowther, Rhaelene Ochs, Steven E Stout, R Scotland Zusman, Anna rts & Mass Comm. Bara, Brittany Britt, Michael	Assistant Professor Instructor Associate Professor Professor/Chair Associate Professor Assistant Professor 10-1314-5010		NTT T T TT TT TT TT TT NTT	48,000 61,617 59,678 50,490 341,748 55,000 52,888
College of Li Art	beral & Performing Arts Coppersmith, Kurt Lambert, Nathan Lowther, Rhaelene Ochs, Steven E Stout, R Scotland Zusman, Anna d ts & Mass Comm. Bara, Brittany Britt, Michael Mickey, Sarah	Assistant Professor Instructor Associate Professor Professor/Chair Associate Professor Assistant Professor 10-1314-5010 Assistant Professor/Director of Theatre Instructor/Asst. Band Director		NTT T T TT TT TT	48,000 61,617 69,463 59,678 50,490 341,748 55,000 52,888 55,520
College of Li Art	beral & Performing Arts Coppersmith, Kurt Lambert, Nathan Lowther, Rhaelene Ochs, Steven E Stout, R Scotland Zusman, Anna ts & Mass Comm. Bara, Brittany Britt, Michael Mickey, Sarah Murphy, Derald D	Assistant Professor Instructor Associate Professor Professor/Chair Associate Professor Assistant Professor 10-1314-5010 Assistant Professor/Director of Theatre Instructor/Asst. Band Director Instructor/Asst. Band Director/Chair Associate Professor		NTT T T T TT TT NTT NTT NTT TT	48,000 61,617 59,678 50,490 341,748 55,000 52,888 55,520 55,988
College of Li Art	beral & Performing Arts Coppersmith, Kurt Lambert, Nathan Lowther, Rhaelene Ochs, Steven E Stout, R Scotland Zusman, Anna ts & Mass Comm. Bara, Brittany Britt, Michael Mickey, Sarah Murphy, Derald D Nelson, Justin	Assistant Professor Instructor Associate Professor Professor/Chair Associate Professor Assistant Professor 10-1314-5010 Assistant Professor/Director of Theatre Instructor/Asst. Band Director Instructor/Asst. Band Director/Chair Associate Professor Assistant Professor/Choral Director		NTT T T TT TT TT TT NTT NTT	48,000 61,617 59,678 50,490 341,748 55,000 52,888 55,520 55,989 50,000
College of Li Art	beral & Performing Arts Coppersmith, Kurt Lambert, Nathan Lowther, Rhaelene Ochs, Steven E Stout, R Scotland Zusman, Anna ts & Mass Comm. Bara, Brittany Britt, Michael Mickey, Sarah Murphy, Derald D Nelson, Justin Reppert, James E	Assistant Professor Instructor Associate Professor Professor/Chair Associate Professor Assistant Professor Assistant Professor 10-1314-5010 Assistant Professor/Director of Theatre Instructor/Asst. Band Director Instructor/Asst. Band Director/Chair Associate Professor Assistant Professor/Choral Director		NTT T T T TT TT TT NTT NTT TT TT	48,000 61,617 59,678 50,490 341,748 55,000 52,888 55,526 55,988 50,000 56,094
College of Li Art	beral & Performing Arts Coppersmith, Kurt Lambert, Nathan Lowther, Rhaelene Ochs, Steven E Stout, R Scotland Zusman, Anna ts & Mass Comm. Bara, Brittany Britt, Michael Mickey, Sarah Murphy, Derald D Nelson, Justin Reppert, James E Shirey, Kim	Assistant Professor Instructor Associate Professor Professor/Chair Associate Professor Assistant Professor Assistant Professor 10-1314-5010 Assistant Professor/Director of Theatre Instructor/Asst. Band Director Instructor/Asst. Band Director Assistant Professor Assistant Professor Associate Professor		NTT T T T TT TT TT NTT NTT TT T T T T T	48,000 61,617 59,678 50,490 341,748 55,000 52,888 55,520 55,988 50,000 56,094 65,923
College of Li Art	beral & Performing Arts Coppersmith, Kurt Lambert, Nathan Lowther, Rhaelene Ochs, Steven E Stout, R Scotland Zusman, Anna ts & Mass Comm. Bara, Brittany Britt, Michael Mickey, Sarah Murphy, Derald D Nelson, Justin Reppert, James E Shirey, Kim Torres, David	Assistant Professor Instructor Associate Professor Professor/Chair Associate Professor Assistant Professor Assistant Professor 10-1314-5010 Assistant Professor/Director of Theatre Instructor/Asst. Band Director Instructor/Asst. Band Director/Chair Associate Professor Assistant Professor/Choral Director Associate Professor Associate Professor Director Instructor/Asst. Band Director		NTT T T T TT TT NTT NTT NTT T T NTT T T T T T T T T T T T T T T T T T T	48,000 61,617 59,678 50,490 341,748 55,000 52,888 55,520 55,988 50,000 56,094 65,922 42,000
College of Li Art	beral & Performing Arts Coppersmith, Kurt Lambert, Nathan Lowther, Rhaelene Ochs, Steven E Stout, R Scotland Zusman, Anna rts & Mass Comm. Bara, Brittany Britt, Michael Mickey, Sarah Murphy, Derald D Nelson, Justin Reppert, James E Shirey, Kim Torres, David Wilson, J P	Assistant Professor Instructor Associate Professor Professor/Chair Associate Professor Assistant Professor Assistant Professor 10-1314-5010 Assistant Professor/Director of Theatre Instructor/Asst. Band Director Instructor/Asst. Band Director Assistant Professor Associate Professor Dir of Athletic Bands/High Brass Instructor Assistant Professor/Band Director		NTT T T T TT TT TT NTT NTT TT T T T T T	48,000 61,617 59,678 50,490 341,748 55,000 52,888 55,520 55,988 50,000 56,094 65,922 42,000 64,988
College of Li Art	beral & Performing Arts Coppersmith, Kurt Lambert, Nathan Lowther, Rhaelene Ochs, Steven E Stout, R Scotland Zusman, Anna Tts & Mass Comm. Bara, Brittany Britt, Michael Mickey, Sarah Murphy, Derald D Nelson, Justin Reppert, James E Shirey, Kim Torres, David Wilson, J P Womack, Michael	Assistant Professor Instructor Associate Professor Professor/Chair Associate Professor Assistant Professor Assistant Professor 10-1314-5010 Assistant Professor/Director of Theatre Instructor/Asst. Band Director Instructor/Asst. Band Director/Chair Associate Professor Assistant Professor/Choral Director Instructor/Asst. Band Director/Chair Associate Professor Assistant Professor/Choral Director Associate Professor Associate Professor Associate Professor Associate Professor Associate Professor Associate Professor Dir of Athletic Bands/High Brass Instructor Assistant Professor/Band Director Instructor/Accompanist		NTT T T T TT TT NTT NTT NTT T T NTT T T T T T T T T T T T T T T T T T T	48,000 61,617 59,678 50,490 341,748 55,000 52,888 55,520 55,988 50,000 56,094 65,923 42,000 64,988 39,780
College of Li Art	beral & Performing Arts Coppersmith, Kurt Lambert, Nathan Lowther, Rhaelene Ochs, Steven E Stout, R Scotland Zusman, Anna Tts & Mass Comm. Bara, Brittany Britt, Michael Mickey, Sarah Murphy, Derald D Nelson, Justin Reppert, James E Shirey, Kim Torres, David Wilson, J P Womack, Michael Unfilled	Assistant Professor Instructor Associate Professor Professor/Chair Associate Professor Assistant Professor Assistant Professor 10-1314-5010 Assistant Professor/Director of Theatre Instructor/Asst. Band Director Instructor/Asst. Band Director/Chair Associate Professor Assistant Professor/Choral Director Instructor/Asst. Band Director/Chair Associate Professor Assistant Professor/Choral Director Associate Professor Associate Professor Associate Professor Dir of Athletic Bands/High Brass Instructor Assistant Professor/Band Director Instructor/Accompanist Associate Professor/Choral Director		NTT T T T TT TT NTT NTT NTT T T NTT T T T T T T T T T T T T T T T T T T	48,000 61,617 69,463 59,678 50,490 341,748 55,500 52,888 55,526 55,988 50,000 56,094 65,923 42,000 64,988 39,780 53,477
College of Li Art	beral & Performing Arts Coppersmith, Kurt Lambert, Nathan Lowther, Rhaelene Ochs, Steven E Stout, R Scotland Zusman, Anna Tts & Mass Comm. Bara, Brittany Britt, Michael Mickey, Sarah Murphy, Derald D Nelson, Justin Reppert, James E Shirey, Kim Torres, David Wilson, J P Womack, Michael	Assistant Professor Instructor Associate Professor Professor/Chair Associate Professor Assistant Professor Assistant Professor 10-1314-5010 Assistant Professor/Director of Theatre Instructor/Asst. Band Director Instructor/Asst. Band Director/Chair Associate Professor Assistant Professor/Choral Director Instructor/Asst. Band Director/Chair Associate Professor Assistant Professor/Choral Director Associate Professor Associate Professor Associate Professor Associate Professor Associate Professor Associate Professor Dir of Athletic Bands/High Brass Instructor Assistant Professor/Band Director Instructor/Accompanist		NTT T T T TT TT NTT NTT NTT T T NTT T T T T T T T T T T T T T T T T T T	48,000 61,617 59,678 50,490 341,748 55,000 52,888 55,520 55,989 50,000 56,094 65,923 42,000 64,985 39,780

Department	Name	Account # / Position	<u>%</u>	Tenure	<u>Salary</u>
Languages		10-1321-5010		NITT	44.000
	Billings, Corinne	Instructor		NTT	44,880
	Boumtje, Martine	Professor		T	53,380
	Cooper-Williams, Cassandra	Assistant Professor		NTT	44,465
	Dai, Yonghu Dipier, Lynn Marie	Professor		T	55,348
	Dipler, Lynn Marie Dijguimde, Ritassida	Associate Professor Assistant Professor		T	51,928
		Instructor		NTT	48,500
	Makia, Japhet N Olson, Asa	Assistant Professor		TT	47,540 48,500
	Schroeder, Shannin	Professor/Director	50	T	27,894
	Spelbring, Brandi	Instructor	50	NTT	43,000
	Tucker, Linda	Associate Professor		T	43,000
	Ulmer, James	Professor/Chair		T	69,205
	Vernon, Carolyn	Instructor		NTT	43,860
	Wang, Juping	Associate Professor		T	51,450
	wang, Juping				680,716
					•
History		10-1331-5010		<u> </u>	_ / · · ·
	Babbitt, Paul	Associate Professor/Chair		Т	54,091
	Langerbein, Helmut	Professor/Dean	25	T	30,387
	McQuiston, James	Assistant Professor		TT	47,940
	Murphy, Natasha	Associate Professor		NTT	43,384
	Overholser, Amber	Assistant Professor		TT	51,000
	Paulson, Svetlana	Professor		Т	57,362
	Schneiderwind, John	Assistant Professor		TT	47,940
	Young, Charles	Associate Professor		T	52,220
	Unfilled	Distinguished Professor/Ragsdale Profship		Т	8,694 393,018
					000,010
Behavioral/Sc		10-1332-5010			
	Adams, Raymond	Assistant Professor		TT	47,501
	Gass, Whitney	Assistant Professor		TT	46,380
	Gloyd, Elizabeth	Assistant Professor Criminal Justice		TT	49,000
	Kardas, Edward P	Distinguished Professor	50	Т	49,699
	Nelson, Krista	Assistant Professor Psychology		TT	48,960
	Turner, Jennifer	Associate Professor		Т	49,501
	Wilson, Deborah	Professor/Chair		Т	58,243
	Unfilled	Assistant Professor			51,438
	Unfilled	Assistant Professor Social Work			2,550
				-	403,272
Total College	e of Liberal & Performing Arts				2,449,520
College of Sc	cience & Engineering				
Agriculture		10-1411-5010			
5	Boumtje, Pierre	Professor		Т	71,857
	Bradshaw, Amy	Assistant Professor		NTT	43,646
	Cheatham, Mia	Instructor		NTT	36,720
	Miller, Jeffry	Associate Professor/Chair/Boulware Prof.		Т	89,415
	Moore, Copie	Associate Professor		T	69,040
	Sanson, David	Associate Professor		T	75,841
	Wells, Kevin	Assistant Professor		TT	55,000
			-	+ •• +	441,519
			-	+ +	,010

Department	Name	Account # / Position	%	Tenure	Salary
					<u> </u>
Biology		10-1412-5010			
	Carlson-Drexler, Kjarstin	Instructor		NTT	38,506
	Carroll, Abigail	Assistant Professor/Logan Professorship		TT	58,000
	Carroll, Rory	Assistant Professor/Logan Professorship		TT	58,000
	Chamberlain, Jeremy	Assistant Professor/Logan Professorship		TT	60,000
	Hyde, James	Assistant Professor/Logan Professorship		TT	60,000
	Marsh, Christa	Assistant Professor		NTT	41,329
	McDermott, Daniel	Assistant Professor/Logan Professorship		TT	60,000
	Tucker, Abraham	Assoc Prof/Embree Professorship/Chair		Т	67,511
	Unfilled	Instructor		NTT	42,000
	Unfilled	Instructor		NTT	43,110
					528,456
Nursing		10-1413-5010			- ·
	Almand, Tara	Assistant Professor		TT	74,909
	Armwood, Mary D	Assistant Professor	30/PT	NTT	26,784
	Dugger, Theresa	Assistant Professor		TT	60,724
	Fanning, Alice	Assistant Professor		TT	79,909
	Fincher, Bernadette	Associate Professor		Т	94,254
	Hudgens, Barbara	Assistant Professor		TT	55,210
	Johnson-Deeds, Janet	Assistant Professor		Т	69,002
	Landry, Karen	Professor/Embree Chair		Т	119,500
	Nipper, Roslyn	Assistant Professor		TT	63,000
	Shirey, Laura	Assistant Professor		Т	67,705
	Wang, Tao	Assistant Professor		TT	52,000
	Woolfley, Tracy	Assistant Professor		TT	54,700
	Yates, Holly	Assistant Professor		TT	52,000
	Unfilled	Associate Professor		Т	79,560
					949,257
Public Health		10-1417-5010			
Fublic Health	Kelton, Jennifer	Assistant Professor		TT	60,000
		Assistant i folossol			00,000
Engineering 8	Physics	10-1420-5010			
5 5	Ahmed, Mahbub	Associate Professor		Т	73,791
	Bachri, Abdel	Professor/Dean	25	T	30,000
	Chapagain, Puskar	Assistant Professor		TT	50,939
	Dukes, Phillip	Associate Professor		TT	70,000
	Heintz, Samuel	Associate Professor/Chair/Fac In Res		Т	79,086
	Hewavitharana, Lionel	Associate Professor/Albermarle Prof.		TT	85,142
	Islam, MD Rashedul	Assistant Professor		TT	60,222
	Ismail, Mohamed	Assistant Professor		TT	68,000
					517,180
Biochemistry		10-1421-5010			
	Crapo, Heather	Instructor		NTT	44,000
	Geme, Gija	Professor	50	Т	33,796
	Lyubartseva, Ganna	Associate Professor		Т	58,859
	Odendaal, Antoinette	Associate Professor/Logan Professorship		Т	61,518
	Schroeder, Tim	Associate Professor/Chair		Т	66,846
	Stone, Angela	Instructor/Lab Assistant (10 Month)		NTT	36,933
	White, Scott	Associate Professor		Т	63,041 364,993

<u>Department</u>	Name	Account # / Position	%	Tenure	Salary
			<u></u>	<u></u>	<u>ound y</u>
Math & Comp	uter Science	10-1432-5010			
•	Allen, Stacy	Instructor		NTT	37,500
	Alroobi, Rami	Assistant Professor		TT	76,085
	Cheng, Hong	Associate Professor		Т	68,528
	Elamami, Elgaddafi	Assistant Professor		TT	52,020
	Graham, Kimberly	Instructor		NTT	40,721
	Hurdle, Zachariah	Assistant Professor		TT	56,100
	Karim, MD	Associate Professor/Chair		TT	77,520
	Kim, Jongyeop	Assistant Professor		TT	72,828
	McDowell, Beth	Instructor		NTT	48,749
	Neeley, Dorothy	Instructor		NTT	44,463
	Schrader, Paul	Assistant Professor		TT	52,000
	Shehada, Hasan A	Professor		Т	75,756
	Stewart, James	Asst Prof (Visiting) CS-Gaming/Simulation		NTT	74,870
	Webb, Darryl	Instructor		NTT	40,000
	Unfilled	Assistant Professor		TT	72,828
					889,968
Total College	of Science & Engineering				3,751,373
Farabara Dat		40.4400 5040			
Freshman Re	Kindle, Lavana	10-1433-5010	50		47 500
	2	Tutor Coordinator Assistant Director SSS	50 12.5		17,500
	Stone, Nancy M	Assistant Director 555	12.5		6,616
					24,116
Residential Le	arning Comm	10-5116-5010			
Residential Le		Stipends			5,100
		Superios			5,100
Total Educati	onal & General				9,237,286
Grants: *					
Grants: * STEM/CSE					
STEW/USE	Allen Steev	STEM/OSE Outroach Spacialist		NTT	6 500
	Allen, Stacy	STEM/CSE Outreach Specialist		NTT	6,500
	oject to grant approval.				
	he Restricted Departments may	have different fiscal years.			
*Contracts als	o subject to grant continuance.				

<u>Department</u>	<u>Name</u>	Account # / Position	<u>%</u>	<u>Tenure</u>	S	<u>Salary</u>
Pankin Callos	ge of Business	10-1110-5020				
	Sronce, Robin	Professor/Dean	75	Т	\$	118,575
		FIDESSOFDean	75	I	φ	110,575
Accounting/Fi	nance/Economics	10-1113-5020				
Accounting/11	Zhao, Xiaofeng	Chair		т		4,500
				•		1,000
Management/	/Marketing/MIS	10-1114-5020				
	Hough, Christie	Phillips Director of MBA Program		Т		4,500
	Plumlee, Gerald	Director Academic Accreditation		Т		4,500
	Wise, Timothy	Chair		Т		4,500
						13,500
College of Ed	ucation	10-1210-5020				
College of Ed	Bloss, Kim	Professor/Dean	37.5	Т		56,250
	Dobbins, Catherine	CAEP Coordinator	0.10	T		2,500
						58,750
Teacher Educ	ation	10-1211-5020				
	Dobbins, Catherine	Chair		т		4,500
				•		1,000
Counseling an	nd Prof Studies	10-1214-5020				
<u> </u>	Dobbins, Catherine	Field Experience Supervision		Т		1,500
	Dobbins, Catherine	Director of MAT Program		Т		4,500
	Terrell, Vanda	Chair		TT		4,500
	Testa, Alec	Counseling Program Director		Т		4,500
						15,000
HKR		10-1221-5020				
	Dingman, Steven D	Faculty Athletic Representative		NTT		2,000
	Dingman, Steven D	Graduate Program Director		NTT		2,500
	Dingman, Steven D	Director of Online Kinesiology		NTT		3,000
	Dingman, Steven D	Chair		NTT		4,500
						12,000
College of Ed	u-Assess-NCATE	10-1225-5020				
College of Eu	Moseley, Denise	Live Text Coordinator		Т		2,500
						2,000
College of Lib	eral & Perf Arts	10-1310-5020				
5	Langerbein, Helmut	Professor/Dean	75	Т		91,161
Art		10-1311-5020				
	Ochs, Steven E	Chair		Т		4,500
Performina Ar	rts & Mass Comm.	10-1314-5020				
	Eastland, Lloyd	Production Manager/Resident Designer		NTT		45,000
	Jennings, Sarah	Encore Co-Director				1,250
	Mickey, Sarah	Chair		NTT		4,500
	Whaley, Shelly	Encore Co-Director				1,250
	Wilson, J P	Band Director		NTT		3,000
						55,000
Languages		10-1321-5020				
Languages	Ulmer, James	Chair		Т		4,500
				•		1,000

<u>Department</u>	<u>Name</u>	Account # / Position	<u>%</u>	<u>Tenure</u>	<u>Salary</u>
Writing Cente	r	10-1323-5020			
	Schroeder, Shannin	Director	50	Т	27,894
					21,001
Transitional S	tudies	10-1324-5020			
	Neeley, Dorothy	Director		NTT	8,000
					,
ESL-English a	as a 2nd Language	10-1325-5020			
	Kandidatov, Petr	Director			36,204
History		10-1331-5020			
	Babbitt, Paul	Chair		Т	2,500
Behavioral/Sc		10-1332-5020			
	Wilson, Deborah	Chair		Т	4,500
College of Sci	i & Engineering	10-1410-5020		+ <u>-</u>	
	Bachri, Abdel	Professor/Dean	75	T	90,000
	Odendaal, Antoinette	Assistant Dean of CSE for Admin		Т	10,000
					100,000
Agriculture		10 1411 5020			
Agriculture	Miller, Jeffry	10-1411-5020 Chair		Т	3,000
	Miller, Jenry	Chair		I	3,000
Biology		10-1412-5020			
Diology	Tucker, Abraham	Chair		Т	4,500
				•	4,000
Nursing		10-1413-5020			
rtarollig	Fanning, Alice	Program Director		TT	4,500
	Hudgens, Barbara	Simulation Lab Coordinator		TT	4,000
	Johnson-Deeds, Janet	RN to BSN Coordinator		T	1,500
	Watkins, Amy	Simulation Lab Coordinator			52,000
	Unfilled	Retention Director			6,500
					68,500
Engineering 8	Physics	10-1420-5020			
	Ahmed, Mahbub	ABET Coordinator		Т	5,000
	Heintz, Samuel	Chair		Т	4,500
	Islam, MD Rashedul	Director of ETEC and WELD		TT	5,000
	Sumner, Jeffrey	Machinist			32,000
					46,500
<u> </u>		40,4404,5000			
Biochemistry		10-1421-5020			
	Schroeder, Tim	Chair		Т	2,500
Notural Dec.	Iron Donoarah Otr	10 1422 5020			
matural Resol	urce Research Ctr	10-1422-5020		–	6 400
	Geme, Gija	Director Director	EO	T T	6,400
	Geme, Gija Schroeder, Tim	Senior Analyst	50	T	33,796 6,900
					47,096
					+7,090
Math & Comp	uter Science	10-1432-5020			
	Alroobi, Rami	ABET Coordinator		TT	2,500
	Karim, MD	Chair		TT	4,500
	Karim, MD	MCIS Director		TT	4,500
					11,500
				+	. 1,000

<u>Department</u>	<u>Name</u>	Account # / Position	<u>%</u>	<u>Tenure</u>	<u>Salary</u>
Honors Colleg	1e	10-1450-5020			
	Kardas, Edward P	Director		Т	6,000
	Kardas, Edward P	Director	50	T	39,699
	Wingfield, David	Assistant Director		•	29,013
					74,712
Center for Eco	onomic Education	10-1463-5020			
	Logan, Jennifer	Director	25	Т	18,983
Concurrent		10-1485-5020			
	Gore, John	Associate Director	67		30,000
	Waller, Caroline	Director			35,000
					65,000
School of Gra	duate Studies	10-1510-5020			
	Bloss, Kim	Professor/Dean	37.5	Т	56,250
	Glover, Drew	Director of Online Learning	76		57,000
	Jett, Talia	Graduate Admissions Coordinator			25,000
	Mayo, Melody	Assistant Dean			50,000
					188,250
University Stu	Idies	10-1520-5020			
<u>ennienci en</u>	Unfilled	Admissions Counselor	37.5		12,750
Small Pusing	ss Dev Center	10-2361-5020			
	Cribb, Kristen	Training Coordinator	21		7,596
	Morton, Janell	Director	19		10,601
			10		18,197
Small Dusing	ss Dev Center	10-2362-5020			
Small Dusine:	Cribb, Kristen	Training Coordinator	21		7,596
	Morton, Janell	Director	19		10,601
		Director	19		18,197
					10,197
VISTA Progra		10-3200-5020			
	Berry, Katherine	Dir of VISTA/Senior Adv for Instit. Advance			36,000
Economic De	velopment	10-3050-5020			
	Rankin, David	President Emeritus/Economic Development	30/PT		10,200
SAU on the S	quare	10-3196-5020			
	Moseley, Macy	Retail Store Manager			30,000
A and arrite O		40,4000,5000			
Academic Su		10-4000-5020	50		40.057
	Grimmett, Daniel	Asst Dir/Inform Sys & Institutional Research	50		43,657
Library		10-4010-5020			
	Duke, Delton	Director			74,553
	McCloy, Donna M	Assistant Librarian			53,539
	Pierson, Margrethe M	Associate Librarian			55,505
	Rasberry, Kayla	Assistant Librarian			48,901
					232,498

Demontresent	Nama	Account # / Decition	0/	Tamura	Colomi
<u>Department</u>	<u>Name</u>	Account # / Position	<u>%</u>	<u>Tenure</u>	<u>Salary</u>
Farm		10-4300-5020			
Ганн	Alford, Anthony	Farm Operation Specialist			39,960
	Emerson, Bart	Associate Director			52,248
	Emerson, Bart				92,208
					92,200
Academic Aco	creditation	10-4517-5020			
	Logan, Brian	Assessment Coordinator		NTT	2,500
	Moseley, Denise	Quality Assurance Coordinator		Т	2,500
	······································				5,000
Institutional E	ffactivanass	10-4518-5020			
	Rowsam, Jennifer	Assoc Provost of Instit. Effect./Strategic Pl			75,949
					75,949
CQI Continuo	us Improvement	10-4519-5020			
	Bloss, Kim	AQIP Stipend		Т	5,000
	Logan, Brian	AQIP Stipend		NTT	5,000
	Plumlee, Gerald	AQIP Stipend		T	5,000
	Stipends	AQIP System Portfolio			10,000
					25,000
					,000
Title IX		10-4521-5020			
	Wilson, Deborah	Title IX Coordinator		Т	5,000
Information Te	echnology Srvcs	10-4523-5020			
	Argo, Mike	Director	75		75,942
	Haney, Joseph	Senior Sys Analyst & VMware Admin	74		41,567
	Hickson, Gary	Asst Dir for ITS for Ntwk & Telecommunications	50		36,137
	Lee, Brian	Senior Audio/Visual Analyst	50		25,000
	Turner, Gordon	Asst Director for Systems Administration	50		39,096
	Woodson, Ty	Senior Programmer Analyst	30		18,000
					235,742
Tashnalası	amputar Lab	10 4520 5020			
Technology C		10-4530-5020 Director	05		25.002
	Argo, Mike		25		25,963
	Haney, Joseph	Senior Sys Analyst & VMware Admin	26 50		13,997
	Hickson, Gary	Asst Dir for ITS for Ntwk &Telecommunications Senior Audio/Visual Analyst	50		36,137
	Lee, Brian Woodson, Ty	Senior Programmer Analyst	70		25,000 42,000
			70		143,097
					140,001
Advising Cent		10-4570-5020			
	Norment, Sandra	Asst. Director for Advising			37,400
	Whaley, Shelly	Assoc Dean of Enrollment Services/Advising			72,505
	Whitehead, Victoria	Academic Advisor			35,600
		Advisors			23,060
					168,565
Academic Adv	visors	10-4572-5020			
	Shaw, Heather	Professional Academic Advisor			36,414
	Taylor, Gregory	Professional Academic Advisor			36,414
	Womack, Amy	Professional Academic Advisor			35,700
	Unfilled	Professional Academic Advisor			36,000
					144,528

Department	Name	Account # / Position	%	Tenure	Salary
					-
Distance Lear	rning	10-4575-5020			
	Glover, Drew	Director of Online Learning	24		18,000
	Turner, Gordon	Asst Director for Systems Administration	50		39,096
					57,096
Student Life		10-5100-5020			
	Baker, Carey	Dean of Students for Student Conduct/Ret.			63,200
	Stirgus, Lauren	Leadership Development Coordinator	50		17,500
					80,700
Student Activi	ties	10-5110-5020			
	Herron, Kandice	Conduct Assistance			2,500
	Herron, Kandice	Asst Dean for Campus Activities			50,430
	Lindsey, Lydia	Asst Dir for Student Activities/Greek Prog			34,680
					87,610
Residential I e	earning Comm	10-5116-5020			
		Stipends			1,200
Multicultural S	Services	10-5125-5020			
	Stuart, Jr., Cledis D	Assoc Dean of Multic Affairs and Diversity	1		59,783
	, - , -				,
Cheerleaders		10-5220-5020			
	Lindsey, Lydia	Head Coach			4,000
Muleriders Ac	tivity Center	10-5225-5020			
	Adcox, Sarah	Director			39,437
	Cunningham, Robert	MAC Monitor	50		17,506
	-				56,943
Department o	f Career Services	10-5300-5020			
Department	Sands, Anne	Director			45,198
					+0,100
Testing / Disa	bility Services	10-5310-5020			
	Woods, Paula W	Dir/Disability Supp Srvs/Career (2 months)			11,618
	Unfilled	Director/Disability Support Services/Career			33,500
					45,118
0		40 5044 5000			
Counseling S		10-5311-5020			05.000
	Goodheart, Cheryl Johnson, Sylvia	Director of Counseling Licensed Professional Counselor			65,280
	Jones, Kasindra	Licensed Professional Counselor			55,000 45,834
	Jones, Kasindra				45,634
					100,114
Early Interven	tion Services	10-5318-5020			
	Herman, Bradly	Assistant Director			49,000
	Stover, Brandon	Retention Specialist	50		21,150
					70,150
Financial Aid	D N .	10-5400-5020	+		
	Brunson, Marcela	Director			69,092
Business Offic	ce	10-5425-5020			
	Jester, Emily	Asst Controller/Business Office Director			50,000
	, ,				,

<u>Department</u>	<u>Name</u>	Account # / Position	<u>%</u>	<u>Tenure</u>	<u>Salary</u>
Cturdent Aid C		10 5450 5000			
Student Aid C		10-5450-5020 Coordinator			000
	Sutton, Stephen W	Coordinator			6,000
Enrollment Se	nicoo	10-5500-5020			
Enrollment Se	Anderson, Amanda	Scholarship Coordinator			1,000
	Chewning, Amanda	Satellite Recruitment Specialist			35,600
	Dodson, Lauren	Admission Data Specialist			30,000
	Espinoza, Vilma	Admission Data Opecialist			35,600
	Gore, John	Concurrent/Admissions Recruiter	33		15,000
	Hopkins, Madison	Admissions Counselor/Recruiter	00		36,000
	Jennings, Sarah	Asst VP for Enrollment Services			96,003
	Servis, Timothy	Admissions Recruiter	44		25,407
	Stuart, Jr., Cledis D	Admissions Recruiter			1,000
	Sutton, Stephen W	NPCC Outreach Advisor			43,964
	Vickers, Ashley	Admissions Counselor/Recruiter			30,000
	Whaley, Shelly	Scholarship Coordinator			1,000
	Wilkerson, Laura	Concurrent/Conditional Admission			1,000
	Wilkerson, Laura	Scholarship Coordinator			1,000
	Wilkerson, Laura	Admiss. Transfer & Data Coordinator			36,869
					389,443
					000,110
University Out	treach-Texarkana	10-5504-5020			
<u>eniverency</u> eu	Hall, Whitney	Dir of Texarkana Outreach/Enroll. Analyst			50,000
					00,000
Office of Int'l S	Students	10-5505-5020			
-	Duke, Victor	Director of International Services			55,000
	Grimes, Cynthia	Asst Dir/Int'l Student Services			35,600
					90,600
Student Succ	ess	10-5550-5020			
	Anderson, Amanda	Director of Enrollment Relations			37,000
	Hamilton, Makenzi	Director of Recruitment			45,000
					82,000
Registrar		10-5600-5020			
	Verbeiren, Amrita	Associate Registrar			49,980
	Walker, Sandra	Registrar			75,013
		· · · · · · · · · · · · · · · · · · ·			124,993
President		10-6110-5020			
	Berry, Trey	President			235,000
Extornal Dala	tions	10 6116 5020			
External Relat	Edwards, Sheryl	10-6116-5020 Assist to the President / Dir Gov Relations			76,500
	Edwards, Sheryi	Assist to the President / Dir Gov Relations			76,500
VP Academic		10-6120-5020			
	Lanoue, David	Provost/VP for Academic Affairs		Т	171,666
VP Admin/Leg		10-6130-5020			
	Giles, Roger W	VP for Administration/General Counsel			136,962
VP Finance		10-6135-5020			
	Reed, Shawana	VP for Finance			135,469
	-				,

Department	Name	Account # / Position	<u>%</u>	Tenure	Salary
·					
VP Student A		10-6140-5020			
	Allen, Donna Y	VP for Student Affairs		Т	137,399
	Taylor, Deana	Campus and Community Welfare Coordinator			39,200
					176,599
Institutional R	esearch	10-6160-5020			
inoutational re	Pacheco, Christine	Director for Institutional Research			66,300
					00,000
Office of Acco	ounting	10-6200-5020			
	Bond, Jill	Controller			70,380
Human Resou		10-6300-5020			
	Sims, Tammy	HR Manager			58,038
Office of Purc	hasing/Payroll	10-6305-5020			
	Burks, Laurie M	Purchasing Assistant			3,000
	Robertson, Lesley	Asst Controller for Purch/Payroll			52,000
					55,000
Dallas		10 0000 5000			
Police	Obviatance Dave	10-6330-5020			55.000
	Christenson, Bryan	Assistant Chief of Police			55,000
	Jester, Jeffrey	SAU System Chief of Police			79,669
					134,669
Administrative	Technology	10-6400-5020			
Administrative	Grimmett, Daniel	Asst Dir/Inform Sys & Institutional Research	50		43,657
	Onninett, Daniel		00		+0,007
Alumni		10-6410-5020			
	Bell, Haley	Alumni Coordinator			42,000
	McCurdy, Megan	Director			74,460
	,, O				116,460
SAU Foundati	ion	10-6420-5020			
	Braswell, Macy	Executive Director			79,560
Development		10-6421-5020			
	Impson, John	Assistant Director of Annual Giving			40,000
	Kee, Josh R.	Vice President for Development			130,560
	McCurdy, Jackson	Assoc Dir of Development			74,000
	Sanders, Ben	Development Officer	46		19,985
					264,545
Communication		10 6420 5020			
Communicatio	Jenkins, Josh	10-6439-5020 Director of Web Communication			60.000
	JEHKINS, JUSH				69,020
Communicatio	ons Center	10-6440-5020			
Communicatio	Harman, Bryce	Director of Graphic Designs			49,675
	Moyer, Caleigh	Director of Communications & Mktg			65,000
	Tan, Su-Ann	Online Marketing Coordinator			35,600
	Wilkins, Matthew	University Photographer/Videographer			35,600
	Williamson, Jessica	University Photographer/Videographer			35,600
					221,475
					,,,,,

<u>Department</u>	Name	Account # / Position	<u>%</u>	Tenure	<u>Salary</u>
Plant Adminis	tration	10-7100-5020			
	Burks, Laurie M	Assistant Director			60,634
	Harwell, Michael	Assistant Director			47,124
	Nash, Robert	Director of Physical Plant			94,860
	Newton, Kyle	Associate Director			67,320
					269,938
					200,000
HVAC Shop		10-7220-5020			
I	Binkley, Eric	HVAC Supervisor/EMS Coord.			60,000
Total Educat	ional & General				6,367,991
Assessment S	Solutions	11-3501-5020			
7.000000111011110	Keith, Kim	Training & Evaluation Coordinator		NTT	4,500
					1,000
Total Educat	ional & General-Designated				4,500
Athletic Admir		20-1010-5020			
	Browning, David	Athletic Director			101,284
	Quinn, Logan	Life Skills Coordinator	50		17,500
	Vann, Christopher	Manager of Athletics Facilities and Events			40,000
	Watkins, Marae	Athletic Insurance Admin/Asst Ath Trainer			40,000
	Woodham, Natalie	Senior Women's Administrator			4,000
	Woodham, Natalie	Asst Dir of Athletics for Internal Operations			46,000
					248,784
Sports Inform		20-1011-5020			
	Pumphrey, Jacob	Director of Athletic Communications			42,000
	Rackley, Nicholas	Asst Director of Athletic Communications			30,000
					72,000
Football		20-1012-5020			
TOOLDAII	Adams, Chad	Assistant Coach	50	NTT	26,000
		Assistant Coach	50	INTI	17,506
	Cunningham, Robert			NITT	
	Keopple, Bill	Head Coach	50	NTT	48,785
	Keopple, Landon	Assistant Coach	50	NTT	26,135
	Lucky, Kenneth	Assistant Coach	50	NITT	35,000
	Pittman, Rashad	Assistant Coach	50	NTT	17,500
					170,926
Men's Basket	ball	20-1013-5020			
mon o Baonot	Quinn, Logan	Assistant Coach	50		17,500
	Sharpe, Andrew	Head Coach	50	NTT	37,107
			00		54,607
Baseball	Andreas A. J	20-1014-5020		NITT	10.10-
	Anderson, Adam	Assistant Coach	57	NTT	19,187
	Pettigrew, Justin	Head Coach	50	NTT	36,293
	Stover, Brandon	Assistant Coach	50		21,150
					76,630
Women's Bas	ketball	20-1016-5020			
	Collins, Adam	Head Coach	50	NTT	35,500
	Stirgus, Lauren	Assistant Coach	50		17,500
					53,000
			+		55,000

<u>Department</u>	Name	Account # / Position	<u>%</u>	<u>Tenure</u>	<u>Salary</u>
Volleyball		20-1017-5020			
	Parks, Lindsey	Head Coach	50	NTT	25,000
Men's Tennis	· · · · · · · · · · · · · · · · · · ·	20-1018-5020			
	Owen, Joseph	Head Coach	50		27,000
Men's Golf	Candana Dan	20-1019-5020	07		44.000
	Sanders, Ben	Head Coach	27		11,993
Athletic Train	er	20-1020-5020			
	Cole, Kenneth D	Director	52	NTT	38,752
Rodeo		20-1022-5020	50		
	Hayes, William	Head Coach	50		33,088
Men's Crosso	country/Track	20-1023-5020			
	Harden, Joshua	Assistant Coach	50		19,000
	Servis, Timothy	Coach	28		17,669
					36,669
Softball		20-1027-5020			
Solibali	Anderson, Jason	Head Coach	51	NTT	39,394
	English, Kayla	Asst Coach/Coord. of Student Engagement	•	NTT	39,954
					79,348
Womon's Cro	osscountry/Track	20-1029-5020			
Women's Cit	Betthauser, Kelsey	Assistant Coach			30,000
	Harden, Joshua	Assistant Coach	50		19,000
	Servis, Timothy	Coach	28		17,669
					66,669
Women's Gol	lf	20-1032-5020			
Women's Go	Sanders, Ben	Head Coach	27		11,993
			21		11,000
Women's Ter	nnis	20-1035-5020			
	Owen, Joseph	Head Coach	50		27,000
JV Softball		20-1036-5020			
	Goad, Brooke	Assistant Coach			31,000
					- ,
Student Hous		20-2000-5020			
	Boswell, Chris	Assistant Director of Housing for Facilities			45,000
	Ford, Jennifer	Asst. Dir of Housing for Operations & Events			35,600
	Martin, Sandra	Dean of Students for Housing			81,624
	Stout, Brad Tinsley, Trysta	Dir-Univ Emerg Sys/Student Affairs Facilities Assignments & Data Management Coordinator			59,560 35,600
		Hall Director (9)			54,000
					311,384
_					
Reynolds Cer		20-5021-5020			10 10-
···· j····· • • •	Unfilled	Director			49,429
Story Arena		20-5030-5020			

<u>Department</u>	<u>Name</u>	Account # / Position	<u>%</u>	<u>Tenure</u>	<u>Salary</u>
Health Service		20-8011-5020			
	Hanson, Susan	Director			72,828
	Pletcher, Shelly	Registered Nurse			52,020
	Riggins, Cami	Registered Nurse			44,627
					169,475
Summer Band		20-9082-5020			
	Wilson, J P	Director		NTT	7,221
					.,
Trap Shooting	1	20-9405-5020			
1 0	Crowell, Steve	Coach (half-time)			25,000
Columbia Res	sidence Hall	58-2023-5020			
		Hall Director			6,000
					0,000
Magnolia Res	idence Hall	58-2025-5020			
J		Hall Director			6,000
Arkansas Res	idence Hall	58-2027-5020			
		Hall Director			6,000
					0,000
Total Auxilia	ry				1,678,056
	epartments & Grants: *				
AR Public Sch	nool Rsrc Grant	Dina stan of Langel O smithers			407.000
	Brech, Robert	Director of Legal Services			127,000
	Colville, Bonnie	Finance Specialist			62,500
	Fowler, Christina	Communications Director			57,500
	Gattis, Brenda	Administrative Assistant			49,000
	Hanlon, Kathleen	Finance Specialist Administrative Assistant			100,000
	Ketcham, Joanna				61,000
	Lever, Joanna	Director, Charter Services			100,000
	McRae, Scott	Finance Specialist Director of Finance Services			82,000 135,000
	Rich, Kenneth Saracini, Michael	Instructional Technology Specialist			67,310
	Smith, Daniel	Executive Director			206,000
	Walter, Alexis	Staff Attorney			100,000
	Walters, Lisa	Office Manager			69,846
	Wells, Kendal	Director of Technology			115,360
	Williams, Jeana	Assoc Dir of Education			115,000
	Williams, Scalla				1,447,516
Education Da	nowal Zanaa				
Education Re	Guevara, Roger	Director		NTT	73,765
0.4.4.4.0.4					
SAMHSA	Cillo, Kayla	Coordinator			40,000
					, .
Small Busines	ss Dev Center				00.400
	Cribb, Kristen	Business Consultant	58		20,408
	Morton, Janell	Director	62		34,592
					55,000

Department	Name	Account # / Position	<u>%</u>	<u>Tenure</u>	<u>Salary</u>
Student Supp					
	Coulter, Sheffield	SI Coordinator			35,000
	Kindle, Lavana	Tutor Coordinator	50		17,500
	Stone, Nancy M	Assistant Director	87.5		46,311
	Walker, Eunice	Trio Director			76,429
					175,240
Title IV-E					
	Keith, Kim	Training & Evaluation Coordinator		NTT	61,110
	Perry, Lituania	Field Instructor			46,050
	Phelps, Joannie	Field Instructor			53,546
	Turner, Jennifer	Program Coordinator		Т	26,400
	Wilson, Deborah	Program Liaison		T	2,068
	Unfilled	Field Instructor			2,500
					191,674
Talent Search					
	Davis, Kizmet	Education Specialist			33,703
	Manning, Stephanie	Director			59,647
	Walton, Jarrin	Education Specialist			34,790
	Waton, Janin				128,140
Upward Boun	4				
Opward Bouri	lverson, Mary	Student Dev. Coordinator	95		36,385
		Assistant Director	95		
	Standoak, Dorothy		05		43,936
	Williamson, Carla	Director	95		60,061
	Unfilled	Tutor Coordinator			36,783 177,165
		-			,
Upward Boun					
	Iverson, Mary	Student Dev. Coordinator	5		1,915
	Williamson, Carla	Director	5		3,161
	Willis, Khadejah	Outreach Counselor			32,460
	Unfilled	Assistant Director			47,129
					84,665
Total Restric	ted Departments & Grants				2,373,165
*0					
	bject to grant approval.				
	the Restricted Departments m				
*Contracts als	o subject to grant continuance). 			
Total Admini	strative Salaries				\$ 10,423,712

Department	Name	Account # / Position	<u>%</u>	Salary
Department			<u></u>	<u>Salary</u>
Rankin College	e of Business	10-1110-5015		
	Underwood, Tami	Administrative Specialist III		\$ 26,823
				¢ 20,020
College of Edu	Ication	10-1210-5015		
	Blake, Cynthia	Administrative Specialist III		28,773
Teacher Educa	ation	10-1211-5015		
	White, Mary	Administrative Specialist III	50	13,680
		· · · · · · · · · · · · · · · · · · ·		
Admiss, Field	Exp, & Licensure	10-1212-5015		
	Labit, Leigh Ann	Administrative Specialist II		23,412
Counseling an		10-1214-5015		
	White, Mary	Administrative Specialist III	50	13,680
HKR		10-1221-5015		
	Woodard, Marianne	Administrative Specialist I		22,800
<u> </u>		40.4040.5045		
College of Libe	eral & Perf Arts	10-1310-5015		07.404
	McLaughlin, Angela	Administrative Specialist III		27,104
Transitional Ct	udiaa	40.4224.5045		
Transitional St	Childs, Ember	10-1324-5015 Administrative Specialist I	50	11,400
			50	11,400
Behavioral/So	rial Sciences	10-1332-5015		
Denavioral/Soc	Collins, Angela	Administrative Specialist I		22,800
				22,000
College of Sci	& Engineering	10-1410-5015		
<u> </u>	Hickson, Stacey	Administrative Specialist III		26,824
	Moore, Drew	Administrative Specialist I		22,433
				49,257
Agriculture		10-1411-5015		
- v	Unfilled	Agriculture Technician		22,433
Nursing		10-1413-5015		
	Talley, Virginia	Administrative Specialist II		23,412
Math & Compu		10-1432-5015		
	Murphy, Deshazma	Administrative Specialist I		22,433
<u></u>		40.4540.5045		
School of Grad		10-1510-5015		00.000
	Fries, Ashley	Administrative Specialist I		22,800
Library		10-4010-5015		
Library				20 002
	Dean, Tanya Lee, Elizabeth	Library Technician Library Technician		28,882 28,412
				57,294
				51,234
Farm/Dairy		10-4300-5015		
i ann, Dan y	Kelley, Rita	Administrative Specialist I	50/PT	12,022
				12,022
SAU Aquatic C	Center	10-4350-5015		
	Ray, Terry	Aquatic Center Coordinator		25,268
	····, · · · · · ·			_0,_00

<u>Department</u>	Name	Account # / Position	<u>%</u>	<u>Salary</u>
Information Teo	ch Srvcs M&S	10-4523-5015		
	Gardner, William	Desktop Services Technician	50	16,410
	Gray, John	Applications Programmer		40,265
	Lamb, Melanie	PC/Telecommunications Technician		42,560
	McDonald, Matthew	AV/Network Analyst & HelpDesk Manager	50	25,212
	Widener, Christopher	Desktop Services Technician	75	21,000
				145,447
Technology Co	mputer Lab	10-4530-5015		
0,	Gardner, William	Desktop Services Technician	50	16,411
	McDonald, Matthew	AV/Network Analyst & HelpDesk Manager	50	25,213
	Widener, Christopher	Desktop Services Technician	25	7,000
				48,624
		40.4570.5045		
Advising Cente		10-4570-5015		00.000
	Ainsworth, Cristal	Administrative Specialist II		26,000
Student Life		10-5100-5015		
	England, Jennifer	Administrative Specialist III		25,268
Ctudont A attuit		10 5110 5015		
Student Activiti		10-5110-5015		00.000
	Bryan, Miranda	Greek Coordinator		28,000
	Carrothers, Kathy	Administrative Specialist II		26,247
				54,247
Department of	Career Services	10-5300-5015		
•	Dunham, Jake	Career Services/Early Intervention Specialist	50	11,000
Testing / Disab		10-5310-5015		
	Keith, Kristen	Testing Coordinator		30,600
Counseling Ser	rvices	10-5311-5015		
	Basinger, Rhonda	Administrative Specialist I		22,800
				· · · · · · · · · · · · · · · · · · ·
Early Interventi		10-5318-5015	50	11 000
<u></u>	Dunham, Jake	Career Services/Early Intervention Specialist	50	11,000
Financial Aid		10-5400-5015		
	Berry, Sharee	Financial Aid Analyst		29,836
	Cassidy, Shelley	Administrative Specialist II		27,886
	Moore, Essie	Fiscal Support Supervisor		29,836
	Mullins, Vicki	Financial Aid Analyst		29,836
	O'Neal, Jodi	Financial Aid Analyst		32,180
	Prater, Kimberly	Financial Aid Analyst		29,836
	Raigama, Thurisha	Financial Aid Systems Technician		31,429
	Tinnell, Ellen	Financial Aid Counselor		29,836
	Unfilled	Financial Aid Specialist		29,251
				269,926
Duainara Off				
Business Office		10-5425-5015 Fixed Support Technician/Caphier	_	00 500
	Cloud, Samantha	Fiscal Support Technician/Cashier	_	23,500
	Lenard, Brittany	Fiscal Support Technician/Cashier		23,500
	Richardson, Tara	Fiscal Support Specialist		29,779
	White, Michael	Student Account Specialist		30,294
				107,073

<u>Department</u>	Name	Account # / Position	<u>%</u>	<u>Salary</u>
Enrollment Se	rvices	10-5500-5015		
	Feemster, Julie	Administrative Specialist I		25,753
	Feemster, Julie	Clerical Stipend		1,180
	Malone, Alta	Administrative Specialist II		27,794 54,727
				04,727
Office of Int'l S		10-5505-5015		
	Barnes, Rebekah	International Student Advisor		28,000
Registrar		10-5600-5015		
	Grippo, Marisa	Registrar Assistant II		34,000
	Sharpe, Amanda	Assistant Registrar		34,919
	White, Jill	Administrative Specialist III		25,560 94,479
	foro	10 6001 6015		- , -
Agency Trans	Gorman, Heather	10-6001-5015		02.440
	Gorman, Heatner	Administrative Specialist II		23,412
President		10-6110-5015		
	Davis, La'Tricia	Assistant to the President		45,071
VP Academic		10-6120-5015		
	Childs, Ember	Administrative Specialist I	50	11,400
	Crisp, Keisha	Assistant to the VPAA		34,670
				46,070
VP Finance		10-6135-5015		
	Torrence, Barbara	Accounting Tech/Adm Spec III		29,838
VP Student Af	fairs	10-6140-5015		
	Askew, Arvia L	Administrative Assistant II		54,899
	Plummer, Amy	Admin Specialist II/Stud Affairs Proj. Coord.	75/PT	25,340
				80,239
Office of Acco		10-6200-5015		
	Haltom, Jeanne	Grant Accountant		36,960
	Johnson, LeShan	Accountant		40,656
				77,616
Human Resou		10-6300-5015		
	Williams, Patricia	HR Specialist		28,728
Office of Purch	nasing/Payroll	10-6305-5015		
	Austin, Phyllis	Fiscal Support Specialist		32,000
	Campbell, Halee	Purchasing Specialist		35,000
	Pennington, Kristy	Purchasing Asst/DPS Manager		32,640
				99,640
Telephone-En		10-6312-5015		
	Moore, Verna	Switchboard Operator		22,800
Motor Pool		10-6320-5015		
	Richerson, Neal	Skilled Tradesman (Mechanic)		38,589

<u>Department</u>	Name	Account # / Position	<u>%</u>	<u>Salary</u>
Delias		10 0220 5015		
Police	Austin Milliom	10-6330-5015 MCIS Bldg Fac./Bldg Security Spec.		05 772
	Austin, William Avery, James	Public Safety Officer		25,773 48,445
	Crudup, Arvie	Public Safety Officer		46,445
	McMahen, Charles	Sergeant/Investigator		48,445
	Phillips, Clint	Public Safety Officer		36,915
	Rasberry, Rodney	Public Safety Officer		
	Rasperty, Rouney			39,688 234,966
Police-Public S	Safety	10-6331-5015		
	Wilson, Marjorie	Public Safety Officer		35,700
Administrativa	Tashnalagu	10 6400 5015		
Administrative		10-6400-5015		40.054
	Riggins, Pam	Software Support Specialist/Programmer		49,854
Alumni		10-6410-5015		
	Colvin, Sharon	Administrative Specialist II		23,695
SAU Foundation	on	10-6420-5015		
	Owen, Patricia	Accounting Tech		35,512
	Williams, Brooke	Data Base Manager		30,713
				66,225
Development		10-6421-5015		
Development	Waters, Angie	Administrative Specialist II		27,440
	Watere, 7 angle			27,440
Communicatio		10-6439-5015		
	Graham, Katy	Social Media Coordinator		28,000
Communicatio	n Center	10-6440-5015		
Commanicatio	Hall, Derek	Administrative Specialist I		23,412
	Marsh, Daniel	Communication Assistant		36,608
				60,020
Plant Administ		10-7100-5015		
	Dodson, Lacey	Administrative Specialist III		25,268
	Finney, Charles	Special Assistant		32,861
	Plafcan, Penny	Administrative Specialist III		25,268
	Williams, Kerri	Shipping/Receiving Coordinator		30,663 114,060
				114,000
Building Maint		10-7200-5015		
, , , , , , , , , , , , , , , , , , ,	Labit, Keith	Skilled Trades Supervisor		44,909
Corport		40 7040 5045		
Carpentry	Corrigon Tray	10-7210-5015		20.022
	Garrison, Troy	Skilled Tradesman		29,836
	Johnson, Edgar	Maintenance Coordinator		44,909
	Stohler, Aaron	Journeyman Tradesman		36,582 111,327
				111,327

<u>Department</u>	<u>Name</u>	Account # / Position	<u>%</u>	<u>Salary</u>
Electrical		10-7215-5015		
Electrical	Goodner, Thomas	Electrical Specialist		29,836
	Marlar, Jay	Skilled Trades Supervisor		29,830
	Mariar, Jay	Skilled Trades Supervisor		69,436
				00,400
HVAC Shop		10-7220-5015		
	Meyers, Samuel	HVAC Tech Assistant		25,395
Painting		10-7225-5015		
rainting	Callahan, Mark	Skilled Tradesman		29,251
				20,201
Plumbing		10-7230-5015		
	Bailey, Eric	Maintenance Assistant		33,210
	Wilson, Michael	Equipment Mechanic		30,000
	,			63,210
<u> </u>		10 7000 5045		
Custodial	Drocolov, John	10-7300-5015 Skilled Trades Supervisor		20 712
	Pressley, John Whatley, Mary Ann	Institutional Services Assistant		30,713 22,800
	Whatey, Mary Ann			53,513
				00,010
Grounds		10-7500-5015		
	Almand, Damon	Maintenance Assistant		23,086
	Clark, Ethan	Maintenance Assistant		23,086
	Fantini, Carmen	Maintenance Assistant		24,951
	Merrell, Kelly A	Heavy Equipment Operator		32,384
	Minmier, William	Maintenance Assistant		23,086
	Taylor, Steven	Skilled Trades Supervisor		33,252
	Wallace, Brent	Maintenance Assistant		24,024
				183,869
Total Educat	ional & General			3,067,455
	· · · ·	00 1010 5015		
Athletic Admir		20-1010-5015		20,400
	Disotell, Lynn	Fiscal Support Technician		30,499
Student Hous	ina	20-2000-5015		
	Wright, Lillie	Student Housing Specialist		28,481
				·
Post Office		20-7011-5015		
	Copeland, Kendra	Administrative Specialist I		23,000
	Rodriguez, Margarita	Administrative Specialist I		23,000
	Smith, Lea	Mail Services Coordinator		22,880
				68,880
Health Service	20	20-8011-5015		
	Carter, Jonni	Administrative Specialist II		23,412
				20,412
Bray		20-9011-5015		
	Marsh, Daniel	Advisor		2,000
Total Auxilia	ry			153,272
	ional & General and Auxilia	rv.		3,220,727

Department	Name	Account # / Position	<u>%</u>	Salary
Assessment S	olutions	11-3501-5015		
	Bragg, Lindsay	Administrative Specialist II		4,500
Total Education	onal & General-Designated			4,500
				4,000
Grants: *				
Education Rer	iewal Zones			
	Unfilled	Administrative Specialist II		23,412
Student Suppo	ort Services			
	Rogers, Connie	Administrative Specialist II		24,444
Talent Search				
	Smith, Sandra	Administrative Specialist I		22,800
Upward Bound	 1 I			
	Morris, Peggy	Administrative Specialist II	95	22,807
Upward Bound	_			
	Morris, Peggy	Administrative Specialist II	5	1,200
Total Grants				94,663
*Contracts sub	ject to grant approval.			
	he Restricted Departments ma			
*Contracts also	o subject to grant continuance	e.		
Total Classifi	ed Salaries			\$ 3,319,890