SONY



VPL-FH500L

Versatile Installation Projector







Ultimate Picture Quality in WUXGA Projection Delivering a Dramatic Brightness of 7,000 Lumens

Packing the most advanced projector technologies into a low-profile design, the VPL-FH500L is an excellent choice, delivering a dramatic brightness of 7,000 lumens and ultra high-quality images with WUXGA resolution. The VPL-FH500L offers peace-of-mind operation with a twin-lamp system that provides both a redundant lamp and economical operation. It also delivers amazing installation flexibility and hassle-free maintenance in a stylish design that blends into any decor. This projector has a very wide lens shift range, enabling excellent flexibility when installing the unit and adjusting the image. Lamp and air filter maintenance cycles are synchronized, and are exceptionally long compared to

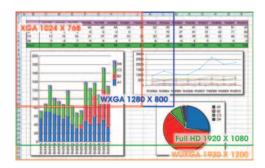


single-lamp and other dual-lamp systems, cutting maintenance time and cost.

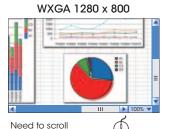
Overall, the VPL-FH500L delivers a low total cost of ownership, and additionally includes eco-friendly features such as long-lasting lamps and low power consumption.

Ultra-high WUXGA Resolution with Full-HD Compatibility

The VPL-FH500 delivers an amazing resolution of WUXGA (1920 \times 1200), which exceeds Full-HD resolution (1920 \times 1080).



The VPL-FH500L allows projection in a wider display range. More information can be displayed on the screen, so the user can see the whole page without scrolling.



during discussion

WUXGA 1920 x 1200



simulated image

Extremely clear and detailed high-quality images are projected, even on a large screen, and native Full-HD images can be projected full screen. The VPL-FH500L is the ultimate tool for projecting images in a range of applications requiring exceptional detail.





WXGA Picture Quality

WUXGA Picture Quality

simulated image Licensed by Tokyo Tower

High Picture Quality

Brilliant Color Performance

By combining a new-generation optical system that uses Sony's BrightEra[™] with Long Lasting Optics technology* and a 3LCD projection system, the VPL-FH500L offers a high brightness of 7,000 lumens.

* BrightEra with Long Lasting Optics is the Sony brand name for a new generation of optical system, which uses a more advanced version of Sony's original BrightEra technology. In addition to adopting LCD panels that have pixels with large aperture ratios and inorganic alignment layers, BrightEra with Long Lasting Optics technology also uses an inorganic layer for polarization plates to greatly enhance reliability.

3LCD Projection Offers Brilliant Color Performance

The VPL-FH500L adopts a 3LCD projection system incorporating three LCD panels. This system enables the projector to present bright and natural images.




simulated image

Twin-lamp System for Peace-of-mind Operation

The VPL-FH500L's twin-lamp system provides both peace-of-mind and economical operation. One lamp can output a total of 7,000 lumens but a second lamp is built in to provide automatic backup should the primary lamp fail. The two lamps are alternately used, achieving a recommended lamp replacement time of up to 8,000 hours, saving maintenance time and cost.





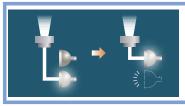


Single-lamp system:

When there's a problem with the lamp, the presentation has to stop.

Dual-lamp system:

When there's a problem with one lamp, brightness is halved and the presentation's impact is diminished.





Twin-lamp system:

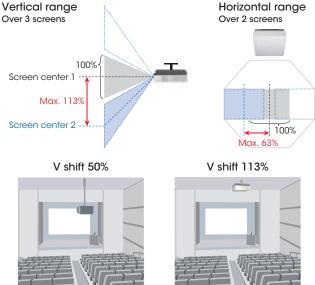
Even when a lamp has a problem, there is no worry to continue the presentation.

What happens if one lamp suddenly fails during an important presentation?

Installation Advantages

Lens Shift Function

The VPL-FH500L has a Lens Shift function which is controlled from the projector control panel or the supplied Remote Commander $^{\rm TM}$ unit. Using this function, the position of the projected image can be moved vertically by -113% to +113% and horizontally by -63% to +63%. Images can be easily adjusted to the desired settings during installation. With this exceptional shift range, the VPL-FH500L can be installed in a way to maximize performance even in the most difficult environments.



Sufficient V shift to ensure broad visibility

chassis, so th


The VPL-FH500L showcases a newly designed low-profile chassis, so the projector appears to blend into the ceiling or wall on which it is mounted. The connector panel is located on the front of the unit so its cables cannot be seen by the audience.

Variety of Optional Lenses Including Sony's Legacy Lenses Various optional zoom lenses are available for the VPL-FH500L,

Various optional zoom lenses are available for the VPL-FH500L, and these can be used for many different applications.

Centered Lens Design

The centered lens provides symmetry for a balanced installation, and makes setup very simple.



Balanced and symmetrical installation

Two Feet Functional Size

"Blend-in" Design

The VPL-FH500L matches well with the typical ceiling tile size and blends into the ceiling.

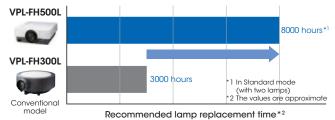


Good TCO and Eco-friendly Design

Long-lasting Lamp

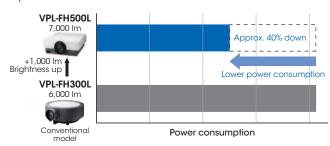
By incorporating newly developed high-performance lamps and advanced lamp-control technology, the VPL-FH500L delivers a recommended lamp replacement time of approximately 8,000 hours.*

* In Standard mode (with two lamps)



Low Power Consumption

The VPL-FH500L offers remarkably low power consumption, allowing users to make significant savings on their electricity expenses.



ECO MODE Key

With a single push of the ECO MODE key on either the projector or the supplied Remote Commander unit, users can select an energy-saving setting from the ECO Mode menu.



ECO MODE key

Lamp and Filter Synchronized Maintenance

When the lamps and air filter are due for replacement, a timely message is displayed on screen. The lamps and air filter are accessible from both sides, so their replacement can be performed without uninstalling the projector. Like the lamps, the replacement filter has an approximate 8,000-hour replacement cycle in Standard mode. This synchronized replacement is achieved even in tough environments by a Quad Filter System Plus*, saving maintenance time and cost.

* The Quad Filter System Plus is composed of four pleated electrostatic filters. This substantial unit is designed to maintain high performance for a long period of time, requiring air filter replacement only when lamp replacement is also required. The unit is included with the replacement








Air filter replacement

Benefits of the Quad Filter System Plus

To keep all internal parts clean, the projector design unifies air intake through just one hole which is equipped with a highreliability filter system.



One-way intake with the Quad Filter System Plus

Approx. 0.6 m² (A4-size Catalogue x 10) 1 2 3 4

The Quad Filter System Plus consists of four very large, thick accordion filters. It ensures exceptional protection from dust and dirt, and is a simple system that is easily maintained for the life of the projector.

Other Features

Picture-by-Picture

With this feature, users can project two different images at the same time, greatly expanding creative possibilities and enabling exciting new applications.

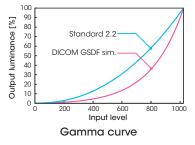


simulated image

DICOM GSDF Simulation*

The VPL-FH500L is equipped with a new gamma mode, called DICOM GSDF Simulation. This is ideal for viewing digital medical imagery for non-diagnostic applications.

- Conforms to GSDF (Grayscale Standard Display Function) medical standards for DICOM (Digital Imaging and Communications in Medicine).
- This function is for training and reference only, and cannot be used for medical diagnosis.









DICOM GSDF simulation

simulated image

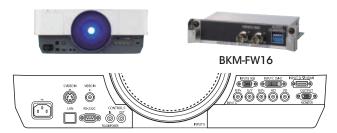
Screen Aspect

When screen and image aspect ratios do not match*, this function fits the projected image to the screen. So, even when images are switched between different aspect signals, the projected image can always fit the screen.

* Using the same aspect ratio between screen and projector is ideal.

Multiple Inputs

The VPL-FH500L is equipped with multiple connectivity inputs, including HDMI™ and DVI-D for digital connectivity with advanced video processing. In addition, with the optional BKM-FW16 HD-SDI Input Adaptor installed, the projector can accept HD-SDI/SDI signals to project high-quality digital video.



360-degree Orientation

The VPL-FH500L can be turned vertically for installation. This flexibility allows the projector to be used in several different ways.



Picture Muting Function via Built-in Mechanical Shutter

The VPL-FH500L can mute the projection of images on screen via a built-in mechanical shutter. This function can be easily operated with just the touch of a button on the supplied Remote Commander unit.

Quiet Noise Operation

Low noise fans designed to produce lower frequency sounds to be less obtrusive

Panel Alignment

This function allows the precise alignment of R/G/B images with a zone-specific adjustment to deliver a sharper and crisper picture.

Closed Captioning

Official teletext broadcasting, developed by the NCI, USA

Security Pack

Security lock (password and mechanical), security bar, panel key lock, and security label

Test Pattern Key

For easy screen adjustment

ID Mode

For individual control of multiple projectors

Freeze Function

Freezes the projected image

Smart APA

Auto pixel alignment

Direct Power On/Off

Direct power control using the circuit breaker on the switch board

High Altitude Mode

For projector operation at high altitude

Network and Control


Controls and monitors projector status Compatible with various control systems








OPTIONAL ACCESSORIES



LMP-F330
Projector Lamp (Replacement filters included)



PK-F500LA1
Projection Lens Adapter



PAM-400 Projector Suspension Support



PK-F500LA2
Projection Lens Adapter



PAM-400EXP Extension Pole for PAM400



BKM-FW16 HD-SDI/SDI Input Adaptor

OPTIONAL LENSES

<Pre><Premium Series>

Projection lens	VPLL-Z4008	VPLL-Z4011	VPLL-Z4015	VPLL-Z4019
Throw ratio	1.08:1	1.38:1 to 2.06:1	2.02:1 to 2.67:1	2.62:1 to 3.36:1
Zoom / Focus	— / Manual	Powered / Powered	Powered / Powered	Powered / Powered
Lens shift	Vertical: Upward 41% to Downward 41% Horizontal: Right 19% to Left 19%	Vertical: Upward 110% to Downword 110% Horizontal: Right 57% to Left 57%	Vertical: Upward 109% to Downward 109% Horizontal: Right 57% to Left 57%	Vertical: Upward 113% to Downward 113% Horizontal: Right 63% to Left 63%
Aperture	f/2.00	f/1.75 to 2.40	f/2.20 to 2.60	f/1.70 to 2.10
Screen size*	40" to 600"	60" to 600"	40" to 600"	40" to 600"
Dimensions	W 5 13/16 x H 5 1/4 x D 9 7/16 in (W 148 x H 133 x D 240 mm)	W 6 3/16 x H 5 29/32 x D 10 7/16 in (W 157 x H 150 x D 265 mm)	W 5 13/16 x H 5 1/4 x D 9 3/32 in (W 148 x H 133 x D 231 mm)	W 5 13/16 x H 5 1/4 x D 8 11/32 in (W 148 x H 133 x D 212 mm)
Weight	5 lb 10 oz / 2.55 kg	8 lb / 3.7 kg	6 lb 10 oz / 3.00 kg	6 lb 12 oz / 3.06 kg
Required projection lens adapter	_	_	_	_

Projection lens	VPLL-Z4025	VPLL-Z4045
Throw ratio	3.30:1 to 6.11:1	6.08:1 to 10.52:1
Zoom / Focus	Powered / Powered	Powered / Powered
Lens shift	Vertical: Upward 113% to Downward 113% Horizontal: Right 63% to Left 63%	Vertical: Upward 113% to Downward 113% Horizontal: Right 63% to Left 63%
Aperture	f/2.20 to 3.10	f/2.20 to 3.60
Screen size*	40" to 600"	60" to 600"
Dimensions	W 5 13/16 x H 5 1/4 x D 9 9/16 in (W 148 x H 133 x D 243 mm)	W 5 13/16 x H 5 1/4 x D 9 1/4 in (W 148 x H 133 x D 235 mm)
Weight	6 lb 3 oz / 2.80 kg	6 lb 10 oz / 3.00 kg
Required projection lens adapter	_	_

<Value Series>

Projection lens VPLL-FM22		VPLL-ZM42	VPLL-ZM102
Throw ratio	0.87:1	1.83:1 to 2.32:1	3.28:1 to 4.83:1
Zoom / Focus	— / Manual	Manual / Manual	Manual / Manual
Lens shift	_	Vertical: Upward 59% to Downward 59% Horizontal: Right 31% to Left 31%	Vertical: Upward 59% to Downward 59% Horizontal: Right 31% to Left 31%
Aperture	f/2.00	f/1.74 to 2.28	f/2.04 to 2.57
Screen size*	40" to 300"	40" to 300"	40" to 300"
Dimensions	W 3 15/32 x H 3 15/32 x D 6 21/32 in (W 88 x H 88 x D 169 mm)	W 3 15/32 x H 3 15/32 x D 6 1/4 in (W 88 x H 88 x D 159 mm)	W 3 15/32 x H 3 15/32 x D 7 25/32 in (W 88 x H 88 x D 198 mm)
Mass	2 lb 2 oz / 0.95 kg	1 lb 7 oz / 0.65 kg	3 lb 5 oz / 1.50 kg
Required projection lens adapter	PK-F500LA2	PK-F500LA2	PK-F500LA2

^{*} Viewable area, measured diagonally.

6

PRESET SIGNAL CHART

Computer Signal

fH [kHz]/	Input connector		
fV [Hz]	RGB*1	DVI-D*2/HDMI*6	
31.5/70	•	_	
37.9/85	•	_	
31.5/70	•	_	
37.9/85	•	_	
31.5/60	•	•	
35.0/67	•	_	
37.9/73	•	_	
37.5/75	•	_	
43.3/85	•	_	
35.2/56	•	_	
37.9/60	•	•	
48.1/72	•	_	
46.9/75	•	_	
53.7/85	•	_	
49.7/75	•	_	
48.4/60	•	•	
56.5/70	•	_	
60.0/75	•	_	
68.7/85	•	_	
64.0/70	•	_	
67.5/75	•	_	
77.5/85	•	_	
61.8/66	•	_	
60.0/60	•	•	
75.0/75	•	_	
64.0/60	•	•	
80.0/75	•	_	
91.1/85	•	_	
65.3/60	•	•	
75.0/60	•	•	
47.8/60	•	•	
45.0/60	•	●*5	
67.5/60	_	●*5	
47.7/60	•	•	
55.9/60	•	•	
65.3/60	•	•	
49.7/60	•	•	
74.0/60	•*4	•*4	
60.0/60	•*4	•*4	
	31.5/70 37.9/85 31.5/70 37.9/85 31.5/60 35.0/67 37.9/85 35.0/67 37.9/75 43.3/85 35.2/56 37.9/60 48.1/72 46.9/75 53.7/85 49.7/75 48.4/60 56.5/70 60.0/75 68.7/85 64.0/70 67.5/75 77.5/85 61.8/66 60.0/60 75.0/75 64.0/60 80.0/75 91.1/85 65.3/60 47.8/60 47.8/60 47.7/60 55.9/60 65.3/60 49.7/60 74.0/60	fV [Hz] RGB¹¹ 31.5/70 37.9/85 31.5/70 37.9/85 31.5/60 35.0/67 35.0/67 37.9/73 37.9/73 37.5/75 43.3/85 35.2/56 37.9/60 48.1/72 46.9/75 53.7/85 49.7/75 48.4/60 56.5/70 60.0/75 68.7/85 64.0/70 67.5/75 77.5/85 61.8/66 60.0/60 75.0/75 57.5/85 64.0/60 80.0/75 91.1/85 65.3/60 47.8/60 47.7/60 55.9/60 65.3/60 74.0/60 14.0/60	

Digital TV Signal

			Input connect	or
Signal	fV [Hz]	RGB/YP _B P _R *3	DVI-D*2/ HDMI*6	HD-SDI/SDI input adaptor BKM-FW16 ⁻⁷
480i	60	•	•	•
576i	50	•	•	•
480p	60	•	•	_
576p	50	•	•	_
1080i	60	•	•	•
1080i	50	•	•	•
1080i	48	_	_	•
720p	60	•	●*5	•
720p	50	•	•	•
1080p	60	_	●*5	_
1080p	50	_	•	_
1080p	24	_	•	•
1080p	30	_	_	•

Analog TV Signal

Signal	fV [Hz]	Input connector	
signal	IV [HZ]	VIDEO/S VIDEO	
NTSC	60	•	
PAL/SECAM	50	•	

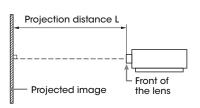
- *1: INPUT A, INPUT B *2: INPUT C
- *3: INPUT A
- *4: Available for VESA Reduced Blanking signals only.
- *5: INPUT C is determined as a computer signal; INPUT D is determined as a digital TV signal.
- *6: INPUT D
- *7: INPUT E
- When a signal other than the signals listed in table is input, the picture may not be displayed properly.
- · An input signal meant for a screen resolution different from that of the panel will not be displayed in its original resolution. Text and lines may be
- Some actual value may differ slightly from the design values given in the table.

INSTALLATION DIAGRAM

Unit: inches (m)

Projection	on image size	Projection distance L				
Diagonal	Width x Height	VPLL-FM22	VPLL-ZM42	VPLL-ZP41	VPLL-ZM102	
80-inch	68 × 42	1.48	125 – 157	169 – 188	221 - 328	
(2.03 m)	(1.72 × 1.08)	(58)	(3.17 – 3.98)	(4.28 – 4.78)	(5.62 - 8.33)	
100-inch	85 × 53	1.87	157 – 196	211 – 236	278 – 412	
(2.54 m)	(2.15 × 1.35)	(74)	(3.98 – 4.99)	(5.37 – 6.00)	(7.07 – 10.46)	
120-inch	102 × 64	2.25	188 – 236	254 – 284	335 – 495	
(3.05 m)	(2.58 × 1.62)	(89)	(4.78 – 6.00)	(6.45 – 7.22)	(8.52 – 12.58)	
150-inch	127 × 79	2.83	236 – 296	319 – 356	421 – 621	
(3.81 m)	(3.23 × 2.02)	(111)	(5.99 – 7.51)	(8.09 – 9.05)	(10.69 – 15.77)	
200-inch	170 × 106	3.79	315 – 395	425 – 477	563 – 830	
(5.08 m)	(4.31 × 2.69)	(149)	(8.01 – 10.03)	(10.80 – 12.11)	(14.31 – 21.09)	

Projection image size		Projection distance L					
Diagonal	Width x Height	VPLL-Z4008	VPLL-Z4011	VPLL-Z4015	VPLL-Z4019	VPLL-Z4025	VPLL-Z4045
80-inch	68 × 42	71	93 – 140	132 – 174	172 – 219	216 – 399	397 – 687
(2.03 m)	(1.72 × 1.08)	(1.80)	(2.36 – 3.56)	(3.36 – 4.42)	(4.36 – 5.57)	(5.48 – 10.14)	(10.09 – 17.46)
100-inch	85 × 53	89	117 – 176	166 – 219	216 – 275	271 – 500	498 – 861
(2.54 m)	(2.15 × 1.35)	(2.27)	(2.96 – 4.47)	(4.22 – 5.55)	(5.48 – 6.99)	(6.88 – 12.71)	(12.66 – 21.88)
120-inch	102 × 64	108	141 – 211	200 – 263	260 – 331	326 - 602	600 – 1035
(3.05 m)	(2.58 × 1.62)	(2.74)	(3.57 – 5.38)	(5.09 – 6.68)	(6.60 – 8.41)	(8.29 - 15.28)	(15.23 – 26.30)
150-inch	127 × 79	135	177 – 265	251 – 330	326 – 415	409 – 754	752 – 1296
(3.81 m)	(3.23 × 2.02)	(3.44)	(4.48 – 6.74)	(6.38 – 8.38)	(8.29 – 10.55)	(10.40 – 19.14)	(19.10 – 32.93)
200-inch	170 × 106	182	236 – 354	337 – 441	437 – 555	548 – 1007	1005 – 1732
(5.08 m)	(4.31 × 2.69)	(4.61)	(6.00 – 9.01)	(8.55 – 11.20)	(11.09 – 14.10)	(13.92 – 25.57)	(25.53 – 43.99)



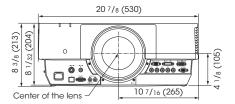
SPECIFICATIONS

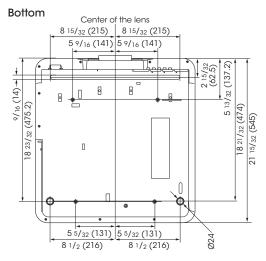
		VPL-FH500L
Display system		3 LCD system
Display device	Size of effective display area	0.95" (24.1 mm) x 3, BrightEra, Aspect ratio: 16:10
	Number of pixels	6,912,000 (1920 x 1200 x 3) pixels
Projection lens	Zoom	Powered / Manual (Depends on lens)
,	Focus	Powered / Manual (Depends on lens)
	Lens shift	Powered
Light source		High-pressure mercury lamp 330 W type (Twin lamp system)
	np replacement time*1	6000 H (Lamp mode: High), 8000 H (Lamp mode: Standard) *2
Filter replacement	<u> </u>	Same time as the lamp replacement
Screen size	·	40" to 600" (1.02 m to 15.24 m) (Depends on lens)
Light output		7000 lm (Lamp mode: High)*3, 5600 lm (Lamp mode: Standard)*3
Color light output		7000 lm (Lamp mode: High)*3, 5600 lm (Lamp mode: Standard)*3
Contrast ratio (full)	white / full black)*4	2500:1
Displayable	Horizontal	14 kHz to 93 kHz
scanning frequency		47 Hz to 93 Hz
Display resolution	Computer signal input	Maximum display resolution: 1920 x 1200 dots*5
		Panel display resolution: 1920 x 1200 dots
	Video signal input	NTSC, PAL, SECAM, 480/60i, 576/50i, 480/60p, 576/50p, 720/60p, 720/50p, 1080/60i, 1080/50i, 1080/60p, 1080/50p, 1080/48i*6, 1080/24p, 1080/30p*6
Color system		NTSC3.58, PAL, SECAM, NTSC4.43, PAL-M, PAL-N, PAL60
Keystone correction	1	Vertical: Max. +/- 5 degrees
OSD language		20-languages (English, Dutch, French, Italian, German, Spanish, Portuguese, Turkish, Polish, Russian, Swedish, Norwegian, Japanese, Simplified Chinese, Traditional Chinese, Korean, Thai, Vietnamese, Arabic, Farsi)
Computer and	INPUT A	RGB / Y PB PR input connector: 5BNC (female)
video signal	INPUT B	RGB input connector: Mini D-sub 15-pin (female)
input/output	INPUT C	DVI-D input connector: DVI-D 24-pin (Single link), supported HDCP
	INPUT D	HDMI input connector: Digital RGB/Y PB PR
	INPUT E	Optional adaptor slot (For HD-SDI/SDI Input Adaptor "BKM-FW16")
	S VIDEO IN	S video input connector: Mini DIN 4-pin
	VIDEO IN	Video input connector: BNC
	OUTPUT	Monitor output connector*7: Mini D-sub 15-pin (female)
Control signal inpu	l/output	RS-232C connector: D-sub 9-pin (female) LAN connector: RJ45, 10BASE-T/100BASE-TX Control S input connector: Stereo mini jack, Plug in power DC 5 V Control S output connector: Stereo mini jack
Operating temperat	ture (Operating humidity)	32°F to 104°F / 0°C to 40°C (35% to 85%; no condensation)
Storage temperatur	e (Storage humidity)	-4°F to +140°F / -20°C to +60°C (10% to 90%)
Power requirements	3	AC 100 V to 240 V, 4.9 A to 2.0 A, 50/60 Hz
Power	AC 100 V to 120 V	490 W
consumption	AC 220 V to 240 V	460 W
Standby mode	AC 100 V to 120 V	11 W (Standby mode: Standard) / 0.1 W (Standby mode: Low)
power consumption	AC 220 V to 240 V	10 W (Standby mode: Standard) / 0.2 W (Standby mode: Low)
Heat dissipation	AC 100 V to 120 V	1672 BTU
	AC 220 V to 240 V	1569 BTU
Outside dimensions	3	$ \begin{array}{l} W~20~7/8~x~H~8~3/8~x~D~21~15/32~in~(W~530~x~H~213~x~D~545~mm) \\ W~20~7/8~x~H~8~1/32~x~D~21~15/32~in~(W~530~x~H~204~x~D~545~mm) \\ (without protrusions) \end{array} $
Weight		44 lb 1 oz / 20 kg
Supplied accessories		RM-PJ19 Remote Commander (1), Size AA (R6) batteries (2), AC Power Cord (1), Cable ties (2), Cable tie holder for HDMI (1), Lens installation screws (4), Lens gap cover (1), Quick Reference Manual (1), Security Label (1), Operating Instructions (1)

^{*1} The figures are the expected maintenance time and not guaranteed. They will depend on the environment or how the projector is used. *2 With two lamp sequential use. *3 When attaching the VPLL-ZP41. *4 The value is average. *5 Available for VESA Reduced Blanking signal. *6 Available via BKM-FW16. *7 From INPUT A and INPUT B.

DIMENSIONS

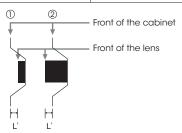
Front Unit: inches (mm)





The distance L' is between the front of the lens (center) and the front of the cabinet

	Un	it: inches (mm)
Lens	Ľ	Туре
VPLL-FM22	1 7/32 (30.9)	1
VPLL-ZM42	1 19/32 (40.1)	1
VPLL-ZP41	11/32 (9.1)	2
VPLL-ZM102	1/8 (3.0)	1
VPLL-Z4008	2 9/32 (57.8)	2
VPLL-Z4011	3 (75.5)	2
VPLL-Z4015	1 7/8 (47.8)	2
VPLL-Z4019	1 1/16 (26.7)	2
VPLL-Z4025	2 3/16 (55.4)	2
VPLL-Z4045	2 3/32 (53.0)	2



©2014 Sony Corporation. All rights reserved. Reproduction in whole or in part without written permission is prohibited. Features and specifications are subject to change without notice. The values for mass and dimension are approximate. "SONY" and "make.believe", "BrightEra" and "Remote Commander" are trademarks of Sony Corporation. Trademark PJLink is a trademark applied for trademark rights in Japan,

All other trademarks are the property of their respective owners.

the United States of America and other countries and areas. The terms HDMI and HDMI High-Definition Multimedia Interface, and the HDMI Logo are trademarks or registered trademarks of HDMI Licensing LLC in the United States and other countries.