

INDUSTRIAL BRUSHES & FLEX-HONE® TOOLS
PRODUCT CATALOG



BRUSH RESEARCH MANUFACTURING CO., INC.


Brush Research Manufacturing has a long history of solving difficult finishing problems with brushing technology. Established in 1958, our tradition of research, innovation and manufacturing excellence has helped solve problems in the sophisticated environments of nuclear energy, aerospace and computer technology as well as industrial applications.

BRM has long been a leader in the art and science of abrasive surface finishing culminating in the patented Flex-Hone® Tool. **BRM** was one of the first companies to advocate the critical need for finer surface finishes to optimize machine performance.

Today **BRM** remains at the forefront of abrasive finishing technology. Our commitment to the advancement of surface finishing remains as strong as ever and we are constantly experimenting with new materials and applications.


As a full line manufacturer of power brushes, twisted in wire brushes and the Flex-Hone® Tool we stand ready to assist you in finding the best solution to your finishing needs.

Our extensive network of both domestic and foreign stocking distributors and our trained staff of customer service specialists assures you of instant access to world wide solutions tailored to your individual needs.




CATALOG No.19

	How to Order	2
>	Safety Section	3
>	Engineering Guide	4
>	Technical Booklets	5
>	Flex-Hone® Tools	6
>	Abrasive Nylon Brushes	14
>	Automotive and Diesel Brushes	20
>	Power Brushes	28
>	Miniature Brushes	42
>	Twisted-in-Wire Brushes	43
>	Strip Brushes	47
•	Scratch and Maintenance Brushes	49









BRUSH RESEARCH MANUFACTURING CO., INC.

4642 East Floral Drive, Los Angeles, California 90022 • Ph: 323.261.2193 • Fx: 323.268.6587 E-Mail sales@brushresearch.com • www.brushresearch.com • www.flex-hone.com



► Flex-Hone® Tools

The Flex-Hone® tool is always used in an oversized condition. Our sizes are listed by the nominal bore in which the hone is intended to be used.

Example:

GBD-4" 120 S/C - GBD=style, 4"=Diameter, 120=Grit Size, S/C=Silicon Carbide Abrasive

The Flex-Hone® Tool is not available for export.

The Flex-Hone® Tool is patented and the trademark is registered in all major trading countries of the world.

Display Packaged Items

As some of the items shown on the Display Pages are shown elsewhere please specify Display Package.

Power Brushes

Order by Catalog Number and Specify Wire Size and Arbor Hole, for example:

BTS-6 .014 1/2" AH add "S" for stainless steel: BTS-6S .014SS 1/2" AH

Terminology

If an arbor, keyway or threaded nut other than those shown is required, please contact factory for availability.

Twisted-in Wire Brushes

Order by Catalog Number and if required please specify stem type, i.e., cut end, ring handle, pipe nipple, wood handle, for example:

For plastic handle 85-N-500WH 85-N-500RH For ring handle

Specials


Any item which is not shown in the Catalog will be considered a Special Order item. To order such an

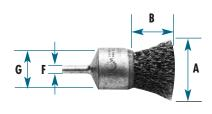
- 1. Describe item fully
- 2. Furnish complete, detailed specifications.
- 3. Send sample or blueprint.

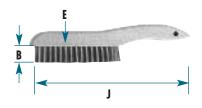
Please see our Price List for Terms and Conditions of Sale.

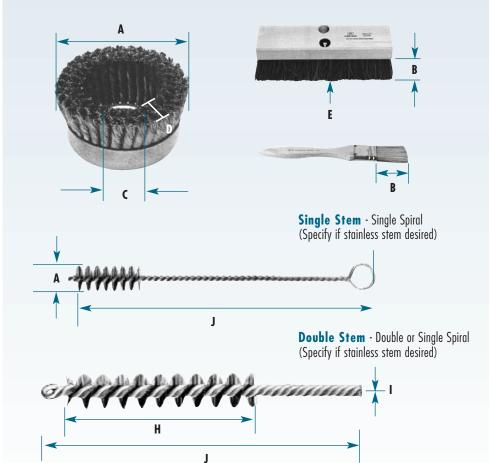
A. Outside Brush Diameter

- B. Trim Length
- C. Arbor Hole
- **D.** Face Width
- E. Number of Rows
- F. Shank Diameter
- G. Cup Diameter
- H. Brush Part Length
- I. Stem Diameter
- J. Overall Length









► Power Brush Safety Requirements

Warning - In normal power brushing operations, the material being removed, such as burrs, scale, dirt, weld slag, or other residue, will fly off the brush with considerable force along with brush filaments which break off due to fatigue.

<u>The potential for serious injury exists</u> for both the brush operator and others in the work area (possible 50 or more feet from the brush). To protect against this hazard, <u>wear safety goggles or full face shields worn over safety glasses with side shields, along with protective clothing.</u>

You must follow all operator and safety instructions, as well as all common safety practices which reduce the likelihood of physical injury, or reduce its severity.

Summary-Power Brush Safety Requirements

Safety Goggles - Safety goggles or full face shields worn over safety glasses with side shields <u>must be</u> worn by ALL operators and others in the area of power brush operations. Comply with the requirements of ANS Z87.1-1979 "Occupational Eye and Face Protection."

Guards - Keep all machine guards in place.

Speeds - Observe all speed restrictions indicated on brushes, containers, labels, or printed in pertinent literature. "MSFS" means Maximum Safe Free Speed (RPM) - spinning free with no work applied. For reasons of safety "MSFS" should not be exceeded under any circumstances.

Safety Standard - Comply with the Safety
Standards of the Industrial Division of the American
Brush Manufactures Association and the American
National Standards Institute ANSI B165.1 - 1985 Safety Requirements - Power Brushes and ANSI B165.2
- 1982 "Safety Requirements - Power Brushes - Wood,
Plastic, or Composition Hubs."

Protective Equipment - Appropriate protective clothing and equipment must be used where there is a possibility of injury that can be prevented by such clothing or equipment.

Warning! Failure to observe safety precautions may result in injury.

Brush Usage Recommendations

Pressure - Avoid excessive pressure when using a power brush. Excessive pressure causes over-bending of the filaments and heat build up resulting in filament breakage, rapid dulling, and reduced brush life. Instead of greater pressure on a brush, it is suggested that you

try: 1) a brush with a more aggressive cutting action (increased wire size decrease filament length, change to a different brush type, i.e., knot type instead of crimped wire type), or 2) higher speed (increased R.P.M., increased brush diameter.)

Important Note: Never exceed the recommended Maximum Safe Free Speed R.P.M. (MSFS) rating of the brush.

Brushing Problems - Do Not Allow Unsafe
Conditions To Continue. Occasionally, due to worn
bearings, a bent spindle, an unusual application,
operator abuse, or inappropriate use, a brush may fail.
A brush which is not received in acceptable condition for
trouble-free operation may also fail. Do not use or
continue to use a failed brush or one which is
functioning improperly (i.e., throwing filaments, out-ofbalance etc.) as this increases the possibility for further
brush failure and hazard of injury. The cause of the
failure should be evaluated and corrected.

This information is based on the collective experience of the ABMA Industrial Division members and provided solely as a public service for the guidance of the users of the members' products. These recommendations are not necessarily complete with respect to any particular application and common sense safety considerations should be adhered to generally. Any applicable federal, state, local law or regulation, must be strictly adhered to, and is controlling over any recommendation contained herein.

Safety Instructions: Flex-Hone® and Twisted-In-Wire Brushes

The Flex-Hones and Twisted-In-Wire brushes, used under power, shall be securely held in a collet, chuck or similar holding device.

The operator shall secure the unit being honed or brushed and position all guards before starting the tool. The arrangement of the workplace shall ensure rotation of the brush on the true centerline to avoid deflection that may instantly multiply to destructive bending.

The shank of a Twisted-In-Wire brush and/or Flex-Hone®, because of its basic construction, is not inherently as strong as the shank on most other brushes.

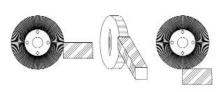
Therefore, it is even more important that the tool length be no longer than necessary to perform the work, and that other conditions of use avoid load applications and speed of rotation that will cause the shank to deflect, and therefore bend, instantly resulting in total destruction of the brush and creating an unsafe condition for the operator.

Safety First:

Failure to observe any requirements shown in the safety section will create safety hazards and can cause injury.

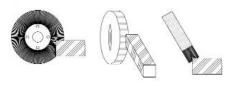
Correct

Tips doing the work



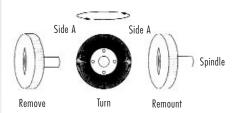
Incorrect


Excessive pressure can cause wire breakage



Self-Sharpening

When using wire wheel brushes, periodically reverse the direction of rotation to take advantage of the self-sharpening action that will result. This may be accomplished by removing the brush from the spindle and turning it side for side, and remounting securely.





► Horsepower Required To **Drive Brushes**

Four Common Factors Governing the **Horsepower Necessary to Drive** a Power Brush

- 1. Brushing pressure required.
- 2. Resistance between work surface and brush (trim length).
 3. Speed of the brush.
- 4. Brush face width.

Horsepower Approximation Guide

(Based upon the medium brushing action for 1" brush face)

Brush Dia.	Motor Size	RPM
4"	1/4 H.P.	3450
6" 8"	1/2 H.P.	3450
8"	³ /4 H.P.	3450
10"	Í H.P.	1750
12"	1 H.P.	1750
15"	1 ¹ / ₂ H.P.	1750

Wider face brushes require additional horsepower dependent upon the relative brush load. Long trim brushes can usually be operated with less horsepower than short trim brushes.

► Recommended Surface Speeds for **Brushing Applications**

Application	Surface Ft./Minute
Removing Burrs Removing Scale	5,500 to 7,500 7,500 to 10,000
Cleaning Welds	7,200 to 9,400
Edging Blending Cleaning (dry)	4,700 to 7,500 4,000 to 5,000
Cleaning (wet) Surface Polishing	1,900 to 4,000 6,400 to 8,000
Surface Buffing	8,000 to 10,000

► Brushing Action

There are many variables in Power Brushing conditions. In many cases, one or more Power Brushes may accomplish the same results; however, if one brush does not accomplish the desired results, follow the suggestions below:

Desired Change in Results

Suggested Change in Brush

Faster Action

Run brush faster Use heavier wire or filament Use brush with shorter trim length Use larger diameter brush

Finer Finish

Use finer wire or filament Try tampico or abrasive nylon filament brush

Reach Irregular Surface Area

Use Brush with longer trim length for greater flexibility

Longer Life

Use finer wire and longer trim

Remove Burr Instead Of Roughing or **Preening It**

Increase brush speed Use brush with shorter trim Check brushing pressure to determine if tips are cutting not wiping.

Note: The speed at which the brush rotates is an extremely important factor. (See Table of Surface Speeds).


Portable Tools

The maximum recommended diameter brush to use with electric or air portable tools is 6".

Table of Surface Speeds (Peripheral Speed in Ft./Min.)


RPM	1" Dia.	2" Dia.	3" Dia.	4" Dia.	6" Dia.	7" Dia.	8" Dia.	10"Dia.	12"Dia.	14"Dia.	15"Dia.
900	236	471	707	942	1414	1649	1885	2356	2827	3299	3534
1150	301	602	903	1204	1806	2107	2409	3011	3613	4215	4516
1200	314	628	942	1257	1885	2199	2513	3142	3770	4398	4712
1500	393	785	1178	1571	2356	2749	3142	3927	4712	5498	5891
1750	458	916	1374	1833	2749	3207	3665	4582	5498	6414	6872
2000	524	1047	1571	2094	3142	3665	4189	5236	6283	7330	7854
2400	628	1257	1885	2513	3770	4398	5027	6283	7540	8796	9425
2800	733	1466	2199	2932	4398	5131	5864	7330	8796	10263	10996
3000	785	1571	2356	3142	4712	5498	6283	7854	9425	10996	11781
3200	838	1676	2513	3351	5027	5864	6702	8378	10053	11729	12566
3400	890	1780	2670	3560	5341	6231	7121	8901	10681	12462	13352
3750	982	1964	2945	3927	5891	6872	7854	9818	11781	13745	
4000	1047	2094	3142	4189	6283	7330	8378	10472	12566		
4500	1178	2536	3534	4712	7069	8247	9425	11781	14137		
5000	1309	2618	3927	5236	7854	9163	10472	13090			
5400	1414	2827	4241	5655	8482	9896	11310				
6000	1571	3142	4712	6283	9425	10996	12566				

► The Following Booklets Are Available On Requests At No charge



"The Use of Industrial Brushes"

The most informative literature available on the use of industrial brushes for deburring, edge blending, edge radiusing, oxide or scale removal, weld cleaning, surface finishing, polishing or roughening.




"A Study of Cylinder-Wall Micro-Structure"

An extensive study using a Scanning Electron Microscope to examine and compare the results of cylinder honing using rigid hones versus the Flex-Hone® Tool. Truly an expóse of what the honed cylinder wall surface should and should not look like. Three different studies are presented USA, UK and France for comparison.



Brush Research's "Gold Booklet"

Our first booklet on some common practices in Cylinder Boring, Honing and Wall Finishing. An educational comparison of various rigid honed and Flex-Honed cylinder wall surfaces.



"The Necessity Of A Plateaued Cylinder Wall Finish"

A detailed presentation of several test run engines with performance results of lower blow-by, increased compression, less ring and cylinder wall wear with the Flex-Hone Process.





17429KUKE*

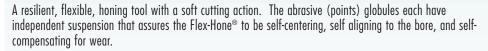
The Flex-Hone® Tool is protected by USA Patent Numbers 3384915, 3871139, 5211725, 5353553 US & Foreign Patents Allowed or Pending

► For Any Type And Size of Cylinder

The Flex-Hone® Process (Super finishing) produces a controlled surface condition unobtainable by any other method. It involves finish, geometry and metallurgical structure. A high percentage plateau free of cut, torn and folded metal.








Specifically, it is a low-temperature abrading process that exposes the undisturbed base metal structure to produce a long wearing surface. It is a method of developing a surface on a metal part which is optically smooth and metallurgically free of any fragmented, amorphous or smeared metal from previous operations. It is accomplished at a low pressure where the "stones" float.

See and read the various booklets of actual tests covering almost every situation that will ensure a superior performance in situations depending on surface finish.

The particular type of Flex-Hone® crosshatch is extremely efficient in providing a multiplicity of oil grooves or valleys for oil retention as opposed to the often undirectional or uneven valleys common to the conventional type rigid hone.

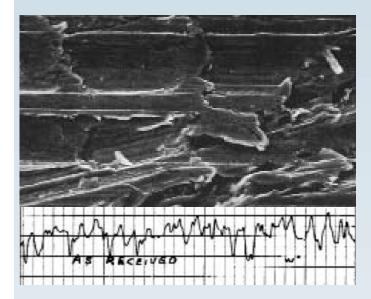
A crosshatch that usually remains as the cylinder wall has been wear-reduced by the Flex-Hone®.





A: As received, rigid honed by factory rework section.

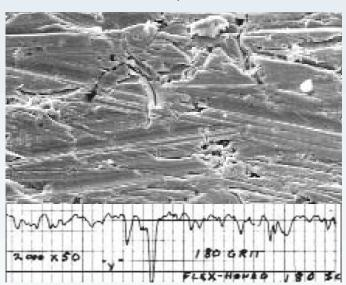
"W" photo at 1000x. Cross-hatch has majority of cut in one direction. Smeared, torn, jagged and folded metal on surface. Smeared metal loosely attached to surface. Very peaky profile of finish. 40 to 50u" (1.02 to 1.27um) finish. Cylinder #B-1.



B: After Flex-Hone®.

180 grit silicon carbide, "Y" photo at 1000x. Uniform cross-hatch pattern. Clean open appearance with smeared, folded and torn metal removed. Excellent semi-plateaued profile. Small dust particles visible on surface in "Y" photo.

20 to 25U" (.51 to .63 um) finish. Cylinder #B-1.




If Your Specifications Call For:


Developing a surface plateau of over 60%, Producing an oil holding cross-hatch pattern, Reducing Ra, Rpk and Rvk values, Increased bearing area ...

If You Want benefits of:

Lowered oil consumption, Less blow-by, Less friction, Improved sealing surface ...

Then Flex-Hone® it!







- Air Compressors
- Hydraulic Ram Cylinders
- Hydraulic Valve Bodies & Valve Guides
- Hydraulic Motor Bodies
- Pneumatic Cylinders
- Surface finishing of Boiler Components
- Compressed Air Tool Bodies
- Brake Cylinders (Wheel)
- Clutch and Brake Master Cylinders
- Finishing of Stainless Steel Tubing
- Brake Rotors
- Engine Cylinders and Block Liners

The Flex-Hone® tool is always used in an oversized condition. Our sizes are listed by the nominal bore in which the hone is intended to be used.

► Abrasive Options

					Grit	Sizes					
Abrasive Types	20	40	60	80	120	180	240	320	400	600	800
SC=Silicon Carbide	Χ	χ	χ	Χ		STAN	IDARD		χ	χ	Χ
AO=Aluminum Oxide	Χ	χ	χ	Χ	χ	χ	χ	χ	χ	χ	Χ
BC=Boron Carbide	Χ	χ	χ	Χ	χ	χ	χ	χ	χ	χ	χ
WC=Tungsten Carbide											
(either 100% or 50/50)	Χ	χ	χ	Χ	χ	χ	χ	χ			
Z Grain - Alumina Zirconia											
No.1525 (25% Zirconia/75% Alumina)			χ	Χ	χ	χ	χ				
Z Grain - Alumina Zirconia											
No.1549 (40% Zirconia/60% Alumina)					χ	χ	χ	χ			
Levigated Alumina	Available in extra fine grit only										



\blacktriangleright Brake Cylinders, Hydraulics, Valve Guides $4mm \cdot {}^3/16''$ are 6'' OAL

4mm - 3/16" are 6" OAL Balance 8" OAL Order by bore size

Catalog Nu	mber	Catalog Nu	ımber	Catalog 1	lumber
BC 4mm	(.157")	BC 1/2"	(12.7 mm)	BC 1 3/4"	(45 mm)
BC 4.5mm	(.177")	BC 14mm	(.552")	BC 1 7/8"	(48 mm)
BC 3/16"	(4.75mm)	BC 5/8"	(16 mm)	BC 2"	(51 mm)
BC 5mm	(.197")	BC 18mm	(.709")	BC 2 1/8"	(54 mm)
BC 5.5mm	(.217")	BC 3/4"	(19 mm)	BC 2 1/4"	(57 mm)
BC 6mm	(.234")	BC 20mm	(.787")	BC 2 3/8"	(60 mm)
BC 6.4mm	(.250")	BC 7/8"	(22 mm)	BC 2 1/2"	(64 mm)
BC 7mm	(.276")	BC 15/16"	(23.8 mm)	BC 2 5/8"	(67 mm)
BC 8mm	(.315")	BC 1"	(25.4 mm)	BC 2 3/4"	(70 mm)
BC 9mm	(.354")	BC 1 1/8"	(29 mm)	BC 2 7/8"	(73 mm)
BC 9.5mm	(.375")	BC 1 1/4"	(31.8 mm)	BC 3"	(76 mm)
BC 10mm	(.394")	BC 1 3/8"	(35 mm)		
BC 11mm	(.433")	BC 1 1/2"	(38 mm)		
BC 12mm	(.472")	BC 1 5/8"	(41 mm)		



Disc Brakes

5" OAL

Order by bore size

Catalog Number		Catalog Number
DBC 1 1/2" DBC 1 3/4" DBC 2 1/8"	(38 mm) (45 mm) (54 mm)	DBC 2 1/2" (64 mm) DBC 2 3/4" (70 mm) DBC 3 1/8" (79 mm)

► Block Cylinders

Standard duty Flex-Hones®

 $(13 \, 1/2^{\prime\prime} \, OAL)$

Order by bore size

Catalog Number

GB 3 1/4"	(83 mm)
GB 3 1/2"	
GB 3 3/4"	(95 mm)
GB 4 1/8"	(105 mm)
GB 4 5/8"	(118 mm)

► Block Cylinders or Liners Heavy-duty Flex Hones® 3 thru 4 1/2" dia. are 13 1/2" OAL Bal. 17 1/2" OAL

Order by bore size

Catalog Number	er	For Bore Sizes
GBD 3"	(76mm)	3" to 2 3/4"
GBD 3 1/4"	(83mm)	$3^{1}/4''$ to $3''$
GBD 3 1/2"	(89mm)	$3^{1}/2''$ to $3^{1}/4''$
GBD 3 3/4"	(95mm)	$3^{3}/4^{\prime\prime}$ to $3^{1}/2^{\prime\prime}$
GBD 4"	(101mm)	$4''$ to $3^{3}/4''$
GBD 4 1/4"	(108mm)	4 1/4" to 4"
GBD 4 1/2"	(114 mm)	$4^{1}/2''$ to $4^{1}/4''$
GBD 5"	(127 mm)	$5''$ to $4^{1}/2''$
GBD 5 1/2"	(140 mm)	5 1/2" to 5"
GBD 6"	(152mm)	6" to 5 1/2"
GBD 6 1/2"	(165mm)	6 1/2" to 6"
GRD 7"	(178 mm)	7" to 61/2"

 $7^{1/2}''$ to 7''

8'' to $7^{-1}/2''$

Flex-Hone® Brake Cylinder Kits

GBD 7 1/2"

GBD 8"

■ For Japanese and European Cars

BC Kit A (18, 22, 29 mm) 320 Aluminum Oxide BC Kit B (25, 29, 35 mm) 320 Aluminum Oxide BC Kit C (41, 51, 60 mm) 240 Silicon Carbide

■ For Compact, Medium and Large Cars BC Kit D (18, 20, 22, 25, 29 mm)

180 Silicon Carbide BC Kit (22, 29, 35 mm) 120, 180, 240 Silicon Carbide

Flex-Hone® Disc Brake Caliper Kit

■ For Japanese and European Cars and Light Trucks

(190mm)

(203mm)

DBC Kit E (38, 45, 54, 64 mm) 320 Silicon Carbide 180 Silicon Carbide DBC Kit (45, 54, 64, 70, 79 mm)

■ Valve Guide Kits-Transmission Bodies

240 Silicon Carbide VGF Kit (6.4, 7, 8, 9, 9.5, 10, 11 mm)


* Kit has a savings of 10% over individual purchases.










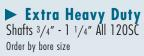







► Heavy Duty Hex Shaft 34" OAL Order by bore size

Catalog Number	3" Core (1/2" Hex Shaft)	Catalog Nu	mber	5" (Core (5/8"	Hex-Shaft)
GBDH 8" (203 mm)		GBD 12 1/2"				
GBD 8 1/2" (216 mm)		GBD 13"				
GBD 9" (228 mm)		GBD 13 1/2"				
GBD 9 1/2" (241 mm)		GBD 14"	(355 mm)			
GBD 10" (254 mm)						
	4" Core (1/2" Hex Shaft)			6" (Core (5/8"	Hex-Shaft)
GBD 10 ¹ /2" (267 mm)		GBD 15"	(381 mm)			
GBD 11" (280 mm)		GBD 16"	(406 mm)			
GBD 11 1/2" (292 mm)						
GBD 12" (305 mm)				8" (Core (5/8"	Hex-Shaft)
		GBD 17"	(432 mm)			
		GBD 18"				
		10 עעט	(437)			





Catalog Number	Drum Dia.	Section	Number of Sections on Drum	Shaft Dia.
GBDX 19" (483 mm)	11 1/2"	A	22	3/4"
GBDX 20" (508 mm)	11 ¹ /2"		22	3/4"
GBDX 21" (533 mm)	11 1/2"	B C	22	3/4"
GBDX 22" (559 mm)	11 1/2"	D	22	3/4" 3/4" 3/4" 3/4"
GBDX 23" (584 mm)	15 1/2"	А	29	3/4"
GBDX 24" (610 mm)	15 ¹ /2"	В	29	3'/4"
GBDX 25" (635 mm)	15 ¹ /2"	C	29	3/4"
GBDX 26" (660 mm)	15 1/2"	D	29	3/4" 3/4" 3/4" 3/4"
GBDX 27" (686 mm)	19 1/2"	A	36	1"
GBDX 28" (711 mm)	19 1/2"	В	36	1"
GBDX 29" (737 mm)	19 ¹ /2"	C D	36	1"
GBDX 30" (762 mm)	19 1/2"	D	36	1"
GBDX 31" (787 mm)	19 1/2"	E	36	1"
GBDX 32" (813 mm)	24 1/2"	A	44	1 1/4"
GBDX 33" (838 mm)	24 1/2"	В	44	1 1/4"
GBDX 34" (864 mm)	24 ¹ /2"	C	44	1 ¹ /4"
GBDX 35" (889 mm)	24 ¹ /2"	D	44	1 ¹ /4"
GBDX 36" (914 mm)	24 ¹/2"	E	44	1 1/4"

GBDX Replacement Sections Available For Above GBDX Flex-Hone® Tools

Catalog Number		Grit Size	Overall Trim
GBDX-A	Section	120SC	4 1/8" (105 mm)
GBDX-B	Section	120SC	4 5/8" (118 mm)
GBDX-C	Section	120SC	5 1/4" (133 mm)
GBDX-D	Section	120SC	5 3/4" (146 mm)
GBDX-E	Section	120SC	6 3/8" (162 mm)

► Flex-Hone® for Rotors

Flex-Hone® for Rotors utilizes the patented Flex-Hone® technology to produce the ideal surface finish on automotive and motorcycle disc brake rotors, automotive fly wheels and clutch plates. U.S. Patent No.'s. 5,353,553 and 5,211,725

More rotors per hone than abrasive pads

- Lowers Harmonic vibrations
- Produces a non-directional pattern
- Ideal for new and re-turned rotors and flywheels

Catalog Number	Item	Grit
RMFH60Z25	Flex-Hone® for Rotors	Coarse
RMFH120Z25	Flex-Hone® for Rotors	Medium
RMFH240Z25	Flex-Hone® for Rotors	Fine

► Flex-Hone® Tool Information: Color Code

Stem Marking	Type of Abrasiv	ve
No Color	Silicon Carbide	(SC)
Black	Aluminum Oxide	(AO)
Gold	Boron Carbide	(BC)
Tan	Tungsten Carbide	(WC)
Red	Zirconia Alumina	(Z-Grain #1525)
White	Zirconia Alumina	(Z-Grain #1549)

Order by actual cylinder I.D. All Flex-Hones are produced oversized.


End Marking	Grit Size	
Brown	20	
Purple	40	
Gray	60	
Orange	80	
Silver (no Color)	120	
Cardinal Red	180	
Navy Blue	240	
White	320	
Yellow	400	
Pink	600	
Light Blue	800	
Green	Levigated Alumina available	
	in extra fine grit only	

► Instructions For Use

The Flex-Hone® Tool should be rotating upon entry and removal from cylinder. RPM from 1200 to 60 depending on diameter. Stroke from 30 to 200 per minute depending upon RPM. Average 350-500 RPM at 60-120 strokes. Final stroking may be accelerated to develop 45° cross hatch. OEM high production needs experimentation with different mineral or water-soluble honing oils for optimum results. For convenience use a 10-30 wt. motor oil or our Flex-Hone® Oil. Wash cylinders, preferably with water, brush and detergent, then dry and oil. Experiment honing time from 10 to 45 seconds just sufficient to develop Plateaued finish free from cut, torn and folded metal. Do Not Over-hone. Ask for Honing Booklets available at no charge.









► Shotgun Flex-Hone® Tools

Gage	Barre 180SC	Hones 800AO	Chamber Hone 800AO	Forcing (Cone Hones 800SC
10 Ga	00607	00608	00611	10030	00030
12 Ga	00048	00049	00054	02985	02986
16 Ga	00050	00051	00055	05611	05612
20 Ga	00052	00053	00056	05613	05614
.410	00609	00610	00612		
	All Barrel Flex-Hones of stem wire is covered of shrink tube coating to Medium and fine grits gage (180SC/800AC)	with a protective protect the barrel. are offered for each	All Chamber Flex-Hones are 12"OAL. The stem wire is covered with a protective shrink tube coating to protect the barrel. All chamber Flex-Hones are fine grit, 800AO for the ultimate finish.	All Forcing Cone I 1-5/8" abrasive Medium and fine gage (180SC/80	Flex-Hones have a part and are 10″OAL. grits are offered in each OOSC)

Shotgun Handled Chamber Brush 12Ga - 06629 20Ga - 06630

Gas Ring Brush 06631

► Revolver/Rifle/Pistol Flex-Hone® Tools ► Auto-Pistol Flex-Hone® Tools

	Revolver Flex-	Cylinders Hones
	400SC	800SC
.357 MAG/.38	00899	00900
.41 MAG	00901	00902
.44 MAG	00903	00904
.45 ACP	00905	00906
.45 COLT	00907	00908

All Revolver Cylinder Flex-Hones have a 1 $5/8^{\prime\prime}$ abrasive part and are $3^{\prime\prime}$ OAL.

Universal Bolt Brush - 06627

	400SC	800SC
1911 Main Spring Housing 4" OAL	00909	00910
1911 Slide Lug Area 8" OAL		BC18M800
S&W, Beretta, SIG Internal Slide		BC12800

► Rifle Chamber Flex-Hone® Tools

.223 Remington	400SC	06262
.357 MAG/.38	800SC	03309
.44 MAG	800SC	03310
.45 COLT	800SC	03311
.50 CAL	400SC/800SC	07410/07411

All rifle chamber Flex-Hones have a 1 5/8" abrasive part &

► Hand Tools

Hand Drawn Wire Fill (Heavy Duty)			Fill Material	
Handle Material	Handle Width	Stainless	Nylon	Brass
No. 93-A Laminated	1/4"	93A-S250	93A-N250	93A-B250
Hardwood Plywood	3/8"	93A-S375	93A-N375	93A-B375
	1/2"	93A-S500	93A-N500	93A-B500

Staple Set (Wire Fill in Poly Handle)

No. 93-AP .006 Stainless Wire Fill No. 93-APB .006 Brass Fill

No. 93-APH Horsehair Fill No. 93-APP

.006 Phosphor Bronze Fill .012 Nylon Fill No. 93-APN

Staple Set (Wire Fill in Wood Handle)

No. 93-AW

.006SS Fill

Acid Brush (Throw-Away Type)

#1	3/8"	6" OAL
#2	1/2"	6" OAL
#3	9/16"	6" OAL

Finest horse hair fill, tinned metal handle. Nylon available.

M-16 Cleaning Brush - 93DSN Armorer's Brush - 701 Flex-Hone® Oil - Pint, Quart, Gallon

► Flex-Hone® Oil

Specifically formulated for use with the Flex-Hone® in honing all types of metals. Contains a blend of honing and lapping oils, a lard oil to prevent galling of aluminum, a moisture dispersant, a nonionic surfactant wetting agent to assure complete lubrication of the surface and a special additive to help keep the metal cuttings and containments in suspension. Emulsided, anti-bacteria agent.

Use sparingly, only a small amount needed on cylinder walls to create a slurry.

Clean the cylinder after honing with cloth or rags and clean motor oil until the cloth stays clean, then thoroughly wash cylinders with hot water and soap. Oil lightly afterwards to prevent rusting.

On hydraulic cylinders use only hydraulic brake fluid or a non-petroleum water-soluble lubricant.

Available in:

Catalog Number		
FHP FHQ FHG FH5G	1/2 Pint Can 1 Quart Can 1 Gallon Can 5 Gallon Can	



Made with 6-12 Nylon for efficient cleaning of cylinder walls after honing. Use with detergent and warm/hot water as recommended by Caterpillar, etc. Special diameters to 14"

Catalog Number	Dia.	Catalog Number	Dia.
03390 03391 02640	2" Diameter 2 1/2" Diameter 3" Diameter	10A512 5 ½" 10A6 6" 10A612 6 ½"	Diameter Diameter Diameter
10A312 10A4 10A412 10A5	3 1/2" Diameter 4" Diameter 4 1/2" Diameter 5" Diameter		



► Pipe Nipple Adaptors

Available for Flex-Hones®. Must be designated on order. Although available separately they are intended to be factory attached when ordered.

Catalog Number	Pipe Size	Flex-Hone® Sizes	
832A	8-32 Adaptors	8mm - 11mm	
18NPT	1/8" NPT	12mm - 3"	
14NPT	¹ /4"NPT	3" - 5 ¹ /2"	
38NPT	³ /8"NPT	6" - 8"	
12NPT	¹ /2"NPT	8" - 12"	
34NPT	³ /4"NPT	12 1/2" - 18"	

Extensions for use with pipe nipple adaptors

18x18	¹ /8"NPT x 18" w/coupling	
18x36	¹ /8"NPT x 36" w/coupling	
14x18	1/4"NPT x 18" w/coupling	
14x36	¹ /4"NPT x 36" w/coupling	

















► Solid End Brushes

Catalog	Cup	Trim	Shank	Stocked	Maximum Safe
Number	Diameter	Length	Dia.	Abrasive	Free Speed(RPM)
BNS-4AY	1/2"	7/8"	1/4"	180 AO	20,000
BNS-6AY	3/4"	7/8"	1/4"	180 AO	20,000
BNS-10AY	1"	7/8"	1/4"	180 AO	20,000

► Copper Center Wheel Brushes

Catalog Number	Diameter	Trim Length	Arbor Hole	Stocked Abrasive	Maximum Safe Free Speed(RPM)
CY-1"	1"	1/8"	3/8"	600 AO	20,000
CY-1 1/4"	1 1/4"	1/4"	3'/8"	600 AO	20,000
CY-1 1/2"	1 1/2"	3'/8"	3′/8″	600 AO	20,000
CY-2"	2″′	1/2"	1/2"	500A0	20,000
CY-2 1/2" CY-3"	2 1/2"	3/4"	1'/2"	500A0	20,000
CY-3"	3″ ′]"	1/2"	500A0	20,000
CY-3 1/2"	3 1/2"	1 3/16"	5/8"	320A0	20,000
CY-4" [']	4"	1 7/16"	5/8"	320A0	20,000

► Mandrel Mounted Copper Center Wheel Brushes

Catalog Number	Diameter	Trim Length	Shank Diameter	Stocked Abrasive	Maximum Safe Free Speed(RPM)
BMC-12AY	1 1/4"	1/8"	1/4"	500A0	25,000
BMC-13AY	1 3/8"	3/16"	1/4"	500A0	25,000
BMC-14AY	1 1'/2"	1'/4"	1'/4"	500A0	25,000
BMC-16AY	1 ³ / ₄ "	3'/8"	1'/4"	500A0	25,000
BMC-20AY	2″′	1'/2"	1'/4"	500AO	25,000
BMC-25AY	2 1/2"	11/ ₁₆ "	1'/4"	500AO	25,000
BMC-30AY	3″′	13 [′] /16″	1'/4"	500AO	25,000
BMF-14AY	1 1/2"	1 / ₄ "	1'/4"	500AO	25,000
BMF-16AY	1 ³ / ₄ "	3'/8"	1'/4"	500AO	25,000
BMF-20AY	2″′	1'/2"	1'/4"	500AO	25,000
BMF-25AY	2 1/2"	¹¹ /16"	1'/4"	500A0	25,000
BMF-30AY	3″ ′	13/16"	1'/4"	500A0	25,000

► Wheel Brushes

Catalog	Diameter	Trim	Arbor	Abrasive	Maximum Safe
Number		Length	Hole	Options	Free Speed(RPM)
NY-6	6"	1 1/2"	2"	80-500 A0&SC	6,000
NY-8	8"	1 7/8"	3 1/4"	80-500 A0&SC	5,000
NY-10	10"	2 7/8"	3 1/4"	120,180,320 SC	4,500
*NY-12	12"	3 3/8"	4 1/4"	80-500 A0&SC	4,000
*NY-14	14"	3 7/8"	5 1/4"	80-500 A0&SC	3,000

► Cup Brushes

Catalog	Cup	Trim	Shank	Stocked	Maximum Safe
Number	Diameter	Length	Diameter	Abrasive	Free Speed(RPM)
BNH-16AY	1 3/4"	1/2"	1/4"	320 AO	10,000
BNH-26AY	2 3/4"	3/4"	1/4"	320 AO	8,000
Catalog	Cup	Trim	Arbor	Abrasive	Maximum Safe
Number	Diameter	Length	Hole	Options	Free Speed(RPM)
BUC-4AY	4"	7/8"	5/8″-11	180 SC	8,500
BUC-6AY	6"] 1/4"	5/8″-11	120 SC	6,000

Operator Safety:

- 1. Always wear eye protection.
- 2. Observe maximum safe speed requirements.
- 3. Keep machine guards in place. 4. Wear appropriate safety clothing.

^{*} Discontinued when stock is depleted

► Series 81-AY Abrasive Nylon

Miniature Cross Hole Deburing Tools

- Stainless Steel Stem Wire
- Abrasive Nylon
- Single Stem-Single Spiral

Catalog Number	Hole Diameter	Brush Diameter	Brush Part	Inch S Overall	Stem	Stocked Abrasive
-				Length	Diameter	
*81-AY .032"	0.032	0.035	5/8"	3"	0.016	Silicate
*81-AY .047"	0.047	0.052	3/4"	3"	0.026	Silicate
*81-AY .054"	0.054	0.059	3/4"	3"	0.026	Silicate
*81-AY .063"	0.063	0.069	3/4"	3"	0.034	600 AO
*81-AY .079"	0.079	0.087	3/4"	3"	0.034	600 AO
*81-AY .094"	0.094	0.103	3/4"	3"	0.043	600 AO
*81-AY .109"	0.109	0.120	3/4"	3"	0.055	600 AO
*81-AY .125"	0.125	0.138	1"	3″	0.055	600 AO
*81-AY .142"	0.142	0.156	1"	3"	0.072	600 AO
*81-AY .156"	0.156	0.172	1"	3″	0.072	600 AO
*81-AY .172"	0.172	0.189	1"	3″	0.083	600 AO
*81-AY .189"	0.189	0.208	1"	3"	0.083	600 AO
*81-AY ⁷ /32"	0.219	0.241	1 1/2"	3″	0.097	600 A0
*81-AY 1/4"	0.250	0.275	1 1/2"	3″	0.110	500 AO
81-AY ⁵ /16"	0.313	0.344	1 1/2"	3″	0.125	500 AO
81-AY ³ /8"	0.375	0.413	1 1/2"	3″	0.140	500 AO
81-AY ⁷ /16"	0.438	0.481	1 1/2"	3″	0.140	500 AO
81-AY 1/2"	0.500	0.550	1 1/2"	3"	0.168	500 AO
				Metric	Series	
*81-AY 1mm	0.039	0.043	5/8"	3″	0.016	Silicate
*81-AY 1.5mm	0.059	0.065	5/8"	3″	0.026	Silicate
*81-AY 2mm	0.079	0.087	3/4"	3″	0.034	600 A0
*81-AY 2.5mm	0.098	0.108	3/4"	3″	0.043	600 AO
*81-AY 3mm	0.118	0.130	ĺ″	3″	0.055	600 AO
*81-AY 3.5mm	0.138	0.152	1"	3″	0.055	600 AO
*81-AY 4mm	0.157	0.173	1"	3″	0.072	600 AO
*81-AY 4.5mm	0.177	0.195	1"	3″	0.072	600 AO
*81-AY 5mm	0.197	0.217	1"	3″	0.072	600 AO
*81-AY 5.5mm	0.217	0.238	1"	3″	0.110	600 AO
*81-AY 6mm	0.236	0.260	1"	3″	0.110	600 AO
*81-AY 6.5mm	0.256	0.281	1"	3"	0.110	600 AO

Refer to Safety Instructions Pg. 3

► Series 81-AD Abrasive Nylon in Diamond *Stocked in 800 mesh diamond. Available in other sizes upon request

► Filaments on Special Order

Available for ALL Abrasive Nylon tools

	.010/800	.012/600	.018/500	.022/320	.035/180	.040/120	.040/80
Aluminum Oxide		χ	χ	Χ	χ	χ	χ
Silicon Carbide			χ	χ	Χ	χ	χ
Silicate	Mild Abrasive	e .008 LV Filam	ent				
Diamond	800 mesh wi	ith .010 Filame	nt				





- Galvanized Steel Stem Wire
 Abrasive Nylon Fill
 Single Stem-Single Spiral
 Bottom End Construction

- Specify grit type and size when ordering.

See page 15 for abrasive nylon chart



Series 85-AY Abrasive Nylon Regular Deburring Tools

Catalog Number	Hole Dia. Inches	Brush Dia. Inches	Brush Part	OAL	Stem Dia. Inches	Stocked Abrasive
*85-AY125	0.125	0.138	1"	4"	0.073	600 A0
*85-AY156	0.156	0.172	i″	4"	0.097	600 AO
*85-AY187	0.187	0.206	i″	4"	0.097	600 AO
*85-AY219	0.219	0.241	į″	4"	0.112	600 A0
*85-AY250	0.250	0.275	1 1/4"	4 1/2"	0.112	500 AO
*85-AY281	0.281	0.309	1 1/4"	4 1/2"	0.125	500 AO
*85-AY312	0.312	0.343	1 1/4"	4 1/2"	0.140	500 AO
*85-AY344	0.344	0.378	1 1/4" 1 1/4" 1 1/4"	4 1/2"	0.140	500 AO
*85-AY375	0.375	0.413	1 1/4"	4 1/2"	0.140	500 AO
85-AY406	0.406	0.447	1 1/4"	4 1/2"	0.168	500 AO
85-AY437	0.437	0.481	1 1/4"	4 1/2"	0.168	500 AO
85-AY469	0.469	0.516	1 1/4"	4 1/2"	0.168	500 AO
85-AY500	0.500	0.550	1 1/2"	5"	0.168	500 AO
85-AY562	0.562	0.618	1 1/2"		0.190	500 AO
85-AY625	0.625	0.688	1 1/2"	5"	0.190	500 AO
85-AY687	0.687	0.756	1 1/2"	5" 5" 5"	0.220	500 AO
85-AY750	0.750	0.825	1 1/2"	5"	0.220	500 AO
85-AY812	0.812	0.893	1 1/2"	6"	0.220	500 AO
85-AY875	0.875	0.963	1 1/2" 1 1/2"	6"	0.220	500 AO
85-AY937	0.937	1.031	1 1/2"	6"	0.220	500 AO
85-AY1000	1.000	1.100	2″′	6"	0.220	500 AO
85-AY1250	1.250	1.375	2 1/2"	6 1/2"	0.245	500 AO
85-AY1500	1.500	1.650	2 1/2"	6 1/2"	0.245	500 AO
85-AY1750	1.750	1.925	3″ ′	7"	0.292	500 AO
85-AY2000	2.000	2.200	3″	8"	0.292	320 AO
85-AY2500	2.500	2.750	3 1/2"	9″	0.292	320 AO
85-AY3000	3.000	3.300	4"	10"	0.292	320 AO

Series 85-AD Abrasive Nylon in Diamond * Stocked in 800 mesh diamond. Available in other sizes upon request.

AND DESIGNATION OF THE PARTY OF

Series 90-AY Abrasive Nylon Heavy Duty Deburring Tools

- Galvanized Steel Stem WireRigid Double Stem-Double Spiral

Catalog Number	Hole Dia. Inches	Brush Dia. Inches	Brush Part	OAL	Stem Dia. Inches	Stocked Abrasive
90-AY750	0.750	0.825	1 1/2"	6"	0.280	500 AO
90-AY875	0.875	0.963	1 1 ['] /2"	6"	0.280	500 AO
90-AY1000	1.000	1.100	2″′	8"	0.280	500 AO
90-AY1250	1.250	1.375	2"	8"	0.310	500 AO
90-AY1500	1.500	1.650	2"	8"	0.310	500 AO
90-AY1750	1.750	1.925	2"	8"	0.310	500 AO
90-AY2000	2.000	2.200	3″	10"	0.310	320 AO
90-AY2250	2.250	2.475	3″	10"	0.310	320 AO
90-AY2500	2.500	2.750	3"	10"	0.310	320 AO
90-AY2750	2.750	3.025	3″	10"	0.310	320 AO
90-AY3000	3.000	3.300	4"	10"	0.310	320 AO
90-AY3500	3.500	3.850	4"	10"	0.310	320 AO

NAMPOWER'

► Abrasive Disc Brushing Tools

These tools are designed for manual and automated finishing machinery. Used in extrusion, automotive and appliance plants, as well as fineblanking and other industrial applications. If you are using a similar product whose size is not listed below, call us. We have the capability of providing customized products for a wide variety of applications.

Catalog Number	Dia.	Fil. Dia./Grit	Arbor Hole	Trim Length	Max Safe RPM
AD4080 AD4120 AD4180	4"	.040/80SC .028/120SC .035/180SC	7/8"]"	10,000
AD5046 AD5080 AD5120	5″	.060/46SC .040/80SC .028/120SC	7/8"	1"	10,000
AD7046 AD7080 AD7120 AD7180	7"	.060/46SC .040/80SC .028/120SC .035/180SC	7/8"	1"	6,000



These tools are designed for use in semi-automatic and fully automatic machinery, including NC, CNC and robotic machine tools. The unique Hex-Drive™ system allows the tools to be turned in both directions for 360 finishing. Typical applications include deburring, edge radiusing and general surface finishing.

Catalog Number	Dia.	Fil. Dia./Grit	Arbor Hole	Trim Length	Max Safe RPM
AHX2046	2"	.060/46SC	1/4"	³ / ₄ "	10,000
AHX2060		.045/60SC		•	
AHX2080		.040/80SC]"	
AHX2120 AHX2180		.028/120SC .035/180SC]"]"	
ΑΠΧΖΙΟυ		.035/1005C		<u> </u>	
AHX3046	3″	.060/46SC	1/4" *	3/4"	10,000
AHX3060	-	.045/60SC	or	1"	,
AHX3080		.040 [′] /80SC	3/8"	1"	
AHX3120		.028/120SC	,	1"	
AHX3180		.035/180SC		1"	
AUV 40 / 0	A //	0.45 //.000	1 / //	1 //	10.000
AHX4060	4"	.045/60SC	1/4" *]"]"	10,000
AHX4080 AHX4120		.040/80SC .028/120SC	or 3/8"]"	
AHX4180		.035/180SC	3/8	I	
AIIATIOU		.003/10030			
AHX5060	5″	.045/60SC	3/8" *	1"	6,000
AHX5080		.040/80SC	,	1"	,
AHX5120		.028/120SC		1"	
AHX5180		.035/180SC		1"	

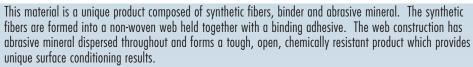
^{*} Drive Arbors ordered separately. (see pg.18)











▶ Pads

These pads are super-strong - resist tearing, shredding - won't splinter - can be used with detergents and most solvents and will not rust - conforms to irregular surfaces - can be folded to any desired size - rinse clean, can be used over and over again... pads measure 6"x9".

10200 Blending Pads - Used for blending and finishing of stainless steel and aluminum scratch finishes. Silicon carbide, very fine grade, charcoal grey color.

10300 General Purpose Pads - For all-around cleaning and finishing. Imparts a satin finish to aluminum tubing, flats, frames and extrusions. Removes slivers and burrs from anodized aluminum and other materials. For hand blending and satin finishing stainless. Removes rust and corrosion, cleans and scuffs surfaces for painting. Aluminum Oxide, very fine grade, maroon color.

10400 Clean and Finish Pad - For light cleaning and fine finishing. Polishes dies, cleans aluminum, removes fine burrs on threaded metal parts. Silicon Carbide, ultra fine grade, grey color.



High Speed Light Deburring Discs

Specifically designed to provide increased wear resistance and longer product life when used for light deburring. An internal lubricant eliminates smearing in high speed/pressure operations. Approximately 1/4" wide. Aluminum oxide, very fine grade.

20100 - 6" diameter x 1/4" AH

20101 - 8" diameter x 1/4" AH (Discontinued when stock is depleted.)



On the state of th





Drive Arbors for Nampower™Hex-Drive Tools

Catalogue	Shank	Shank	Max Brush	Max Safe
Number	Arbor	Diameter	Diameter	RPM
AHXD250	1/2"	1/4"	4"	10,000
AHXD375	1/2"	3/8"	5"	10,000

► Back-up Pads for Disc Brushing Tools

Catalogue	Diameter	Arbor
Number	Inches	Thread
ADP5	5"	⁵ /8" x 11
ADP7	7"	⁵ /8" x 11

► Retaining Nuts for Disc Brushing Tools

Catalogue	For Brush	Arbor	
Number	Diameter	Thread	
ADN-5 ADN-7	5"	⁵ /8″ x 11 ⁵ /8″ x 11	

► Spindle Extension for Disc Brushing Tools

Catalogue Number	Description
ADE58	5/8" - 11 x 5/8" x 11

► Flex-Hone® Tool

For complete product information please see pages 6-13. Because of the Patented Nature of the Flex-Hone, it is expressly forbidden for it to be sold except in its approved package. The Flex-Hone Tool is patented and the trademark is registered in all major trading countries of the world and is not available for export.



Part No.	Туре	Dia.	.006	.0104	.014	.016	.020	.00655	.016SS
BNF-10SD	Flared	1″						Х	
BNH-6D	Knot	3/4"			χ		Χ		
BNH-12D	Knot	11 /8"			χ		Χ		
BNS-4D	Solid	1/2"	χ	χ	χ		χ	χ	
BNS-6D	Solid	3/4"	χ	χ	χ		χ		
BNS-10D	Solid	1″	χ	χ	χ		χ		
BNS-6ED	Encaps	3/4"					χ		
95-ECS-4D	Cable	1/2"				χ			Χ

Max Safe Free Speed 20,000 RPM, except on 95-ECS-4D which is 2500 RPM.



Part No.	Туре	Dia.	.006	.0104	.014	.016	MaxSafe Free Speed RPM
BDM-6D BDA-6D BDH-6D BTS-6D	Narrow Medium Wide Knotted	6" 6" 6"	X X X	X X X	X X X X	Х	4,500 4,500 4,500 8,000

► Deep Well End Brushes

The Deep Well End Brushes are excellent for detailing. They have been designed so that when the end wears away, the body may be cut back to expose a new brush surface.

Part No.	Size	Brush Part	Fill Material Body	
DEB-1	1/4"	4"	.012 Stainless Steel	Brass Tube
DEB-2	3/8"	6"	.017 Stainless Steel	Brass Tube
DEB-5	1/2"	2 1/2"	.020 Carbon SteelSpring Cup	

Do Not Use On High Speed Drill Motors. 1200 M.S.F.S.















Part No.	Diameter	Wire Size	Max Safe Free Speed RPM
BNH-16D	1 ³ /4"	.0118	10,000
BNH-26D	2 ³ /4"	.0118	8,000

► General Purpose Brushes

For Thread Cleaning, Weld Cleaning, etc.

Part No. 93-APD Stainless Steel Wire with Poly Handle Part No. 93-AWD Stainless Steel Wire with Wood Handle



► Scratch Brushes

Part No.	No. of Rows	Fill Material	Block Width	Handle Type
B-25D	3 x 10	Carbon Steel	7/8"	Curved Handle
B-40D	3 x 19	Carbon Steel	1"	Curved Handle
B-41D	4 x 19	Carbon Steel	1 1/8"	Curved Handle
B-44D	4 x 16	Carbon Steel	1 1/8"	Shoe Handle
B-61D	9 x 10	Crimped Brass	2 5/8"	Paddle Handle


► Oil Gallery Kit Brushes*

A Kit of 5 brushes made in 6-12 Nylon for cleaning the Oil Galleries. Each kit contains 1 each of the following:

5 (5/8" x 3" x 34") (3/4" x 3" x 34") 7 (3/4" x 3" x 40") (3/8" x 3" x 34") 8 38 42 $(1/2" \times 2^3/4" \times 34")$

Part No. OG Kit * See pg. 26.





► Spark Plug Brush

Needed on a rebuild job, tapered .600 to .625 inches with .005 Carbon Steel Fill.

Part No. SPB-1

► Acid Brushes

Horsehair fill. 3/8" width, finest quality. Packaged 6 each.

Part No. AB-1





Oil Line Kit Brushes

A kit of 9 brushes made in 6-12 Nylon for cleaning the Oil Lines. Each kit contains: 1 each of a #1 ($^{1}/_{4}$ " dia.), 2 each of #2 ($^{5}/_{16}$ " dia.) and 6 each of a #3 ($^{3}/_{8}$ " dia.).

Part No. OL Kit

► Throw-Away Paint Brush

1" width, pure pig bristle, plain unpainted handle which can be used in solvents.

Part No. 92-E-1









► Parts Wash Brushes

Brush Research Mfg. is proud to offer the best parts wash brush on the market today. Injection molded Polypropylene handles, synthetic filaments for resistance to solvent cleaners. All metal parts are either stainless steel or brass for corrosion resistance. These are superior tools that will make each and every job easier and faster, saving both time and money. All tube fittings are manufactured to allow use on the most popular recirculating parts washers such as Enco, KleerFlo, Safety Kleen and others. The ergonomic styles will reduce any wrist strain and allow for increased pressure during cleaning.

- Non-Slip Grip
- Guaranteed not to mushroom
- Heavy Duty Construction
- Penetrating Tip

Part No.

PW-A

PW-ANT

PW-C

Flow thru with tube

Flow thru without tube

Non flow thru

The absolute best parts wash brush on the market today! Designed with the professional in mind. Made with synthetic filaments to resist solvent type cleaners. Supplied with or without a 2 ft. tube designed to fit 0.500 to 0.600 0.D. parts washer nozzles.

Part No.

PW-6P
PW-6PNT
Flow thru with tube
Flow thru without tube
PW-7P
Non flow thru

A totally new concept in parts washing brushes. The ergonomic handle design reduces wrist fatigue. Made with Polypropylene handles with synthetic filaments to resist solvent type cleaners.

Part No.

PW-1PNT Flow thru with valve & tube
PW-4P Flow thru with valve without tube
PW-4PNT Flow thru with valve & tube
Flow thru with valve without tube

Both brushes incorporate a unique flow control system that allows you to control the amount of cleaning fluid desired. The large brushing area of the PW-1P makes the cleaning of large areas faster and easier than ever before. The PW-4P is designed for the automotive brake mechanics.

Part No. PW- 3/4 3/4" diameter aluminum handle Non flow thru scraper end

Our most popular selling parts wash brush with polypropylene fill



► Copper Cleaning and Seating

Cummins Group

Stainless Steel wire with plastic handle to be used when changing injector while in truck.

Part No.	Wire Size	Major Dia.	Brush Part	Overall Length
NH1	.005" SS	1.175	1 ¹ /2" 2 ¹ /8"	14 ¹ /2"
V861	.006" SS	1.150		10 ¹ /2"
JC1	.006" SS	1.200	2 ¹ /8"	10 ¹ /2"
L1	.006" SS	2.050	3 ⁵ /8"	12"

Stainless Steel wire cleans or polishes entire copper. Best used as a bench tool. Cut for power.

Part No.	Wire Size	Major Dia.	Brush Part	Overall Length
NH2	.006" SS	1.625	4 ¹ /4"	10"
V862	.006" SS	1.125	2 ¹ /8"	10"
JC2	.006" SS	1.350	3 ³ /8"	10
L2	.006" SS	2.250	6 ¹ /2"	12"

Carbon Steel wire to be used as a seat brush to insure perfect seating of newly installed coppers. Cut for power.

Part No.	Wire Size	Major Dia.	Brush Part	Overall Length
NH3N	.005" SS	1.175	1 1/2"	8 ¹ / ₂ "
L3N	.008" SS	2.125	1 3/4"	10"
V863	.010" C/S	1.250	2 1/8"	10"
JC3	.012" C/S	1.500	3 1/4"	10"
L30	.012" C/S	2.500	6 1/2"	12"

Cummins Injector Cup Retainer PTD cleaner brush, of .005 SS fill, shaped to fit ID.

Part No. PTD-1

Cummins Injector Cup for PTD (diameter 5/16" by 1/2" trim length). Tapered-Brass Bridle

Part No. PTD- 2

Cummins Injector Cup for PTB 3/8" dia. by 5/8" trim. Tapered-Brass-Bridle

Part No. PTB- 1

Cummins Plunger Bore cleaner brush of medium soft 6-12 type nylon with handle.

Part No. PE


PB then specify diameter wanted. Diameters .400, .450, .500, .550, .850, 1".

Part No.	Wire Size	Major Dia.	Brush Part	Overall Length
PTD1 PTD2 PTB1 No Number for PB	.006" SS .005" SS .005" SS	0.975 0.312 0.375	2" " 1/4"	10 ¹ /2" 6 ¹ /2" 6 ¹ /2"











PB







Detroit Diesel

Stainless Steel wire with plastic handle to be used when changing injector while in truck.

Part No. Wire Size		Major Dia.	Brush Part	Over All Length
DD1(149)	.006" SS	1.400	2 ³ /4"	10 ¹ /2"
DD1(53/71/92)	.006" SS	1.000	2 ³ /16"	10 ¹ /2"

Stainless Steel wire cleans or polishes entire copper. Best use as a bench tool. Cut for power.

Part No.	Wire Size	Major Dia.	Brush Part	Over All Length
DD2(149)	.006" SS	1.625	4 ³ /4"	10"
DD2(53/71/92)	.006" SS	1.200	3 ³ /4"	10"

DD-3/ NEW STYLE



Carbon Steel wire to be used as a seat brush to insure perfect seating of newly installed coppers. Cut for power.

Part No.	rt No. Wire Size		Brush Part	Over All Length
No Number for New DD3(149) DD3(53/71/92)	.012" C/S	1.675	5"	10"
	.012" C/S	1.300	3 ⁵ /8"	10"



► Caterpillar

For Direct Injection Nozzles

Cleaning Pre-Combustion Chambers of 1693, 333, 342, 346, 348, 353

Part No.	Wire Size	Major Dia.	Brush Part	Over All Length
CAT1	.005" SS	0.900	⁷ /8"	10 ¹ /2"
CAT2	.005" SS	0.625	⁵ /8"	10 ¹ /2"

► Injector Cavity Seating Brush

To clean the shoulder/washer area. Two small diameter end brushes with .005 stainless steel wire with a brass bridle.

Catalog Number			
SB-1	1/4"	dia. with ½" brush part length	
SB-2	5/16"	dia. with ½" brush part length	

► International Harvester

Catalog Number

FB-5 Flat Bottom Brush, 1/2" dia., SS fill FB-75 Flat Bottom Brush, 3/4" dia., SS fill



CSN Set of 1 each 6-12 Nylon $^5/16''$ and $^7/32$ x 2 x 10 CSS Same set in stainless steel wire

► Block "O" Ring Groove Cleaner

5 1/2" diameter brush of extra heavy .079 nylon filaments for fast and efficient cleaning of "O"-Ring grooves. Comes with small stainless steel hand tool for removing old "O"-Ring and scraping groove when replacing wet sleeves. (John Deere) Other sizes available (consult factory for pricing).

Catalog Number 10-SJD

► Magnatest Powder

Superior Blend to Carry and Hold the Fine and Medium Particles for Maximum Effect.

	White, Red, or Yellow Catalog Number	Grey (Economy) Catalog Number
1lb. Can	MP-1	MP-1G
2lb. Can	MP-2	MP-2G
5lb. Can	MP-5	MP-5G
10lb. Can	MP-10	MP-10G
20lb. Can	MP-20	MP-20G
100lb. Can	MP-100	MP-100G

► Spoke Brush

3" diameter crimped prostran.

Catalog Number Spoke

► Valve Guide Brushes

New style using a 7/32" shank for cleaning valve guides and other small holes.

Catalog No.	Fill Material	Brush Diameter	Brush Part	OAL	
VGC312	.008 CS	5/16"	2 1/2"	9 1/2"	
VGC344	.008 CS	11/32"	2 1/2"	9 1/2"	
VGC375	.008 CS	3/8"	2 1/2"	9 1/2"	
VGC438	.008 CS	7/16"	2 1/2"	9 1/2"	

Nylon and stainless steel available on special request.















You can't have a clean engine with just a hot tank and an air hose with water. You need something to take out the old metal chips, the grinding compounds the sludge and the dirt from the parts you can't see - the oil passageways. We use the finest-quality high-density 6-12 Nylon in our Nylon Brushes.

► Nylon

Catalog No.	Dia. x	Brush Part	x OAL	Description: 6-12 Nylon
1	1/4	x 2	x 10	Small Stiff Brush for Feed Line Holes
1a				Same as #1 but with light fill and flexible stem
2	5/16	$\times 2^{1/2}$	x 12	Stiff Brush for Crankshaft Holes and Valve Guides
2a		•		Same as #2, but with light fill and flexible stem
3	3/8	$\times 2^{1/2}$	x 12	Same as #2
4	5/8	x 2 ¹ / ₂ x 3	x 12	For Feed Lines and Main Bearings
4 5	5/8	х 3	x 34	Same as #4, but with extra length
6	3/4	x 3	x 12	For larger sizes of Lifter Holes
6 7	3/4	x 3	x 34	For Main Oil Galleries
8	3/4	x 3	x 40	For Main Oil Galleries
8 9	1 1/8	x 3	x 14	For Lifter Holes
38	3/8	x 3	x 34	For Oil Galleries
41	1/2	x 2 1/2	x 12	For Valve Guides
42	1/2	x 2 1/2	x 12 x 34	For Main Oil Galleries
44	1/2	x 2 1/2	x 12	Same as #41 but with light fill and flexible stem
46		x 4		For Tapered Pin Fitter
47	11/32		x 12	For Valve Guides
48				For Valve Guides
49	7/16	$x = \frac{1}{2}$		For Valve Guides
.,	/ 10	~ <u>-</u> / ²	X 12	101 10110 001003

► Carbon Steel (For the Rough Spots)

Catalog No.	Dia. x	Brush Part	x OAL	Description
11-C	1/4	x 2	x 10	Same as #1, but in Carbon Steel Wire
13-C	5/16	$\times 2^{1/2}$	x 12	For Cam Bearing Feed Lines and Valve Guides
14-C	3/8	$\times 2^{1/2}$	x 12	For Cam Bearing Feed Lines and Valve Guides
15	5/8	x 3	x 12	For Push Rod Holes
16	5/8	x 3	x 30	For Oil Galleries
6-C	5/8 3/4 3/4	x 3	x 12	For Larger size Lifter Holes
7-C	3/4	x 3		For Main Oil Galleries
8-C	3/4	x 3	x 40	For Main Oil Galleries
18	1 ¹ /8	x 3		For Lifter Holes
38-C	3/8	x 3		For Oil Galleries
44-C	1/2	$x 2 \frac{1}{2}$	x 12	Same as #41, but in Carbon Steel Wire
45	1/2	x 2 1/2	x 34	Same as #42, but in Carbon Steel Wire
46-C	1 1/4	x 4		For Tapered Pin Fitter
47-C	$11/_{32}$	x 2 1/2	x 12	For Valve Guides
48-C		$\times 2^{1/2}$		For Valve Guides
49-C	$\frac{7}{16}$	$x = \frac{1}{2}$	x 12	For Valve Guides

► Kits

1 E Kit Contains:

- 3 ea. -#1, 1a, 2, 2a, / 6 ea. #3
- -1 ea. #4, 5, 6, 7, 8, 9, 38, 41, 42, 46, 10a(5")
- Total of 29 brushes (Savings on reg. price)

VGNK (Nylon Valve Guide Kit) Contains: 1,2,3,44N, 47N, 48N, 49N.

VGCK (Carbon Steel Valve Guide Kit) Contains: 11C, 13C, 14C, 44C, 47C, 48C, 49C.

► Flare Brushes

Patent No. 3696563

The Patented DEB-3, 3x, 4 and 4x Flare Brushes have a cobalt base hard facing which is flame-coated to the ends of stainless steel aircraft cable.

- DEB-3

 3-Prong Heavy Duty
 Use with slow RPM drill motor for chipping operation. Suitable for carbon removal from ports, etc.
 Will cover IDs up to 1 1/2."
- **DEB-4** 5-Prong Light Duty. Will flare out at 2,000 RPM for rust and scale removal from pipe IDs. Long life as long as it does not get hung-up, which will twist cables. Will cover IDs up to 5".
- **DEB-3x** Similar to DEB-3 except with longer prongs up to 4" IDs. For rust removal from pipe IDs at 2,000 rpm.
- **DEB-4x** Similar to DEB-4 except made with longer prongs up to 7" IDs.

Note: Available with threaded stem on special request.
















Catalog Number	Dia.	Wire Carbon Steel	e Size Stainless Steel	Arbor Holes	Trim Length	Approx. Running Face Width	Maximum Safe Free Speed(RPM)
BTS-3	3″	.0118 .014 .020	.0118SS .014SS .020SS	3/8", 1/2"	1/2"	7/16"	20,000
BTS-4	4"	.0118 .014 .016 .020	.0118SS .014SS .016SS .020SS	3/8", 1/2" or 5/8" - 11	¹³ / ₁₆ "	1/2"	20,000
BTS-6	6"	.0118 .014 .016 .023 .030	.0118SS .014SS .016SS	1/2", 5/8"	1 7/16"	5/8"	8,000
BTS-7	7″	.014	.016	1/2", 5/8"	1 11/16"	5/8"	8,000
BTS-8	8"	.0118 .014 .016 .023 .030	.0118SS .014SS .016SS	1/2", 5/8" 3/4"	1 ¹¹ /16"	3/4"	6,000
BTS-10	10"	.0118 .014 .016		3/4", 1"	2 1/4"	9/16"	4,500
BTS-12	12"	.0118 .014 .016		1 1/4"	3 1/8"	3/4"	3,600
BTS-15	15"	.014		1 1/4"	4 1/4"	7/8"	3,600
B-462 B-464	6" 8"	.016 .016			yways (similar yways (similar		8,000 6,000



► Wide Face - Standard Twist

Catalog Number	Dia.	Wire Size Carbon Steel	Arbor Holes	Trim Length	Approx. Running Face Width	Maximum Safe Free Speed(RPM)
TW-6	6"	.0118 .016	2"	1 1/4"]"	9,000
TW-8	8″	.0118 .016 .025	2″	1 3/4"	1 1/8"	6,000
TW-10	10"	.0118 .016	2″	2 1/4"	1 3/8"	4,500
TW-12	12"	.0118 .016	2″	3 1/8"	1 3/8"	3,600



► Medium Face - Cable Twist

Catalog Number	Dia.	Wire Carbon Steel	Size Stainless Steel	Arbor Holes	Trim Length	Approx. Running Face Width	Maximum Safe Free Speed(RPM)
BTC-4	4"	.014 .020	.014SS .020SS	3/8", 1/2", or 5/8" - 11	13/16"	3/8"	20,000
BTC-6	6"	.023 .030	.023SS .030SS	1/2", 5/8"	1 7/16"	7/16"	8,000
BTC-7	7″	.023 .030		1/2", 5/8"	1 11/16"	1/2"	7,000
BTC-8	8"	.023 .030		1/2", 5/8" 3/4"	1 11/16"	9/16"	6,000
BTC-10	10"	.025		1"	2 1/4"	⁹ /16"	4,500
BTC-12	12"	.025		1 1/4"	3 1/8"	⁹ /16"	3,600




Stringer Bead - Cable Twist

Catalog Number	Dia.	Wird Carbon Steel	e Size Stainless Steel	Arbor Holes	Trim Length	Approx. Running Face Width	Maximum Safe Free Speed(RPM)
BSTCM-102	4"	.020	.020SS	5/8" - 11	7/8"	3/16"	20,000
BSTCM-115	4 1/2"	.020		5/8" - 11	13/16"	3/16"	12,500
BSTCM-170	6 7/8"	.020	.020SS	5/8" - 11	1 1/4"	3/16"	9,000
BQTC-6*	6"	.025	.025SS	5/8" - 11	1 7/16"	3/8"	9,000



- Operator Safety:
 1. Always wear eye protection.
 2. Observe maximum safe free speed requirements.
 3. Keep machine guards in place.
- 4. Wear appropriate safety clothing.





^{*}Discontinued when stock is depleted.





Brush Characteristics

- Narrow brushing face
- High flexibility long trim
- Highest quality oil tempered crimped wire
- Fine to medium coarse brushing action



Brush Characteristics

- Premier of medium face wire wheels
- Absolute lowest end-of-service cost
- Maximum desirable wire points at brush face
- Highest quality oil tempered crimped wire
- Low flexibility
 - fast cutting actionlong life
- Uniform brushing action

► Multi-Duty Narrow Face

Catalog Number	Dia.	Wire Carbon Steel	Size Stainless Steel	Arbor Holes	Trim Length	Approx. Running Face Width	Maximum Safe Free Speed(RPM)
BDM-3	3′	.006 .0104 .0118	.006SS .0118SS	3/8" - 1/2"	1/2"	3/8"	6,000
BDM-4	4"	.006 .008 .0104 .0118 .014	.006SS .008SS .0104SS .0118SS .014SS	3/8" - 1/2"	7/8"	3/8"	6,000
BDM-6	6"	.006 .008 .0104 .0118 .014	.006SS .008SS .0104SS .0118SS .014SS	2"	1 1/8"	1/2"	4,500
BDM-6B	6"	.006 Brass		2"	1 1/8"	7/16"	6,000
BDM-8	8"	.006 .008 .0104 .0118 .014	.006SS .0104SS .014SS	2"	1 1/2"	1/2"	4,500
BDM-10	10"	.006 .0104 .014		5/8", 3/4"	2 15/32"	1/2"	3,600
BDM-12	12"	.006 .0118 .014		1"	3″	5/8"	3,000
BDM-15	15"	.0118 .014		1 1/4"	4 1/2"	5/8"	2,400

► Standard Duty Medium Face

BDA-4	4 1/4"	.0118 .014		2"	5/8"	1 1/8"	6,000
BDA-6	6"	.006 .008 .0104 .0118	.006SS .008SS .0118SS .014SS	2"] 1/8"	7/8″	4,500
BDA-7	7"	.006 .0118 .014	.014SS	2″	1 5/8"	7/8"	4,500
BDA-8	8"	.006 .0104 .0118 .014	.006SS .0104SS .0118SS .014SS	2″	1 1/2"	7/8"	4,500
BDA-10	10"	.006 .0104 .0118 .014 .020	.006SS* .014SS	2"	2 1/8"	1 1/4"	3,600
BDA-12	12"	.0118 .014 .020		2"	3"	1 3/8"	3,000

^{*} Limited to stock on hand

► Heav	y Duty	Wide Fo	ace				
Catalog Number	Dia.	Wire Carbon Steel	e Size Stainless Steel	Arbor Holes	Trim Length	Approx. Running Face Width	Maximum Safe Free Speed(RPM)
BDH-4	4 1/4	.0104 .0118 .014	.014SS	2"	5/8"	1 1/2"	6,000
BDH-6	6"	.006 .008 .0104 .0118	.006SS .0118SS	2"	1 1/8"	1 3/8"	4,500
DDII 7	7″	.014	.014SS	0,11	1 5 /-"	1 2 /-//	4.500
BDH-7	1	.0118 .014		2"	1 5/8"	1 3/8"	4,500
BDH-8	8"	.006 .0104 .0118 .014 .020	.006SS .014SS	2"	1 1/2"	1 3/8"	4,500
BDH-10	10"	.0104 .014 .020		2"	2 1/8"	1 3/4"	3,600
BDH-12	12"	.0118 .014 .020		2"	3″	2"	3,000
BDH-15	15"	.0118		2"	3 3/4"	2 1/4"	2,400



Brush Characteristics

- Wide brushing face
- Low flexibility fast cutting action long life
- Highest quality oil tempered crimped wire
- Heavily filled
- Uniform brushing action


Super Duty Extra Wide Face

Catalog Number	Dia.	Wire Carbon Steel	Size Stainless Steel	Arbor Holes	Trim Length	Approx. Running Face Width	Maximum Safe Free Speed(RPM)
BDS-63 BDS-65 BDS-67	6" 6"	.0104 .0104 .0104		2" 2" 2"	1/2" 1/2" 1/2"	1 1/4" 1 3/4" 2 1/4"	4,500 4,500 4,500

Order by catalog number and specify wire size and arbor hole. When ordering stainless steel wire be sure to add the letter S to the catalog number.

Operator Safety:

- Always wear eye protection.
 Observe maximum safe free speed requirements.
- 3. Keep machine guards in place.
- 4. Wear appropriate safety clothing.





Brush Characteristics

- Extra wide brushing face
- Short trim
 - extremely fast cutting action
 - extremely long life
- Extra dense fill
- Uniform rugged brushing action

Popular Applications

- Deburring
- Edge blending
- Roughing for adhesion
- Finishing for appearance









► Tampico Wheel Brushes

Catalog Number	Diameter	Arbor Holes	Face Width	Maximum Safe Free Speed (RPM)
CT-2	2"	1/2"	3/8"	20,00
CT-2 1/2	2 1/2"	1/2"	3/8"	20,000
CT-3	3"	1/2"	3/8"	20,000
CT-3 1/2	3 1/2"	1/2"	1/2"	20,000
TWA-6	6"	2"	17/32"	6,000
TWA-8	8"	3 1/4"	17/32"	5,000
TWA-10	10"	3 1/4"	17/32"	4,500

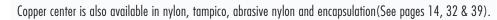
► Nylon Wheel Brushes

Catalog Number	Diameter	Arbor Holes	Nylon Size	Face Width	Maximum Safe Free Speed (RPM)
CN-1 CN-1 ³ / ₈ CN-1 ¹ / ₂	1" 1 ³ /8" 1 ¹ /2"	1/4" 1/4" or 3/8" 1/4" or 3/8"	.006 .010 .010	1/4" 1/4" 1/4"	20,000 20,000 20,000
CN-1 3/4	1 3/4"	¹ /4" or ³ /8"	.006 .010 .016	1/4"	20,000
CN-2	2″	¹ /2" or ⁵ /8"	.006 .010 .016	3/8"	20,000
CN-2 ¹ / ₂	2 1/2"	¹ /2" or ⁵ /8"	.006 .010 .016	1/2"	20,000
CN-3	3″	¹ /2" or ⁵ /8"	.006 .010 .016	1/2"	20,000
CN-3 1/2	3 1/2"	¹ /2" or ⁵ /8"	.006 .010 .016 .020	1/2"	20,000
CN-4	4"	¹ /2" or ⁵ /8"	.006 .010 .016 .020	1/2"	20,000
NWA-6	6"	2"	.006 .016 .022	1/2"	6,000
NWA-8	8"	2"	.006 .016 .022	1/2"	4,800

Specify catalog number, filament size and arbor hole when ordering.

- Operator Safety:
 1. Always wear eye protection.
 2. Observe maximum safe free speed requirements.
 3. Keep machine guards in place.
 4. Wear appropriate safety clothing.

				/ire Size	Maximum
Catalog Number	Diameter	Arbor Hole	Carbon Steel	Stainless Steel	Safe Free Speed (RPM)
C-1"	1"	3/8"	*.008	*.006SS	20,000
[-] ¹ /4"	1 1/4"	3/8"	.006 .008	.006SS	20,000
C-1 ³ /8"	1 3/8″	3/8"	.006 .008 .0104 .0118		20,000
C-1 1/2"	1 1/2"	3/8"	.014 .006 .008 .0104 .0118	.006SS *.008SS	20,000
C-1 5/8"	1 ⁵ /8"	3/8"	*.008		20,000
C-2"	2"	1/2"	.006 .008 .0104 .0118 .014 .020	.006SS .008SS .0104SS .0118SS .014SS	20,000
C-2 ¹ /2"	2 1/2"	1/2"	.006 .008 .0104 .0118 .014	.006SS .0104SS .0118SS .014SS	20,000
C-2 1/2"	2 1/2"	5/8"	.020 .006 .008 .0104 .0118 .014	.006SS .0104SS .0118SS .014SS	20,000
C-3"	3"	1/2"	.006 .008 .0104 .0118 .014	.006\$\$.008\$\$.0118\$\$.014\$\$	20,000
C-3"	3"	5/8"	.020 .006 .008 .0104 .0118	.006SS .008SS .0118SS .014SS	20,000
C-3 ¹ /2"	3 1/2"	1/2"	.020 .006 .008 .0104 .0118 .014 .020	.006SS .008SS .0104SS .0118SS .014SS	20,000
C-4"	4"	1/2"	.020 .006 .008 .0104 .0118 .014	.006SS .008SS .0104SS .0118SS .014SS	20,000
C-4"	4"	5/8"	.006 .008 .0104 .0118 .014	.006SS .008SS .0104SS .0118SS .014SS	20,000



^{*}Discontinued when stock is depleted







Brush Characteristics

- Small diameter brushing tools
- Narrow brushing faces
- Can be mounted in multiples
 Designed to operate at high speeds
- Light duty applications

- Popular Applications

 Deburring

 Edge blending

 Cleaning Rust removal

 Roughing for adhesion
- Finishing for appearance



► Crimped (Light Duty Use)

		Wire	Size			Maximum
Catalog Number	Dia.	Carbon Steel	Stainless Steel	Arbor Hole	Trim Length	Safe Free Speed (RPM)
BUC-3	3"	.014	.014SS	5/8" - 11	3/4"	14,000
BUC-4	4"	.0118 .014 .020	.014SS	5/8" - 11	1 1/4"	9,000
BUC-5	5″	.014 .020		5/8" - 11	1 1/4"	9,000
BUC-6	6"	.014 .020	.014SS	5/8" - 11	1 3/8"	6,600






Catalog Number	Dia.	Wire Carbon Steel	Size Stainless Steel	Arbor Hole	Trim Length	Maximum Safe Free Speed (RPM)
BUS-3	2 3/4"	.014		⁵ /8" - 11	3/4"	12,500
BUS-4	4"	.0118 .014 .020	.0118SS .014SS	5/8″ - 11] 1/4"	9,000
BUS-5	5″	.014 .020		5/8" - 11	1 1/4"	7,000
BUS-6	6"	.014 .020 .025 .030*	.014SS	5/8" - 11	1 3/8"	6,600

► Knot Type - Cable Twist



	Maximum					
Catalog Number	Dia.	Carbon Steel	Stainless Steel	Arbor Hole	Trim Length	Safe Free Speed (RPM)
BUSC-3	2 3/4"	.020	.20SS	5/8" - 11	3/4"	14.000

* Limited to stock on hand



► Knot Type - Double Row

	Maximum					
Catalog Number	Dia.	Carbon Steel	Stainless Steel	Arbor Hole	Trim Length	Safe Free Speed (RPM)
BUDX-4	4"	.014 .020	.020SS	5/8" - 11	1 1/4"	9,000
BUDX-6	6"	.014 .020 .035	.020SS	5/8" - 11	1 1/2"	6,000




► Knot Type - Cable Twist Double Row

	Maximum					
Catalog Number	Dia.	Carbon Steel	Stainless Steel	Arbor Hole	Trim Length	Safe Free Speed (RPM)
BUDXC-5*	5″	.020	.020SS	⁵ /8" - 11	1 1/4"	7,000
BUDXC-6*	6"	.035		5/8" - 11	1 3/8"	6,000

 $^{{}^{\}star}\text{Discontinued}$ when stock is depleted

- Operator Safety:
 1. Always wear eye protection.
 2. Observe maximum safe free speed requirements.
 3. Keep machine guards in place.
- 4. Wear appropriate safety clothing.









General purpose end brushes used for cleaning castings, blending, polishing dies and removing carbon deposits on piston heads, cylinders and valve seats.

Also available with Nylon, or Brass Fill Material. For Abrasive Nylon see pg 14.





► Solid End

		Wir	e Size		Maximum		
Catalog Number	Dia.	Carbon Steel	Stainless Steel	Trim Length	Safe Free Speed (RPM)		
BNS-4	1/2"	.006 .0104 .014 .020	.006SS .0104SS .014SS .020SS	7/8"	20,000		
BNS-6	3/4"	.006 .0104 .014 .020	.006SS .0104SS .014SS .020SS	7/8"	20,000		
BNS-10	1"	.006 .0104 .014 .020	.006SS .0104SS .014SS .020SS	7/8"	20,000		

► Solid End - Banded

		Wir	Wire Size			
Catalog Number	Dia.	Carbon Steel	Stainless Steel	Trim Length	Safe Free Speed (RPM)	
BNS-4T	1/2"	.006 .0104 .014 .020	.006SS .0104SS .014SS .020SS	7/8"	20,000	
BNS-6T	3/4"	.006 .0104 .014 .020	.006SS .0104SS .014SS .020SS	7/8"	20,000	
BNS-10T	1"	.006 .0104 .014 .020	.006SS .0104SS .014SS .020SS	7/8"	20,000	

► Solid End - Coated Cup Protector

		Wire Size					
Catalog Number	Dia.	Carbon Steel	Stainless Steel	Trim Length	Safe Free Speed (RPM)		
BNS-4C	1/2"	.006 .0104 .014 .020	.006SS .0104SS .014SS .020SS	7/8"	20,000		
BNS-6C	3/4"	.006 .0104 .014 .020	.006SS .0104SS .014SS .020SS	7/8"	20,000		
BNS-10C	1"	.006 .0104 .014 .020	.006SS .0104SS .014SS .020SS	7/8"	20,000		

			e Size		Maximum
Catalog Number	Dia.	Carbon Steel	Stainless Steel	Trim Length	Safe Free Speed (RPM)
BNF-10	1"	.006	.006SS		20,000
		.008 .020	.008SS		
DNE 12	1 1/4"		00/00		20.000
BNF-12	1 1/4	.006 .008	.006SS		20,000
		.020			
BNF-14	1 1/2"	.006	.006SS	20,000	
		.008	.008SS		
		.014 .020	.020SS		
BNF-26	2 3/4"	.008	.008SS		15,000
DITI 20	2 / 1	.014	.00033		13,000
		.020			
BNF-30	3"	.006	.006SS		15,000
		.008 .0104	.008SS		
		.014			
		.020	.020SS		
BNF-40	4"	.008	.008SS		15,000
BNH-6	Type End 3/4"	.014 .020	.014SS .020SS	7/8"	20,000
BNH-12	1 1/8"	.014 .020	.014SS .020SS	7/8"	20,000
► Knot	Type End - I	Banded			
BNH-6T	3/4"	.014	.014\$\$	7/8"	20,000
DALL LOT	1 1 /.//	.020	.020SS	7 / . //	00.000
BNH-12T	1 1/8"	.014 .020	.014SS .020SS	7/8"	20,000
► Knot	Type End - (Coated Cup P	rotector		
BNH-6C	3/4"	.014 .020	.014SS .020SS	7/8"	20,000
BNH-12C	1 1/8"	.014	.02033	7/8"	20,000
DIVIT 12C	1 70	.020	.020SS		20,000
	Diameter C	up			
► Small		.006	.006SS		10,000
	1 3/4"				
Small BNH-16	1 3/4"	.0104	011000		
	2 3/4"		.0118SS		8,000



This circular end type brush provides side cleaning action. Will not score the bottom of blind holes. Ideal for use on drill press or high speed portable tools.



BNH-6



BNH-6T



BNH-6C



BNH-16

Also available in Nylon or Brass fill material. For Abrasive Nylon see pg. 14

Brush Characteristics

- Wide range of sizes and shapesDensely filled
- Long life
- Safe high speed operation

Operator Safety:

- 1. Always wear eye protection.
- 3. Keep machine guards in place.
- Typical Applications
 Weld cleaning
- Mold cleaning
- Polishing tools, discs and moldsSpot facing
- 2. Observe maximum safe free speed requirements.
- 4. Wear appropriate safety clothing.



Constructed on 1/4" diameter stems.
Eliminates the need for separate adapters when installing in chucks or collects of portable tools or drill presses. These brushes are ideal for internal pipe cleaning, carbon removal, flash removal, and light rust and scale removal.





			e Size	Approx.	Maximum
Catalog Number	Dia.	Carbon Steel	Stainless Steel	Running Face Width	Safe Free Speed (RPM)
BMC-12	1 1/4"	.006 .008	.006SS .008SS	3/16"	25,000
BMC-13	1 3/8"	.006 .008 .0104	.006SS .008SS .0104SS	3/16"	25,000
BMC-14	1 1/2"	.006 .008 .0104	.006SS .008SS .0104SS	1/4"	25,000
BMC-16] 3/4"	.006 .008 .0118 .014	.006SS .008SS .0118SS	5/16"	25,000
BMC-20	2"	.006 .008 .0104 .0118 .014	.006SS .008SS .0104SS	5/16″	25,000
BMC-25	2 1/2"	.008 .0104 .0118 .014		5/16″	25,000
BMC-30	3″	.008		5/16"	25,000

Note: Speeds greater than 8,000 RPM do not enhance operation of brushes rated at 25,000 max. safe free speed.

.0104 .0118 .014

► Mandrel Mounted Flared

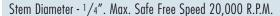
		Wire	Size	Maximum
Catalog Number	Dia.	Carbon Steel	Stainless Steel	Safe Free Speed (RPM)
BMF-14	1 1/2"	.006 .008 .0104	.006SS .008SS .0104SS	25,000
BMF-16	1 3/4"	.006 .008 .0118 .014	.006SS .008SS .0118SS	25,000
BMF-20	2"	.006 .008 .0104 .0118 .014	.006SS .008SS .0104SS	25,000
BMF-25	2 1/2"	.008 .0104 .0118 .014		25,000
BMF-30	3"	.008 .0104 .0118 .014		25,000

Note: Speeds greater than 8,000 RPM do not enhance operation of brushed rated at 25,000 max. safe free speed.

► Pilot Bonding

Used for cleaning paint, dirt, rust, varnish from around rivet and bolt holes. By placing the pilot pin in the rivet or bolt hole the cleaning action is confined. Assures a positive electrical contact to eliminate static electricity buildup.

Catalog	Pilot	Brush	Wire	Brush Part
Number	Diameter	Diameter	Slze	Length
06721	3/32"	1/2"	.005SS	3/8"
06741	1/8"	1/2"	.005SS	3/8"
06761	5/32"	1/2"	.005SS	3/8"
06781	3/16"	1/2"	.005SS	3/8"
06801	1/4"	1/2"	.005SS	3/8"



► Encapsulated Brushes

Encapsulated wire wheel, cup and end brushes provide remarkably strong brushing action for fast burr removal and uniform surface blending. The encapsulation material creates the short wire trim configuration that gives the fast cutting action characteristic with minimum pressure. Substantially increased safety factor.

Avoid application to surfaces over 180°F. Excessive temperature will soften or melt the encapsulation material.

Туре	Catalog Number	Diameter	Wire Size	Approx. Arbor Holes	Maximum Running Face Width	Safe Free Speed (RPM)
Wheel*	BDA-6E	6"	.014	2″	3/4"	4,500
Wheel*	BDM-4E	4"	.0104	3/8" - 1/2"	13/32"	6,000
Wheel	BDM-6E	6"	.0104	5/8" - 1/2"	7/16"	6,000
End	BNS-6E	3/4"	.0104 .020			20,000
Cup**	BUC-4E	4"	.014 .020	⁵ /8" - 11		8,500
Cup**	BUC-6E	6"	.014 .020	5/8" - 11		6,000
Wheel	CE-1 1/2"	1 1/2"	.008 .0118	3/8"	9/32"	20,000
Wheel	CE-2	2"	.0104 .014	1/2"	9/32"	20,000
Wheel	CE-3	3″	.0118 .014	5/8"	3/8"	20,000

^{*} Discontinued when stock is depleted

^{**}Special order only, minimum order





06721



BNS-6E



BUC-6E















Every major tool company has a series of mini grinders. Most of these have metric threaded spindles and the distributor has been required to carry an extensive inventory of mini grinder brushes. Not any more. Brush Research Manufacturing has a method to reduce this unnecessary inventory. An adaptor nut which fits any combination of mini brushes to mini grinders. All you need to carry are mini grinder brushes with a $\frac{5}{8}$ "-11 threaded arbor. Reduce you inventory and capital invested. Simply carry a few of the reusable adapter nuts and make life easier.

► Knot Type Cup - Standard Twist, Single Row

Catalog Number	Dia.	Wire S Carbon Steel	Size Stainless Steel	Arbor Hole	Trim Length	Maximum Safe Free Speed (RPM)
BUS-3	2 3/4"	.014		⁵ /8" - 11	3/4"	12,500

► Knot Type Cup - Cable Twist, Single Row

DUSC-0 2 °/4 .020	BUSC-3	2 3/4"	.020	5/8" - 11	3/4"	14,000
-------------------	--------	--------	------	-----------	------	--------

► Crimped Wire Cup (Light Duty Use)

BUC-3	3″	.014	.014SS	5/8" - 11	3/4"	14,000

► Knotted Wheel - Standard Twist

BTS-4	4″	.014 .020	.014SS .020SS	⁵ /8" - 11 ⁵ /8" - 11	20,000 20,000

► Knotted Wheel - Cable Twist

BTC-4 4" .014 .014SS 5/8" - 11 13/16 .020 .020SS 5/8" - 11 13/16	
--	--

► Knotted Wheel - Stringer Bead

BSTCM-102	4"	.020	.020SS	⁵ /8" - 11	7/8"	20,000
BSTCM-115	4 1/2"	.020		5 [′] /8″ - 11	13/16"	12,500



► Threaded Adaptors

Catalog Number	Arbor Adaptor	Stem Diameter	Max. Brush Diameter
AT1	1/2"	1/4"	4"
UA1	1/2"	1'/4"	4"
UA4	3′/8″	1'/4"	4"
UA2	3/8"	1'/4"	4"
UA3	1/4"	1'/4"	2″
1300	1/2"	1/4"	4"



► Metal Adaptors

(AL Type) For use with BDH, BDA, TW Style & NY

Diameter	Arbor Hole	
2″	1/2"	
2"	5/8"	
2"	5/8" - 1/2"	
2"		
2"		
2"]"	
2"	1 1/4"	
2"	1 ¹ /2"	
	2" 2" 2" 2" 2" 2"	2" 5/8" 2" 5/8" - 1/2" 2" 3/4" 2" 7/8" 2" 1" 2" 1 1/4"



(MA Type) For use with Tampico & Abrasive Nylon Wheel Brushes

Catalog Number	Fits Inside Diameter	Stocked Arbor Hole	Maximum Arbor Hole
MA3 MA4	3 1/4"	⁵ /8" ⁵ /8"	2"
MA5	4 ¹ /4" 5 ¹ /4"	5/8"	2"



► Snap-Out Adaptors

Specify arbor hole size on Plastic Snap-Out Adapters

Catalog Number	Diameter	Arbor Hole	For Use With Single Section Brushes
SA-1214 SA-1238	1/2"	1/4" 3/8"	Copper Center Brushes Copper Center Brushes Knot type 3" and 4"dia.
SA-5812	5/8"	1/2"	Copper Center and Wheel thru 8"dia. Knot type 6" thru 8"dia.



► Threaded Nut Adaptors

Catalog Number	O.D. Thread	"Adapt To" Thread	
TNA-3824	5/8" - 11	³ /8" - 24	
TNA-10125	5/8" - 11	M- 10 x 1.25	
TNA-10150	5/8" - 11	M- 10 x 1.50	





Cross Hole Deburring - Series 81 All Stainless Steel 81 - A

Wire Size	Brush Part	Stem Dia.	Overall Length
.003	1/4"	.015	3″
.002	5 ['] /8"	.016	3″
.002		.026	3″
.002	3/4"	.026	3″
.003		.034	3"
.003	3/4"	.034	3"
.003	3/4"	.043	3" 3" 3"
.003	3/4"	.055	3"
.003	ĺ″	.055	3"
.003	1"	.072	3"
.003	1"	.072	3"
.003	1"	.083	3″
.003	1"	.083	3"
.002	5/8"	.016	3"
.002	5/8"	.026	3"
.003	3/4"	.034	3"
	.003 .002 .002 .002 .003 .003 .003 .003	.003 1/4" .002 5/8" .002 3/4" .002 3/4" .003 3/4" .003 3/4" .003 3/4" .003 1" .003 1" .003 1" .003 1" .003 1" .003 1" .003 5/8" .002 5/8"	.002 5/8" .016 .002 3/4" .026 .002 3/4" .026 .003 3/4" .034 .003 3/4" .043 .003 3/4" .055 .003 1" .055 .003 1" .072 .003 1" .072 .003 1" .083 .003 1" .083 .002 5/8" .016

Catalog No. (Dia.)		Brush Part		
81-A 2.5mm	.003	3/4"	.043	3″
81-A 3mm	.003	ĺ″	.055	3"
81-A 3.5mm	.003	1"	.055	3"
81-A 4mm	.003	1"	.072	3″ 3″
81-A 4.5mm	.003	1"	.083	3″
81-A 5mm	.003	1"	.083	3" 3" 3"
81-A 5.5mm	.003	1"	.110	3″
81-A 6mm	.003	1"	.110	3"
81-A 6.5	.003	1"	.110	3"
81-B 7/32	.003	1 1/2"	.097	3"
81-B 1/4	.003	1 ¹ /2"		3"
81-B 5/16	.004	1 ¹ /2"	.125	3"
81-B 3/8	.004	1 ¹ /2"	.140	3"
81-B 7/16	.004	1 1/2"		3"
81-B 1/2	.005	1 ¹ /2"	.168	3"

► Open Deburring - Series 82

Miniature Wheels

Catalog	Brush	Fill	Hole
Number	Dia.		Dia.
82A-401	³ / ₄ "	medium bristle	1/8"
82A-401-1	1"	medium bristle	1/8"

Catalog Number	Brush Dia.	Fill	Hole Dia.	
82A-402-1]"	stiff bristle	1/8"	
82A-402-125	1/4"	stiff bristle	1/8"	

Miniature Cups

Catalog Number	Approx Dia. (at Flared End)	Fill	Shank
82B-403 82B-404	⁹ / ₁₆ " 1/ ₂ "	.005 crimped steel .003 crimped steel	3/32" 3/32"
82B-405	5/8"	.003 straight steel	1/8"

Catalog Number	Approx Dia. (at Flared End)	Fill	Shank
82B-406	1/2"	.003 straight Brass	3/32"
82B-407-1	9/16"	stiff bristle	1/8"
82B-407-3	1/2"	stiff bristle	3/32"

Mandrel Mounted

Catalog Number	Dia.	Fill	Shank	Thickness
82C-408 82C-409 82C-410 82C-411 82C-412 82C-413 82C-414 82C-415 82C-416	3/4" 3/4" 1" 1" 1" 3/4" 3/4"	.003 cr. steel .005 cr. steel .005 cr. steel .003 cr. steel .003 cr. steel .005 cr. steel .005 cr. steel .003 cr. brass .005 cr. brass	1/8" 1/8" 3/32" 3/32" 1/8" 3/32" 1/8" 3/32" 1/8"	single double double single single single single single single

Catalog Number	Dia.	Fill	Shank	Thickness
82C-417 82C-418 82C-419 82C-420 82C-421 82C-422 82C-427 82C-428	1" 3/4"	.003 lv. brass .005 cr. brass .005 cr. brass stiff bristle stiff bristle .005 cr. stainless .005 cr. stainless		single double single single single single single double

Miniature End

Catalog Number	Dia.	Fill	Shank	Thickness
82D-429	3/16"	.003 straight steel	1/8"	2" OAL
82D-430	3/16"	.003 straight brass	51/8"	2" OAL

Catalog Number	Dia.	Fill	Shank	Thickness
82D-431	³ / ₁₆ " ³ / ₁₆ "	stiff bristle	1/8"	2" OAL
82D-432		soft bristle	1/8"	2" OAL





Catalog No.	Dia.	Fill Size	Brush Part	Stem Dia.
BR- 1/4	1/4"	.003	⁹ /16"	3/32"
BR- ⁹ /32	9/32"	.003	⁹ /16"	3/32"
BR- ⁵ /16	5/16"	.003	⁹ /16"	3/32"
BR- 11/32	11/32"	.003	⁹ /16"	3/32"
BR- ³ / ₈	3/8"	.006 .003 .006	9/16"	3/32"
BR- 13/32	13/32"	.008 .003 .006	9/16"	3/32"
BR- ⁷ /16	⁷ /16"	.008 .003 .006	⁹ /16"	3/32"
BR- 15/32	15/32"	.008 .003 .006 .008	9/16"	3/32"
BR- 1/2	1/2"	.003	9/16"	3/32"
BR- ⁹ /16	9/16"	.008 .003 .006	5/8"	1/8"
BR- ⁵ /8	5/8"	.008 .003 .006 .008	5/8"	1/8"
BR- 3/4	3/4"	.003	5/8"	1/8"
BR- ⁷ /8	7/8"	.008	5/8"	1/8"
BR- ¹⁵ /16	15/16"	.008	5/8"	1/8"
BR- 1	1"	.008	5/8"	1/8"
BR- 11/16	1 1/16"	.008	5/8"	1/8"
BR- 1 ¹ /8	1 1/8"	.008 .006 .008	5/8"	1/8"

Catalog No.	Dia.	Fill Size	Brush Part	Stem Dia.								
BR- 1 ³ /16	1 3/16"	.006	5/8"	1/8"								
BR- 1 ¹ /4	1 1/4"	.006	5/8"	1/8"								
BRR- ³ /8	3/8" 7/16"	.006	5/8"	1/8"								
BRR- ⁷ /16	7/16"	.006	5/8"	1/8"								
BRR- 1/2	1/2"	.006 .008	5/8"	1/8"								
Adaptors: BR-8H Adaptor for 3/32" stem. BR-12H Adaptor for 1/8" stem. Order by Catalog Number and Fill Size												
Stainless	Steel Wi	re Fill										
BS- 1/4	1/4"	.005	9/16"	3/32"								
RS- 5/14	5/16"	.005	9/14"	3/32"								
BS- ³ /8	3/8" 7/16"	.005	⁹ /16"	3/32"								
BS- ⁷ /16	7/16"	.005	9/16"	3/32"								
BS- 1/2	1/2" 9/16"	.005	9/16" 9/16" 9/16" 9/16"	3/32"								
BS- ³ /8 BS- ⁷ /16 BS- ¹ /2 BS- ⁹ /16 BS- ⁵ /8	⁹ /16"	.005 .005	3/8	1/8"								
DS- 3/8 RS- 3/4	5/8" 3/4"	.005	5/8" 5/8"	1/8" 1/8" 1/8" 1/8"								
BS- ³ / ₄ BS- ⁷ / ₈	3/4" 7/8"	.005	5/8"	1/8"								
BS- 1	1″	.005	5/8"	1/8"								
BS- 1 ¹ /4	1 1/4"	.005	5/8"	1/8"								
Brass Wir												
BB- 1/4	1/4"	.003	9/16"	3/32"								
BB- ⁵ /16	⁵ /16"	.003	⁹ /16"	3/32"								
BB- ³ /8	3/8"	.005	9/16"	3/32"								
DD 7/1/	7 / 1, "	.005	9 /1 /"	3 /00"								
BB- ⁷ /16 BB- ¹ /2	⁷ /16" 1/2"	.005 .005	⁹ /16" ⁹ /16"	3/32" 3/32"								
BB- ⁷ /8	7/8"	.005	5/8"	1/8"								
Nylon Fill												
BN- 1/4	1/4"	.010	9/16"	3/32"								
BN- ³ /8 BN- ¹ /2	3/8"	.010	9/16" 9/16"	3/32"								
RN- 1/2	1/2"	.010	9/16"	3/32"								
BN- ³ / ₄ BN- ⁷ / ₈	3/4"	.010	5/8"	1/8"								



		Fill :	Sizes				Catalog Numbers				
Brush Dia.	c.s.	s.s.	Brass	Nylon	Brush Part	Overall Length	Stainless	Carbon	Brass	Nylon	
1/4" 5/16" 3/8"	.006 .006 .006	.004 .004 .005	.005 .005 .005	.008 .010 .010	1 1/2" 1 1/2" 1 1/2"	4 1/2" 4 1/2" 4 1/2" 5"	83-S250 83-S312 83-S375 83-S437	83-C250 83-C312 83-C375 83-C437	83-B250 83-B312 83-B375 83-B437	83-N250 83-N312 83-N375 83-N437	
7/ ₁₆ " 1/2" 9/16" 5/8"	.006 .006 .006	.005 .006 .006	.005 .005 .005	.010 .010 .010 .012	1 1/2" 1 1/2" 1 1/2" 1 3/4"	5" 5" 5"	83-S500 83-S562 83-S625	83-C500 83-C562 83-C625	83-B500 83-B562 83-B625	83-N500 83-N562 83-N625	
3/4" 7/8" 1"	.008 .008 .008	.008	.008	.014 .014 .017	1 3/4" 2" 2"	5" 6"	83-S750 83-S875 83-S1000	83-C750 83-C875 83-C1000	83-B750 83-B875 83-B1000	83-N750 83-N875 83-N1000	
1 1/4" 1 1/2" 1 3/4" 2"	.010 .010 .010 .012	.010 .010 .010 .012	.010 .010 .010 .012	.022 .022 .022 .028	2 1/2" 2 1/2" 3" 3"	6" 6" 7" 7"	83-S1250 83-S1500 83-S1750 83-S2000	83-C1250 83-C1500 83-C1750 83-C2000	83-B1250 83-B1500 83-B1750 83-B2000	83-N1250 83-N1500 83-N1750 83-N2000	









► Series 84 - For Thru Holes

Ring handles may be cut off for power applications.

				Fill Sizes	;		Catalog Numbers						
Dia.	Brass	Carbon Steel	6-12 Nylon	Stainless Steel	Brush Part	Overall	Type 302 Stainless	Hi-Temp. Carbon	80/20 Brass	6-12 Nylon	Natural Bristle		
1/8"	.003	.003	.005	.003	1 1/4"	8"	84-S125	84-C125	84-B125	84-N125	84-H125		
3/16"	.003	.003	.005	.003	1 1/2"	8"	84-S187	84-C187	84-B187	84-N187	84-H187		
1/4"	.005	.006	.008	.004	2"	8"	84-S250	84-C250	84-B250	84-N250	84-H250		
5/16"	.005	.006	.008	.004	2"	8"	84-S312	84-C312	84-B312	84-N312	84-H312		
3/8"	.005	.006	.010	.004	2"	8"	84-S375	84-C375	84-B375	84-N375	84-H375		
⁷ /16"	.005	.006	.010	.004	2 1/2"	10"	84-S437	84-C437	84-B437	84-N437	84-H437		
1/2"	.005	.006	.012	.005	2 1/2"	10"	84-S500	84-C500	84-B500	84-N500	84-H500		
⁹ /16"	.005	.006	.012	.006	$2^{1/2''}$	10"	84-S562	84-C562	84-B562	84-N562	84-H562		
5/8"	.008	.008	.014	.008	2 1/2"	10"	84-S625	84-C625	84-B625	84-N625	84-H625		
3/4"	.008	.008	.017	.008	2 1/2"	10"	84-S750	84-C750	84-B750	84-N750	84-H750		
7/8"	.010	.010	.017	.010	3″	12"	84-S875	84-C875	84-B875	84-N875	84-H875		
ĺ″	.010	.010	.017	.010	3"	12"	84-\$1000	84-C1000	84-B1000	84-N1000	84-H1000		
1 1/8"	.010	.010	.017	.010	3"	12"	84-S1125	84-C1125	84-B1125	84-N1125	84-H1125		
1 1/4"	.010	.010	.022	.010	3"	12"	84-S1250	84-C1250	84-B1250	84-N1250	84-H1250		
1 3/8"	.010	.010	.022	.010	3"	12"	84-S1375	84-C1375	84-B1375	84-N1375	84-H1375		
1 1/2"	.010	.010	.022	.010	3"	12"	84-\$1500	84-C1500	84-B1500	84-N1500	84-H1500		
1.5/8''	.010	.010	.022	.010	$3^{1}/2''$	18"	84-S1625	84-C1625	84-B1625	84-N1625	84-H1625		
1 ³ /4" 2"	.012	.012	.022	.012	3 1/2"	18"	84-S1750	84-C1750	84-B1750	84-N1750	84-H1750		
2″′	.012	.012	.022	.012	3 1/2"	18"	84-S2000	84-C2000	84-B2000	84-N2000	84-H2000		
2 1/4"	.012	.012	.025	.012	4″	18"	84-S2250	84-C2250	84-B2250	84-N2250	84-H2250		
$2^{1/2''}$.012	.012	.025	.012	4"	18"	84-S2500	84-C2500	84-B2500	84-N2500	84-H2500		
$2^{3}/4''$.012	.012	.025	.012	4"	18"	84-S2750	84-C2750	84-B2750	84-N2750	84-H2750		
3″′	.012	.012	.025	.012	4"	18"	84-S3000	84-C3000	84-B3000	84-N3000	84-H3000		

► Metric Conversion Tables

Frac	tional Inche	s to Deci	mal Incl	nes and Milli	imeters	Inches to Millimeters					M	illimeter	s to Inche	s	
in.	in decimi.	mm	in.	in decimi.	mm	ins.	mm	ins.	mm	mm	ins.	mm	ins.	mm	ins.
1/64	0.015625	0.397	33/64	0.515625	13.097	1 1/32	26.194	2 1/32	51.594	1/4	0.0098	30	0.0098	61	2.4016
1/32	0.03125	0.794	17/32	0.53125	13.494	1 1/16	26.988	2 1/16	52.388	1/2	0.0197	31	1.2205	62	2.4409
3/64	0.046875	1.191	35/64	0.546875	13.891	1 3/32	27.781	2 3/32	53.181	3/4	0.0295	32	1.2598	63	2.4803
1/16	0.0625	1.588	9/16	0.5625	14.288	11/8	28.575	2 1/8	53.975	1	0.0394	33	1.2992	64	2.5197
5/64	0.078125	1.984	37/64	0.578125	14.684	1 5/32	29.369	2 5/32	54.769	2	0.0787	34	1.338	65	2.5591
3/32	0.09375	2.381	19/32	0.59375	15.081	1 3/16	30.162	2 3/16	55.562	3	0.1181	35	1.3780	66	2.5984
7/64	0.109375	2.778	39/64	0.609375	15.478	1 7/32	30.956	2 7/32	56.356	4	0.1575	36	1.4173	67	2.6378
1/8	0.125	3.175	5/8	0.625	15.875	1 1/4	31.750	2 1/4	57.150	5	0.1969	37	1.4567	68	2.6772
9/64	0.140625	3.572	41/64	0.640625	16.272	1 9/32	32.544	2 9/32	57.944	6	0.2362	38	1.4961	69	2.7165
5/32	0.15625	3.969	21/32	0.65626	16.669	1 5/16	33.338	2 5/16	58.738	7	0.2756	39	1.5354	70	2.7559
11/64	0.171875	4.366	43/64	0.671875	17.066	1 11/32	34.131	2 11/32	59.531	8	0.3150	40	1.5748	71	2.7953
3/16	0.1875	4.762	11/16	0.6875	17.462	1 3/8	34.925	2 3/8	60.325	9	0.3543	41	1.6142	72	2.8346
13/64	0.203125	5.159	45/64	0.703125	17.859	1 13/32	35.719	2 13/16	61.119	10	0.3937	42	1.6535	73	2.8740
7/32	0.21875	5.556	23/32	0.71875	18.256	1 7/16	36.512	27/16	61.912	11	0.4331	43	1.6929	74	2.9134
15/64	0.234375	5.953	47/64	0.734375	18.653	1 15/32	37.306	2 15/32	62.706	12	0.4724	44	1.7323	75	2.9528
1/4	0.25	6.350	3/4	0.75	19.050	1 1/2	38.100	2 1/2	63.500	13	0.5118	45	1.7717	76	2.9921
17/64	0.265625	6.747	49/64	0.765625	19.447	1 17/32	38.894	2 17/32	64.294	14	0.5512	46	1.8110	77	3.0315
9/32	0.28125	7.144	25/32	0.78125	19.844	1 9/16	38.688	2 9/16	65.088	15	0.5906	47	1.8504		
19/64	0.296875	7.541	51/64	0.796875	20.241	1 19/32	40.481	2 19/32	65.881	16	0.6299	48	1.8898		
5/16	0.3125	7.938	13/16	0.8125	20.638	1 5/8	41.275	2 5/8	66.675	17	0.6693	49	1.9291		
21/64	0.328125	8.334	53/64	0.828125	21.034	1 21/32	42.069	2 21/32	67.469	18	0.7087	50	1.9685		
11/32	0.34375	8.731	27/32	0.84375	21.431	1 11/16	42.862	2 11/16	68.262	19	0.7480	51	2.0079		
23/64	0.359375	9.128	55/64	0.859375	21.828	1 23/32	43.656	2 23/32	69.056	20	0.7874	52	2.0472		
3/8	.375	9.525	7/8	.875	22.225	1 3/4	44.450	2 3/4	69.850	21	0.8268	53	2.0866		
25/64	0.390625	9.922	57/64	0.890625	22.622	1 25/32	45.244	2 25/32	70.644	22	0.8661	54	2.1260		
13/32	0.40625	10.319	29/32	0.90625	23.019	1 13/16	46.038	2 13/16	71.438	23	0.9055	55	2.1654		
27/64	0.421875	10.716	59/64	0.921875	23.416	1 27/32	46.831	2 27/32	72.231	24	0.9449	56	2.2047		
7/16	0.4375	11.112	15/16	0.9375	23.819	1 7/8	47.625	2 7/8	73.025	25	0.9843	57	2.2441		
28/64	0.453125	11.509	61/64	0.953125	24.209	1 29/32	48.419	2 29/32	73.819	26	1.0236	58	2.2835		
31/32	0.46875	11.906	31/32	0.96875	24.606	1 15/16	49.212	2 15/16	74.612	27	1.0630	59	2.3228		
31/64	0.484375	12.303	63/64	0.984375	25.003	1 31/32		2 31/32	75.406	28	1.1024	60	2.3622		
1/2	0.5	12.700	1	1.0	25.400	2	50.800	3	76.200	29	1.1417				

► Series 85 Bottom End - For Closed Holes

							Catalog Numbers				
Dia.	Carbon Steel	Brass	Stainless Steel	6-12 Nylon	Brush Part	Overall	Type 302 Stainless	Hi Temp. Carbon	80/20 Brass	6-12 Nylon	Natural Bristle
1/8"			.002		1″	4"	85-S2-125				
1/8"		.003	.003	.005	1"	4"	85-S3-125		85-B125	85-N125	85-H125
5/32"		.003	.003	.005	1"	4"	85-S156		85-B156	85-N156	85-H156
3/16"		.003	.003	.005	1"	4"	85-S187		85-B187	85-N187	85-H187
7/32"		.003	.003	.008	1"	4"	85-S219		85-B219	85-N219	85-H219
1/4"	.006	.005	.004	.008	1 1/4"	4 1/2"	85-S250	85-C250	85-B250	85-N250	85-H250
9/32"	.006	.005	.004	.008	11/4"	4 1/2"	85-S281	85-C281	85-B281	85-N281	85-H281
5/16"	.006	.005	.004	.008	1 1/4"	4 1/2"	85-S312	85-C312	85-B312	85-N312	85-H312
11/32"	.006	.005	.004	.008	1 1/4"	4 1/2"	85-S344	85-C344	85-B344	85-N344	85-H344
3/8"	.006	.005	.004	.010	11/4"	4 1/2"	85-S375	85-C375	85-B375	85-N375	85-H375
13/32"	.006	.005	.004	.010	1 1/4"	4 1/2""	85-S406	85-C406	85-B406	85-N406	85-H406
7/16"	.006	.005	.004	.012	1 1/4"	4 1/2"	85-S437	85-C437	85-B437	85-N437	85-H437
15/32"	.006	.005	.005	.012	1 ¹ /4" 1 ¹ /2"	4 1/2"	85-S469	85-C469	85-B469	85-N469	85-H469
1/2"	.006	.005	.005	.012	1 1/2"	5″	85-S500	85-C500	85-B500	85-N500	85-H500
9/16"	.006	.005	.006	.014	$1^{1/2''}$	5"	85-S562	85-C562	85-B562	85-N562	85-H562
⁵ /8" 11/16"	.008	.008	.008	.014	11/2"	5"	85-S625	85-C625	85-B625	85-N625	85-H625
11/16"	.008	.008	.008	.014	11/2"	5"	85-S687	85-C687	85-B687	85-N687	85-H687
3/4" 13/16"	.008	.008	.008	.017	11/2"	5"	85-S750	85-C750	85-B750	85-N750	85-H750
13/16"	.010	.010	.010	.017	11/2"	6"	85-S812	85-C812	85-B812	85-N812	85-H812
7/8"	.010	.010	.010	.017	11/2"	6"	85-S875	85-C875	85-B875	85-N875	85-H875
15/16"	.010	.010	.010	.017	$1^{1}/2''$	6"	85-S937	85-C937	85-B937	85-N937	85-H937
]"	.010	.010	.010	.017	2"	6"	85-\$1000	85-C1000	85-B1000	85-N1000	85-H1000
1 1/4"	.010	.010	.010	.022	21/2"	61/2''	85-S1250	85-C1250	85-B1250	85-N1250	
1 1/2"	.010	.010	.010	.022	21/2"	6 ¹ /2"	85-S1500	85-C1500	85-B1500	85-N1500	
$\frac{1^{3}}{4''}$.012	.012	.012	.022	3" 3"	7″	85-\$1750	85-C1750	85-B1750	85-N1750	
	.012	.012	.012	.022		8" 9"	85-S2000	85-C2000	85-B2000	85-N2000	
2 ¹ /2"	.012	.012	.012	.025	3 ¹ /2" 4"		85-S2500	85-C2500	85-B2500	85-N2500	
<u>J</u>	.012	.012	.012	.025	4	10"	85-S3000	85-C3000	85-B3000	85-N3000	





Usually cut for power Add "RH" to Cat No. for Ring Handle. Add "WH" to Cat.No. for Plastic Handle Heavy Duty Style Available on Request Consult factory for Price and Availability

► Series 86 - Tufted End Brushes

Available on Special Order.

Used in clean-room operations.

Made with loop handles and stainless steel or nylon fill.

Tied tufts prevent scratches by the stem ends.

Contact factory with your specification.



Series 87 - Center Brushes

Available on Special Order.

Power one end - Bearing the other. Use in automated set-ups. Contact factory with your specifications.







Available on Special Order.

Custom made to your tapered requirements. For power operation or handle may be added for hand use. Contact factory with your specifications



1/2" to 4" diameters

Four wire single spiral with or without pipe nipple. Recommended for removing soft deposits (mud, algae etc.) in straight tubes. Available in Stainless Steel, Carbon Steel, 6-12 Nylon and Brass.

 $\frac{5}{16}$ -18 I.D. threaded nipple on $\frac{1}{2}$ diameter.

1/8" Pipe Nipple on 3/4" diameter.

1/4" Pipe Nipple on 7/8" diameter and larger.

Pipe nipples will be attached unless otherwise specified

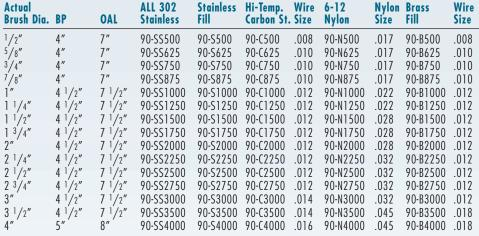



Four wire, Double Spiral, with or without nipple. $\frac{5}{16}$ -18 I.D. threaded nipple on $\frac{1}{2}$ diameter.

1/8" Pipe Nipple on 3/4" diameter.

1/4" Pipe Nipple on 7/8" diameter and larger.

Nipples will be attached unless otherwise specified.





Series 92 - Adaptor Type

8-32 Thread

Actual Brush Dia.	Stainless Fill	Hi-Temp. Carbon St.	6-12 Nylon	Brass Fill
5/16"	92-S312	92-C312	92-N312	92-B312
11/32" 3/8"	92-S344	92-C344	92-N344	92-B344
3/8"	92-S375	92-C375	92-N375	92-B375
⁷ / ₁₆ "	92-S437	92-C437	92-N437	92-B437
1/2"	92-S500	92-C500	92-N500	92-B500
7/16" 1/2" 9/16"	92-S562	92-C562	92-N562	92-B562
19/32"	92-S594	92-C594	92-N594	92-B594







	Strip	Brus	hes
--	-------	------	-----

Catalog Number	Overall Trim	Fill Material	Length	Channel
S-15-06	1 1/2"	.006 Crimped Steel Wire	72"	7
S-15-08	1 1/2"	.008 Crimped Steel Wire	72"	7
S-15-10	1 1 ['] /2"	.010 Crimped Steel Wire	72"	7
S-15-14	1 1/2"	.014 Crimped Steel Wire	72"	7
S-25-06	2 1/2"	.006 Crimped Steel Wire	72"	7
S-25-10	2 1/2"	.010 Crimped Steel Wire	72"	7
S-25-14	2 1/2"	.014 Crimped Steel Wire	72"	7
S-2-T	2″′	Tampico	72"	7
S-3-T	3"	Tampico	72"	7
S-2-08N	2"	.008 Crimped Black Nylon	72"	7
S-2-10N	2"	.010 Crimped Black Nylon	72"	7
S-2-12N	2"	.012 Crimped Black Nylon	72"	7
S-2-14N	2"	.014 Crimped Black Nylon	72"	7
S-3-20N	3"	.022 Crimped Black Nylon	72"	7
S-1-HH	1"	Stiff Black Horsehair	72"	7
S-25-HH	2 1/2"	Stiff Black Horsehair	72"	7
S-35-Poly Mix	3 1/2"	.014/.030 Polypropylene Mix	46 1/2"	7
S-5-35 Poly	5"	.035 Crimped Polypropylene	60"	12

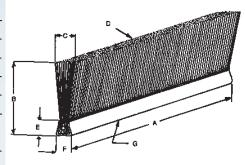


Minimums may apply.

► Custom Strip Brush Specifications

Please Provide All Dimensions

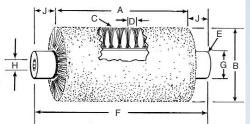
Application:			
Quantity:			
A. Brush Length:		E. Backing Height:	
B. Brush Overall Trim:		F. Backing Width:	
C. Brush Face (if applicable):		G. Backing Material:	
D. Fill Material			
Type: (nylon, poly, wire, etc.)	Diameter:	H. Backing Ends Deburred:	
(nylon, poly, wire, etc.)			(Yes or No)
Color:	Style:		
	(crimped	or level)	
Strip Sizes Available			

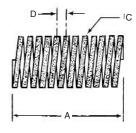


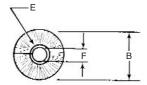
Strip Sizes Available

Channel No.	Unformed Strip Width	Approximate Width	Formed Dimensions Height
12	1 1/2"	35/64"	9/16"
10	1 ¹ /4"	7/ ₁₆ "	5′/32″
8	1″′	⁵ /16"	3′/8″
7	7/8"	⁵ /16"	⁵ /16"
5	5′/8″	7/32"	1'/4"
4	1/2"	3/16"	3 ['] /16"
3	³/ ₈ "	⁵ /32"	5/32"









► Radial Coil Brushes	
Please Provide All Dimensions Application:	
Ougstitu	
Quantity:	
A. Brush Face:	
	J. Set back (if required):
	K Method Brush is Fastened to Core:
Type: Diameter:	☐ Tangs ☐ J-Bolts ☐ Weld
Color: Style:	Other Other
(crimped	or level) L. Operating RPM:
D. C. il Constitution	M. W. L. o. D A I'm t
D. Coil Spacing E. Core Material: Steel Aluminum	M. Wet or Dry Application:
Stainless Other	N. Additional Information:
F. Core Length:	
G. Core O.D.:H. Bore & Key Size:	
Application:	
Quantity:	
A. Brush Face:	
B. Brush O.D.:	
C. Fill Material:	H. Wet or Dry Application:
(nylon, poly, wire, etc.)	I. Additional Information:
Color: Style:	
(crimped	or level)
D. Coil Spacing	
E. Backing Strip Size & Material:	

Catalog Number	Number of Rows	Block Width	Overall Length	Trim Length
arbon Steel Wi		- "	200/#	20/ "
B-40 B-41	3 x 19 4 x 19]"] 1/8"	13 ³ /4" 13 ³ /4"	1 3/16" 1 3/16"
B-47 w/ scraper	4 x 17	1 1/8"	14"	1 3/16" 1 3/16" 1 3/16"
B-25	3 x 10	7/8″	12"	1 3/16"
Stainless Steel V	/ire]"	10 2 /."	1 2 /. /"
B-740 B-741	3 x 19 4 x 19	1 1/8"	13 ³ /4" 13 ³ /4"	1 ³ /16" 1 ³ /16"
Bronze Wire			·	,
B-840	3 x 19	1"	13 3/4"	1 3/16"
Nylon BN-49	4 x 19	1 1/8"	13 3/4"	1"
Tampico Fibre	4 1 1 /	1 '/ 8	10 %	
BT-49	4 x 18	1 1/8"	13 3/4"	1"
Platers Fine Wir				
. 006 Stainless S B-39S	teel Wire 3 x 19	1 <i>/</i> /" (u	rved handle	
B-49S	4 x 19		rved handle	
B-46S	4 x 16		oe handle	
.006 Brass Wire	2 10	10 2 /	" C I b II.	
B-39B B-49B	3 x 19 4 x 19	13 ³ /4 13 3/ ₄	" Curved handle " Curved handle	
B-46B	4 x 16	10 1/4	" Shoe handle	
➤ Shoe Han	dle			
Carbon Steel Wii	·e			
B-688	1 x 16	³ /8" 1 ¹ /8"	10 "	3/4"
B-44 B-52	4 x 16 2 x 17		10 ¹ /4" 10 "	³ /4" 1 ³ /16" 1 ¹ /4"
Stainless Steel V		/ -	10	1 / 4
B-744	4 x 16	1 1/8"	10 1/4"	1 3/16"
Bronze Wire		. 1 /		
B-844	4 x 16	1 1/8"	10 1/4"	1 3/16"
► Block Bru	sh			
Fine Brass Scrub				
B-210	4 x 11	1 1/8" 2 1/2"	3 ¹ /4" 4 ¹ /4"	⁹ /16" 3/4"
B-767 HH Border Stiff Brass Scrub	10 x16	/	4 1/4	3/4
Stitt Brass Scrub B-61	9 x 10	anale 2 ⁵ /8"	8 7/8"	5/8"
Chip Removal Br		wire, loop handle	,	,
B-200		1 1/4"	5 1/2"	1 1/2"

► Tooth Brush Style

Hand-Drawn-Wire Fill

Handle Material	Handle Width	.006 Stainless	.018 Nylon	.006 Brass
No. 93-A Laminated Hardwood Plywood	1/4" 3/8" 1/2"	93A-S250 93A-S375 93A-S500	93A-N250 93A-N375 93A-N500	93A-B250 93A-B375 93A-B500
Staple Set in Poly	Handle-7 1/4	Staple Set in V	Wood Handle	
No 93-AP	NA Stainlass V	Vira fill	No 93-AW OO	NUYCC E!II

Staple Set in Poly Handle-7 1/4" OAL

No. 93-AP

No. 93 APB

No. 93 APB

No. 93 APH

No. 93 APH

No. 93-APP

No. 93-APP

No. 93 APH

No. 93-APP

No. 93 APH

No. 93 APN

No. 91 APN

No. 93 APN

No. 91 APN

No. 93 APN

No. 9



B-47









93-AP













	3araa	ıe &	Patio S	Swee	pina
	-				

Catalog	Block	Fill	Trim	Suggested
Number	Size	Material	Length	Handle
Ruffneck-18	18"	Palmyra	4"	H-19
Ruffneck-24	24"	Palmyra	4"	H-19

► Fine Sweeping

Breakers-Tampico	18"	Tampico	3″	H-250
Weldon	24"	Tamplene Center	3"	H-250
		w/ Synthetic and		
		horsehair border		

▶ Deck Brushes

Roma-10	10"	Palmyra	2"	H-25
Roma-14 w/squeegee	14"	Palmyra	2"	H-25

► Window Brushes

	Niaara	8"	Horsehair blend	2 1/2"	H-25
--	--------	----	-----------------	--------	------

► Scrub Brushes

Eveready	8″	Palmyra	1"
Bluejay [*]	9″	White Tampico	1 1/8"
Sea Gull S/H	5 1/2 x 5 1/2"	Palmyra ·	2"
Sea Gull L/H	$5^{1/2} \times 5^{1/2}$ "	Palmyra	2"
622-S/H	5 x 5"	Prolene Plastic	2"
622-L/H	5 x 5"	Prolene Plastic	2"

► Counter Brush

/· 0	0.11	0 1 1 1 1	0.1/.//
Kina-8	ď	Horsehair blend	2 1/2"

► Handles

All Handles Sold Separately - Handles suggested are 5"

Catalog Number	Diameter	Length	Handle Finish	Handle End
H-250	15/16"	5′	clear lacquered	threaded metal tip
H-251	15/16"	6'	clear lacquered	threaded metal tip
H-25	1 1/8"	5′	sanded finish	tapered end
H-30	1 1/8"	6′	sanded finish	tapered end
H-19	15/16"	5′	clear lacquered	threaded end

► Natural Bristle Varnish Brushes

Catalog Number	Size	Length	Width	Pack	Trim Style	Handle	Ferrule
601W	* 1/2"	$1^{3}/4''$	⁵ /16"	36	Square	Unfinished Wood	Bright Tin
	* 1/2" * 2 1/2" * 3"	1 3/4" 1 11/16" 2"	⁵ /16"	24 24			
	* 3"	1 11/16"	5/16"				
	* 4"	2"	11/16"	6			
601G	1/2"	1 1/2"	1/4"	36	Square	Unfinished Wood	Bright Tin
	1′″	1 1/2" 1 5/8" 1 5/8"	5/16" 5/16" 5/16"	36			· ·
	1 1/2"	1 5/8"	5/16"	36 36			
	2″	1 5/8"	⁵ /16"	36			
	2 ¹ /2" 3"	1 3/4"	3/8" 3/8"	12			
		1 3/4"	3/8"	12			
	4"	$1^{3}/4''$	3/8"	12			



► Black China Bristle Sash Brushes

Catalog Number	Size	Length	Width	Pack	Trim Style	Handle	Ferrule
1292 Angle Sash	* 1 1/2" * 2" * 2 1/2"	2 1/4" 2 1/2" 2 3/4"	7/16" 1/2" 1/2"		Chisel	Wood	Nickel Tin
1202 Sash	* 1 1/2" * 3"	2 ³ /4" 3 ¹ /2"	1/2" 11/16"		Chisel	Wood	Nickel



*Discontinued when stock is depleted All American made except 601-G.





► Acid Brush, Throw-Away Type

#0	1/4"	6" OAL
#1	3/8"	6" OAL
#2	1/2"	6" OAL
#3	9 ['] /16"	6" OAL

Finest horse hair fill, tinned metal handle. Nylon available



► Economy Paint Touch-Up

Style 4843 / Size $^1/^4{''}$ Flat Camel Hair Style 1091 / Size 1 Camel Hair



Lens Cleaning Brushes

*Style 701 / Round Table Camel Hair 1" wide Ltd



PS-1 Potash Swab, 4 rows by 13" handle CS-1 Twisted-in-wire cotton Swab 3" dia. by 3" BP x 16" CS-2 Twisted-in-wire cotton Swab 2" dia. by 3" BP x 11" $^{\circ}$

CS-3 Economy style twisted in wire cotton swab 2" dia. by 3" BP x 11"




Electronics Applicator Brush

.003 Natural Nylon Fill. 1/8" SS Stem with Delrin Handle 5130-1 Straight 5130-2 90 Degree



^{*} Discontinued when stock is depleted





Δ	I
Abrasive Nylon Brushes	Lens Brushes
Abrasive Products6—19	
Accessories	M
For the Flex-Hone® Tool13	Magnatest Powder25
for Maintenance Brushes50	Maintenance Brushes50
for Power Brushes41	Mandrel Mounted Copper Centers38
Acid Brushes21, 52	Mini Grinder Cup and Wheel Brushes40
Adaptors	Miniature Twisted Wire Brushes15, 42
Angular Sash Brushes51	
Artist Brushes52	N
	NamPower17
B	Nylon Wheel Brushes32
Bench Dusters	
Booklets5	
Brass Wire Products (Brass/Bronze):	Oil Gallery Brushes
Cup, End, Scratch, Twisted Wire & Wheel Brushes30, 34-35, 42-46, 49	Oil Line Brushes
Butcher Block Brushes	Open Deburring Brushes
Butterfly Brushes43	Ordering Information2
	P
Cable Twist-End, Cup & Wheel Brushes28-29, 34-35, 37	Paint Brushes21, 51, 52
Center Brushes	Parts Wash Brushes
Circular Flare Brushes	Paste & Glue Brushes
Condenser Brushes	Pencil End Brushes. 42
Copper Center Brushes	Pilot Bonding Brushes. 39
Encapsulated	Pipe Cleaning Brushes
Mandrel Mounted	Pipeline Flue Brushes
Nylon	Platers Brushes
Tampico	Power Brush Engineering Guide
Wire, Carbon & Stainless33	Push Brooms. 50
Counter Dusters50	
Copper Cleaning and Seating Brushes23	R
Cross-Hole Deburring15-16, 42	Radial Coil Brushes48
Cup Brushes	
Bronze Wire34-35	\$
Crimped Wire34	Safety Information
Encapsulated39	Sash Brushes51
Knot Type34-35	Scrub Brushes
Small Diameter	Spark Plug Brushes21
Custom Auto & Diesel Brushes23, 24, 25, 26	Spoke Brushes
Cylinder Washing Brush13	Stinger Bead Brushes
	Strip Brushes
Dadi Darahas	Swab Brushes
Deck Brushes	•
Deep Well End Brushes	Tampico Brushes32
Display Packaged Items	Tapered Brushes
υιορίας ταικάθοα ποιπο17, 20, 21	Terminology
r .	Thread Cleaning Brushes
Encapsulated	Throw-Away Paint Brushes
Cup, End & Wheel Brushes	Tube Brushes
End Brushes	Tufted End Brushes
LIN DIOSINOS 11, 00, 07	Twisted-in-Wire Brushes
F	
Flare Brushes27	V
Flex-Hone® for Firearms	Valve Guide Brushes
Flat Sash Brushes	
Flex-Hone® Oil	W
Flex-Hone® Tool6-13	Wheel Brushes14, 19, 28-33
Flex-Hone® for Rotors11	Window Brushes50
Floor Brushes50	
Flue Brushes46	
_	
H	
Hand Scratch Brushes	











BRUSH RESEARCH MANUFACTURING CO., INC.

4642 East Floral Drive, Los Angeles, California 90022 • P: 323.261.2193 • F: 323.268.6587 E-Mail sales@brushresearch.com • www.brushresearch.com • www.flex-hone.com