

# Cisco ONS 15454 M6 Multiservice Transport Platform

# **Product Overview**

The Cisco<sup>®</sup> ONS 15454 M6 Multiservice Transport Platform (MSTP) sets the industry benchmark for compact, simple, fast, and intelligent dense wavelength-division multiplexing (DWDM) solutions. Its small form, simplicity, unique set of integrated features, and low power consumption reduce capital and operational expenditures. The Cisco ONS 15454 M6 MSTP (Figure 1) is compatible with the existing portfolio of MSTP line cards, thereby offering a multitude of MSTP applications in a smaller footprint. From edge aggregation solutions with the integrated AC power module to metro core applications with reconfigurable optical add/drop multiplexers (ROADMs) with optical service channel (OSC), the flexible Cisco ONS 15454 M6 supports a broad range of solutions.

Figure 1. Cisco ONS 15454 M6 Multiservice Transport Platform (with front cover (left), without front cover (right))



## **Key Features and Benefits**

The Cisco ONS 15454 M6 chassis has two slots for redundant control cards and six slots for service cards. These six line card slots provide increased power and cooling capability over the original Cisco ONS 15454 chassis, and a usable high-speed backplane for future applications. The Cisco ONS 15454 M6 can be configured with integrated and redundant DC or AC power inputs. A single power module could be used for low-power and low-cost configurations. The DC power module has connectors for both ANSI or ETSI style battery and battery return connections, making it universal. The AC power module has a single input and is universal in that it accepts a power input ranging from 110 VAC to 240 VAC, 50 Hz to 60 Hz.

The Electrical Connection Unit (ECU, Figure 3) is a narrow, front-facing termination panel for all your management, alarm, and multi-shelf connections. With all connections to the Cisco ONS 15454 M6 being front-facing, this platform is ideal for cabinet installations and ETSI front connection requirements, making this a truly global platform.

Although the node can be configured with redundant control or processor cards, simplex mode or single control card operation is permitted. The Cisco ONS 15454 M6 has a built-in memory module to back up the software package, IP address, and circuit database, making simplex mode more attractive in cost-sensitive applications. This built-in backup memory improves mean time to repair (MTTR) and increases operational simplicity. Also new to the Cisco ONS 15454 M6 is the ability to connect, via USB, up to six Cisco ONS passive devices for inventory management. Some Cisco ONS 15216 passive devices, such as the single-module ROADM patch panel, have an EEPROM in the device that can be readable by the Cisco ONS 15454 M6 and therefore will show up in the Cisco Transport Controller inventory management pane.

The Cisco ONS 15454 M6 MSTP can be mounted in 19-, 21-, or 23-inch racks/cabinets and has brackets with integrated air deflectors to support the following options. With 19-inch brackets, the airflow is right to left. With 21-inch brackets, airflow can be selected as right to left; or right front in, and left front out; or left up out, or left back out. With 23-inch brackets, airflow is from right front in to left back out.

The Cisco ONS 15454 M6 MSTP has a single high-capacity fan tray assembly where the three fans are individually monitored and controlled. In the unlikely event that a single fan fails, the user will receive a fan fail alarm and the other fans will increase in speed to provide sufficient airflow to allow the user time to safely replace the fan tray.

Specifically designed for these new platforms are new control cards that consolidate the functions of the control card, optical service channel (OSC) termination, multi-shelf switch, and increased alarms into just one card. All MSTP applications that were possible with the original 12-service-slot MSTP chassis are now supported in the more compact and feature-rich M6 chassis. The OSC now also supports Fast Ethernet and Gigabit Ethernet connections, in addition to OC-3/STM-1, providing the user with more bandwidth for use with the User Data Channel.

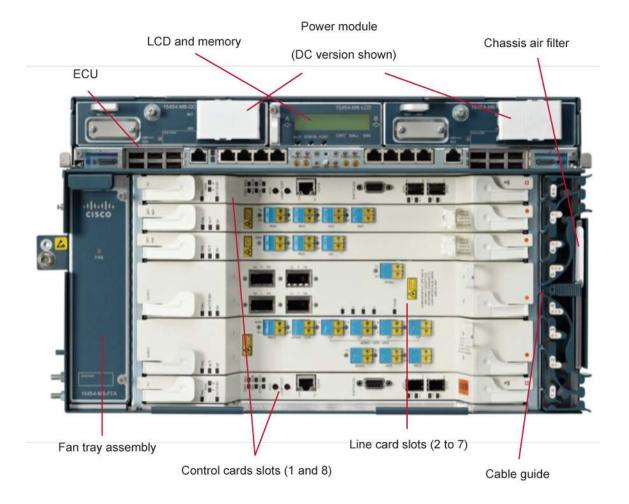
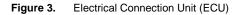



Figure 2. Cisco ONS 15454 M6 MSTP Modules





The Cisco ONS 15454 M6 MSTP platform provides capital and operational efficiency by addressing the increasing demand for bandwidth and multiple services at the edge of the network. It uses the existing Cisco Transport Controller management and integrates well with other optical transport platforms. With innovative technology, the Cisco ONS 15454 M6 MSTP pushes intelligence to the edge of the network, thus allowing the optimization of next-generation networks across multiple layers and removing costly Optical-Electrical-Optical (OEO) devices for network segmentation or regeneration.

The Cisco ONS 15454 M6 MSTP carries on the existing features like multilayer graphical network, node, and card visibility; A-to-Z network-based service provisioning; and graphical software wizards to simplify and speed user operations for such tasks as initial network turn-up; service provisioning; and network, node, and bandwidth upgrades. The Cisco ONS 15454 M6 MSTP takes advantage of the embedded software architecture and control plane to introduce a level of operational simplicity unheard of in DWDM networks.

In addition to the integrated software features, the Cisco ONS 15454 M6 MSTP is supported by an easy-to-use but powerful network design tool, the Cisco Transport Planner. The Cisco Transport Planner is a user-friendly, Javabased application (fully developed and tested by Cisco) for modeling and optimizing DWDM networks based on the user's network parameters.

# **Topology Flexibility**

One recent core network trend is the consolidation of multiple Layer 2/3 networks into a single IP/Multiprotocol Label Switching (IP/MPLS) infrastructure. In spite of this Layer 2/3 convergence, however, the underlying transport layer (Layer 1) of many service provider core networks has continued to use SONET/SDH. This has remained largely the case in many service provider networks globally today, creating OpEx and CapEx concerns for service providers as well as the challenges of profitability and return on investment. Some network inefficiencies result from the way core transport networks are built out today to support the IP or service layer over the SONET/SDH layer, supported by an underlying DWDM infrastructure. The OEO conversions and the associated electrical processing driven by the layered network architecture result in an additional cost in terms of space, because many racks of shelves may be required in a service provider POP, as well as additional power and cooling that is necessary because of the active electronics components that they contain.

The Cisco ONS 15454, ONS 15454 M6, and ONS 15454 M2 MSTP chassis can be configured to support any edge, metro, regional, or core DWDM topology, allowing a unified solution to be used for the overall network, independently from the topology and reach. The ultimate topology flexibility is achieved through a set of fully reconfigurable optical add/drop multiplexers (ROADMs). Multi-degree ROADMs (2 through 8 degrees of freedom) allow wavelengths to remain in the optical domain while being passed from one ring or network segment to another, further eliminating the need for OEO conversions and utilizing the ability of core routers to initiate DWDM-compatible wavelengths.

The Cisco ONS 15454 M6 MSTP with the SM-ROADM offers a tremendous decrease in footprint, power requirements, and patch cable complexity over the first-generation ROADMs.

## **Product Specifications**

Table 1 lists the modules that make up the Cisco ONS 15454 M6 MSTP.

## Table 1. Cisco ONS 15454 M6 Modules

Module	Unit Name	
Common Equipment for the Cisco ONS 15454 M6		
Shelf assembly	15454-M6-SA	
Chassis door	15454-M6-DR	
Fan-tray assembly	15454-M6-FTA	
Chassis air filter	15454-M6-FTF	
External connection unit	15454-M6-ECU	
Integrated multi-shelf connection		
Element Management Solution connection		
User Data Channel connection		
Voice-over-IP connection		
Alarms connection		
USB connection to passive Cisco ONS devices for inventory management		
BITS 1 and BITS 2 input and output (ANSI and ETSI)		
LCD Status and Backup Memory	15454-M6-LCD	
Power options		
DC Power module with ANSI and ETSI connectors	15454-M6-DC	
AC Power module with universal IEC power connector	15454-M6-AC	
Brackets and air deflectors		
19-in. version	15454-M6-BRKT19	
21-in. version	15454-M6-BRKT21	
23-in. version	15454-M6-BRKT23	
Common Equipment for the Cisco ONS 15454 M6 and M2		
Transport Node Controller card (TNC)	15454-M-TNC	
Transport Shelf Controller card (TSC)	15454-M-TSC	
Slot filler cards		
Line card blank	15454-BLANK	
Line card slot detectable filler	15454-M-FILLER	
Control card slot detectable filler	15454-M-T-FILLER	
ONS 15454 M6 Power module blank filler	15454-M6-PWRFLR	

Table 2 provides details about physical and operational parameters of the Cisco ONS 15454 M2 MSTP.

Table 2.	Product Specifications
----------	------------------------

Item	Specification
Power requirements	Maximum
M6 Fan Tray Assembly	120W
M6 AC power module	500W
M6 DC power module	40W
Physical dimensions	
Rack mounting	19-in. or 23-in. EIA rack mounting
	600mm or 19-in. rack mounting or 21-in. cabinet mounting
Shelf assembly	
15454 M6 shelf assembly	10.45 in (H) x 17.45 in (W) x 11.02 in (D)
	265.4 mm (H) x 443.3 mm (W) x 280 mm (D)

Item	Specification
Environmental conditions	
Storage temperature	-40 to 70°C (-40 to 158°F)
Operating temperature	
Normal	0 to 55°C (32 to 131°F)
Short term <sup>1</sup>	−5 to 55ºC (23 to 131ºF)
Relative humidity	
Normal	5 to 85%, non condensing
Short term <sup>2</sup>	5 to 90% but not to exceed 0.024 kg water/kg of dry air

1. Short-term refers to a period of not more than 96 consecutive hours and a total of not more than 15 days in 1 year. (This refers to a total of 360 hours in any given year, but no more than 15 occurrences during that 1-year period.)

# **Regulatory Standards Compliance**

Table 3 summarizes regulatory standard compliance and agency approvals.

Table 3.	Regulatory	Standard Compliance	and Agency Approvals
----------	------------	---------------------	----------------------

ANSI (15454) System	ETSI (15454E) System
Supported Countries	
Canada     United States	Europe     Latin America
• Korea	<ul><li>Japan</li><li>Asia Pacific</li></ul>
	Middle-East and Africa
EMC (Class A)	
<ul> <li>ICES-003 Issue 4 (2004)</li> <li>GR-1089-CORE, Issue 4 (Type 2 and Type 4 equipment)</li> <li>GR-1089-CORE – Issue 03 (Oct 2002) (Objective O3-2 – Section 3.2.1 – Radiated Emissions requirements with all doors open)</li> <li>FCC 47CFR15, Class A subpart B (2006)</li> </ul>	<ul> <li>EN 300 386 v1.3.3 (2005) and v1.4.1 (2007)</li> <li>CISPR 22 – Fifth edition (2005-04) Class A and the amendment 1 (2005-07)</li> <li>CISPR 24 – First edition (1997-09) and amendment 1 (2001-07) and amendment 2 (2002-10).</li> <li>EN 55022:1998 Class A – CENELEC Amendment A2:2003</li> <li>EN 55024:1998 – CENELEC Amendment A1:2001 and Amendment A2:2003</li> <li>Resolution 237 (Brazil)</li> <li>VCCI V-3/2006.04</li> <li>EN 61000-6-1:2001</li> <li>EN 61000-6-2:1999</li> </ul>
Safety	
<ul> <li>UL/CSA 60950 -1 First Edition (2003)</li> <li>GR-1089-CORE , Issue 4 (Type 2 and Type 4 equipment)</li> </ul>	<ul> <li>UL/CSA 60950 -1 First Edition (2003)</li> <li>IEC 60950-1 (2001/10)/Amendment 11:2004 to EN 60950-1:2001, 1st Edition (with all country deviations)</li> </ul>
Environmental	
• GR-63-CORE, Issue 3 (2006)	<ul> <li>ETS 300-019-2-1 V2.1.2 (Storage, Class 1.1)</li> <li>ETS 300-019-2-2 V2.1.2 (Transportation, Class 2.3)</li> <li>ETS 300-019-2-3 V2.1.2 (Operational, Class 3.1E)</li> <li>EU WEEE regulation</li> <li>EU RoHS regulation</li> </ul>
Power & Grounding	
GR-1089-CORE, Issue 4	• ETS 300 132-2
Optical Safety	
<ul> <li>EN or IEC-60825-2 Third edition (2004-06)</li> <li>EN or IEC 60825-1 Consol. Ed. 1.2 – incl. am1+am2 (2001-0</li> <li>21CFR1040 (2004/04) (Accession Letter and CDRH Report)</li> <li>IEC-60825-2 Third edition (2004-06)</li> <li>ITU-T G.664 (2006)</li> </ul>	

ANSI (15454) System	ETSI (15454E) System
Miscellaneous	
Acoustic Noise	
<ul> <li>GR-63-CORE, Issue 3 (2006)</li> </ul>	
<ul> <li>ETS 300 753 ed.1 (1997-10)</li> </ul>	
<ul> <li>Rain, Sand, Dust and Moisture Proofing</li> </ul>	
<ul> <li>AS 1939-1990, 4.2, IP 53</li> </ul>	
<ul> <li>Mechanical Shock &amp; Bumps</li> </ul>	
• AS1099- 2.27	
<ul> <li>Customer specific requirements</li> </ul>	
<ul> <li>AT&amp;T Network Equipment Development Standards (NEDS)</li> </ul>	b) Generic Requirements, AT&T 802-900-260
SBC TP76200MP	
Verizon SIT.NEBS.NPI.2002.010	

#### **Ordering Information**

To place an order, visit the Cisco Ordering home page. To download software, visit the Cisco Software Center.

Table 4 provides ordering information.

#### Table 4. Ordering Information

Product ID	Description
Common Equipment	
15454-M6-SA=	Shelf assembly, Cisco ONS 15454 M6
15454-M6-DR=	Chassis Door, Cisco ONS 15454 M6
15454-M6-FTA=	Fran Tray assembly, Cisco ONS 15454 M6
15454-M6-FTF=	Chassis Air Filter, Cisco ONS 15454 M6
15454-M6-DC=	DC Power Supply Module, Cisco ONS M6
15454-M6-AC=	AC Power Supply Module, Cisco ONS M6
15454-M6-PWRFLR=	Power Module blank filler, Cisco ONS 15454 M6
15454-M6-ECU=	External Connection Unit, Cisco ONS 15454 M6
15454-M6-LCD=	LCD and Memory, Cisco ONS 15454 M6
15454-M6-BRKT19=	19-in. Brackets, Cisco ONS 15454 M6
15454-M6-BRKT21=	21-in. Brackets and Air deflector, Cisco ONS 15454 M6
15454-M6-BRKT23=	23-in. Brackets and Air deflector, Cisco ONS 15454 M6
15454-M-SHIPKIT=	Shipkit, Cisco ONS 15454 M6 and Cisco ONS 15454 M2
15454-M-TNC-K9=	Transport Node Controller
15454-M-TSC-K9=	Transport Shelf Controller
15454-BLANK=	Shelf slot-filler panel, fits any slot in Cisco ONS 15454 ANSI shelf assembly
15454-M-FILLER=	Shelf line-slot filler card, fits line-card slots in Cisco ONS 15454 M6 and ONS 15454 M2 chassis
15454-M-T-FILLER=	Shelf control-slot filler card, fits control-card slots in Cisco ONS 15454 M6 and ONS 15454 M2 chassis

## Warranty

The following are warranty terms that apply to the Cisco ONS 15454 M6 MSTP as well as services you may use during the warranty period. Your formal Warranty Statement appears in the Cisco Information Packet that accompanies your Cisco product.

- Hardware Warranty Duration: Five (5) Years
- Software Warranty Duration: One (1) Year
- Hardware Replacement, Repair, or Refund Procedure: Cisco or its service center will use commercially
  reasonable efforts to ship a replacement part for delivery within fifteen (15) working days after receipt of the
  defective product at Cisco's site. Actual delivery times of replacement products may vary depending on
  Customer location.

Product warranty terms and other information applicable to Cisco products are available at: <a href="http://www.cisco.com/go/warranty">http://www.cisco.com/go/warranty</a>.

#### Service and Support

Cisco Services make networks, applications, and the people who use them work better together.

Today, the network is a strategic platform in a world that demands better integration between people, information, and ideas. The network works better when services, together with products, create solutions aligned with business needs and opportunities.

The unique Cisco Lifecycle approach to services defines the requisite activities at each phase of the network lifecycle to help ensure service excellence. With a collaborative delivery methodology that joins the forces of Cisco, our skilled network of partners, and our customers, we achieve the best results.

#### For More Information

For more information about the Cisco ONS 15454 Multiservice Transport Platform, contact your local account representative or visit Cisco at <u>www.cisco.com/go/optical</u> or <u>www.cisco.com/go/IPoDWDM</u>.

...... CISCO

Americas Headquarters Cisco Systems, Inc. San Jose, CA Asia Pacific Headquarters Cisco Systems (USA) Pte. Ltd. Singapore Europe Headquarters Cisco Systems International BV Amsterdam, The Netherlands

Cisco has more than 200 offices worldwide. Addresses, phone numbers, and fax numbers are listed on the Cisco Website at www.cisco.com/go/offices.

CCDE, CCENT, CCSI, Cisco Eos, Cisco Explorer, Cisco HealthPresence, Cisco IronPort, the Cisco logo, Cisco Nurse Connect, Cisco Pulse, Cisco SensorBase, Cisco StackPower, Cisco Stadum/Vision, Cisco TelePresence, Cisco TrustSec, Cisco Unified Computing System, Cisco WebEx, DCE, Flip Channels, Flip for Good, Flip Mino, Flipshare (Design), Flip Ultra, Flip Video, Flip Video (Design), Instant Broadband, and Welcome to the Human Network are trademarks; Changing the Way We Work, Live, Play, and Learn, Cisco Capital, Cisco Capital (Design), Cisco, Finonced (Stylized), Cisco Store, Flip Gift Card, and One Million Acts of Green are service marks; and Access Registrar, Aironet, AllTouch, AsyncOS, Bringing the Meeting To You, Catalyst, CCDA, CCDP, CCIE, CCIP, CCNA, CCNP, CCSc, the Cisco Certified Internetwork Expert Iogo, Cisco IOS, Cisco Lumin, Cisco Nexus, Cisco Press, Cisco Systems, Cisco Systems Capital, the Cisco Systems logo, Cisco Unity, Collaboration Without Limitation, Continuum, EtherFast, EtherSwitch, Event Center, Explorer, Follow Me Browsing, GainMaker, LiYNX, IOS, iPhone, IronPort, the IronPort logo, Laser Link, LightStream, Linksys, MeetingPlace, MeetingPlace Chime Sound, MGX, Networkers, Networking Academy, PCNow, PIX, PowerKY, PowerPanels, PowerTV (Design), PowerVu, Prisma, ProConnect, ROSA, SenderBase, SMARTnet, Spectrum Expert, StackWise, WebEx, and the WebEx logo are registered trademarks of Cisco and/or its affiliates in the United States and certain other countries.

All other trademarks mentioned in this document or website are the property of their respective owners. The use of the word partner does not imply a partnership relationship between Cisco and any other company. (1002R)

Printed in USA