
Overview



- 1. Function: Performs the function set in the OSD menu (OSD Control > Function Control).
- 2. Input: Selects the video input (DVI-1, DVI-2, HDMI, DisplayPort, Component, S-Video, or Composite).
- 3. Plus: Navigates forward through the OSD menu and increases 6. Power LED: Green = Fully powered. adjustment levels.
- 4. Minus: Navigates backward through the OSD menu and decreases adjustment levels; when the OSD menu is inactive, activates the auto-adjustment feature to optimize the screen
- 5. Menu/Select: Opens, selects or exits the OSD menu.
  - Amber = Sleep mode. Flashing Amber = Sleep Timer mode.

#### Model

GV546A4



#### Technical Specifications

**Panel** IPS 24-in (60.96-cm) wide-aspect screen Type 24 in (60.96 cm) wide-aspect screen Viewable Image Area

Screen Opening

(diagonal)

20.54 x 12.80 in (52.16 x 32.52 cm)

 $(W \times H)$ 

Panel Type **IPS** Aspect Ratio 16:10

178 degrees (to CR of 10:1 min.) Viewing Angle (typical)

Maximum White Luminance 1

 $250 \text{ cd/m}^2 \text{ (typ.)}$ 

Minimum White

Luminance

 $40 \text{ cd/m}^2 \text{ (typ.)}$ 

**Black Luminance** 0.05 cd/m<sup>2</sup> (typ. black level at minimum white level)

1000:1 Contrast Ratio (typical)<sup>1</sup>

Response Rate (typical)<sup>1,2</sup> 12 ms (rise+fall, full black-to-white-to-black); 6 ms (gray to gray)

Pixel Pitch 0.270 mm Backlight Life (to half 50K hours

brightness)

**Backlight Type** RGB LEDs

Gamma/Tone Response Programmable from "gamma" value of 1.0 to 3.0.

Colour Gamut Native gamut approx. 133% NTSC (in CIE 1976 u'v' space)

Adobe RGB Coverage 100% sRGB Coverage 100%

**Display Colours** Over 1 billion colours in native mode Lookup Table 12 bits per entry, 1024 entries per table.

Internal Processing Min. 10 bits/colour throughout video processing pipeline.

Bezel Width 0.71 in (1.8 cm)

On Screen Display (OSD) Buttons or Switches

& Controls

Function Select, Input Select/Exit OSD, Plus (+), Minus (-), Menu/Select,

Power

**OSD** Languages **OSD Functions** (partial

list)

Chinese (simplified), Dutch, English, Spanish, French, Italian, Japanese Colour Space, Brightness, Colour Temp, Reset to Factory Cal., Reset to Last, Black Level, Overdrive, Custom Scaling, Crop (L-C-R), PIP Control,

Auto Adjust, H Position, V Position, Clock, Clock Phase, Hue, Saturation,

Language, Intuitive OSD supporting key features of monitor

Signal Interface/ 24 - 80 kHz Horizontal Frequency **Performance** 

Vertical Frequency 47 – 61 Hz. No internal frame rate conversion at 48, 50, and 59.94/60 Hz

Native Resolution 1920 x 1200 pixels

Preset Graphic Timina 640 x 480 @ 60 Hz and 75 Hz

Modes (non-interlaced) 720 x 400 @ 70 Hz (Per VESA DMT or CVT standards unless otherwise noted)

800 x 600 @ 60 Hz

1024 x 768 @ 60 Hz 1152 x 720 @ 60 Hz



Technical Specifications

1280 x 768 @ 60 Hz 1280 x 900 @ 60 Hz 1280 x 1024 @ 60 Hz 1600 x 1000 @ 60 Hz 1600 x 1200 @ 60 Hz

1680 x 1050 @ 60 Hz 1920 x 1080 @ 60 Hz

1920 x 1200 @ 24 Hz; 48 Hz, and @ 60 Hz (CVT and CVT-R timings)

2048 x 1080 @ 48 Hz and 60 Hz 2048 x 1200 @ 48 Hz and 60 Hz

SDTV/HDTV Timing unless otherwise noted)

720 x 480 @ 60 Hz (interlaced) Modes (per CEA standards 720 x 480 @ 60 Hz (progressive) 720 x 576 @ 50 Hz (interlaced)

720 x 576 @ 50 Hz (progressive) 1280 x 720 @ 50 Hz (progressive) 1280 x 720 @ 60 Hz (progressive) 1920 x 1080 @ 50 Hz (interlaced) 1920 x 1080 @ 60 Hz (interlaced) 1920 x 1080 @ 50 Hz (progressive) 1920 x 1080 @ 60 Hz (progressive)

Maximum Pixel Clock

Speed

200 MHz on DVI-I (analog), HDMI, and DisplayPort inputs; 165 MHz max

on DVI-I digital inputs.

User Programmable

**Timing Modes** 

20 additional user-programmable timings may be stored.

Colour Space Presets

7 colour space presets; 1 user-programmable plus six factory programmed:

sRGB, Rec. 709, Rec. 601, Adobe® RGB, DCI-P3 emulation (97%), full

gamut<sup>3</sup>

Yes

Anti-Glare Anti-Static Default Colour **Temperature** 

Yes 6500K

Video and Other Inputs

Video Inputs Provided

DVI-I (2), DisplayPort 1.1, and HDMI 1.3 with HDCP support; Component

(YPbPr), S-Video, Composite

Self Powered USB 2.0

Hub

1 upstream, 4 downstream USB 2.0 ports.

Analog Input Signal Std. VESA VSIS (0.7V black-to-white, nom.) on DVI-I inputs.

Analog Input Impedance 75 ohms, all analog inputs

Sync Input TTL (analog input section of DVI-I inputs)

Cables 1 VGA to DVI-I, 1 DVI-D to DVI-ID 1 DisplayPort, 1 HDMI, 1 USB

Video Cable Length 6.6 ft (2.0 m) (all) AC Line Voltage 100 - 240 VAC

Frequency 50/60 Hz



Power

#### Technical Specifications

Typical Power 42 W (120 VAC, no USB devices connected, and sRGB Colour Space

Consumption preset).

Maximum 90 W

**Power Saving** 10 W in "sleep" mode; 3W in "off" mode

Power Cable Length 6.2 ft (1.9 m)

Mechanical Dimensions (H x W x D) Unpacked 16.7 to 20.67 x 22.24 x 10 in

(42.5 to 52.5 x 56.5 x 25.4 cm)

**Unpacked w/o stand** 14.76 x 22.24 x 3.86 in (37.5 x 56.5 x 9.8 cm)

(head only)

**Packaged** 18.43 x 26.85 x 14.6 in (46.8 x 68.2 x 37.1 cm)

Weight Unpacked 27.5 lb (12.5 kg)

Unpacked w/o stand 18.7 lb (8.5 kg)

(head only)

Packaged 33 lbs (15 kg)

Pivot Rotation Yes, 90 degrees

**Options** Optional glare-reduction hood available.

Environmental Temperature – Operating 41° to 95° F (5 to 35° C)

**Temperature** –  $-4^{\circ}$  to  $140^{\circ}$  F (-20 to  $+60^{\circ}$  C)

Non-operating

Humidity – Operating 20% to 80%, non-condensing

Humidity – 5% to 95% (38.7 deg. C max. wet-bulb temperature)

Non-operating

Altitude – Operating 0 to 12,000 ft (3650 m)

Altitude – 0 to 40,000 ft (12,000 m)

Non-operating

Other Accessories Included 1 VGA to DVI-I, 1 DVI-D to DVI-D, 1 DisplayPort, 1 HDMI, 1 USB, 1 Power

cable, Software and documentation CD that includes HP Display Assistant

software, monitor driver, software, and product documentation

Software HP Display Assistant is a software utility that allows monitor

adjustment, colour calibration, and security/asset management using the Display Data Channel Command Interface (DDC/CI) protocol of the

connected desktop PC.

HP Display LiteSaver feature allows you to schedule Sleep mode at preset times to help protect the monitor against image retention, drastically lower power consumption and energy costs, and extend the lifespan of the

monitor.

User Guide Languages English, Arabic, Bahasa Indonesian, S. Chinese, T. Chinese, Czech, Danish,

Dutch, Finnish, French, German, Greek, Korean, Italian, Japanese, Norwegian, Polish, Brazilian Portuguese, Russian, Slovenian, LA Spanish,

Swedish, Turkish



#### Technical Specifications

Warranty Languages	English, French, Spanish, Brazilian Portuguese, Danish, Duto	ch, Finnish,
		,,

German, Italian, Norwegian, Swedish, Turkish, Bahasa, Korean, S. Chinese,

and T Chinese.

Colour Carbonite/silver

**VESA External Mounting** Yes (Standard 4 hole pattern, 100 mm)

Security Lock-Ready Yes

**Environmental Data Eco-Label Certifications** This product has received or is in the process of being certified to the following approvals and may be labeled with one or more of these marks: and Declarations

IT ECO declaration

**Energy Consumption** (in accordance with **ENERGY STAR®** test method)

Sleep

Off

AC Input Voltage at 100 AC Input Voltage at 115 AC Input Voltage at 230 VAC +/- 5 VAC, 50 Hz VAC +/- 5 VAC, 60 Hz VAC +/- 5 VAC, 50 Hz +/-3 Hz +/-3 Hz +/-3 Hz

65 watts 65 watts Normal Operation 65 watts 1.4 watts 2.2 watts 1.3 watts Sleep Off 1.3 watts 2.2 watts 1.2 watts

Heat Dissipation\* AC Input Voltage at 100 AC Input Voltage at 115 AC Input Voltage at 230

VAC +/- 5 VAC, 50 Hz VAC +/- 5 VAC, 60 Hz VAC +/- 5 VAC, 50 Hz

+/-3 Hz +/-3 Hz +/-3 Hz Normal Operation 222 BTU/hr 222 BTU/hr 222 BTU/hr 5 BTU/hr 8 BTU/hr 4 BTU/hr 4 BTU/hr 8 BTU/hr 8 BTU/hr

Longevity and Upgrading Upgradeability features contained in the product include:

1 upstream, 4 downstream USB 2.0 ports.

The monitor meets the ergonomic requirement of EN-ISO 13406-2 for flat Ergonomics

panel displays.

Additional Information This product is in compliance with the Restrictions of Hazardous Substances

(RoHS) Directive, 2002/95/EC.

This HP product is designed to comply with the Waste Electrical and

Electronic Equipment (WEEE) Directive, 2002/96/EC.

This product is in compliance with California Proposition 65 (State of California; Safe Drinking Water and Toxic Enforcement Act of 1986).

This product is in compliance with the IEEE 1680 (EPEAT) standard at the Silver level, see www.epeat.net.

Plastics parts weighing over 25 grams used in the product are marked per ISO 11469 and ISO1043.

Display meets the requirement for low frequency electromagnetic fields per TCO and prEN50279 A/B/C.

<sup>\*</sup> Heat dissipation is calculated based on the measured watts, assuming the service level is attained for one hour.

#### Technical Specifications

This product contains 0% recycled materials (by wt.)

This product is 94.0% recyclable when properly disposed of at end of life.

Packaging Materials External:

- Polyethylene 46.6 g
- Plasttic/aluminum 80.4 a
- Corrugated carton 1878.2 g

#### Internal

• EPS (Expanded Polystyrene) – 632.4 g

#### Material Usage

This product does not contain any of the following substances in excess of regulatory limits (refer to the HP General Specification for the Environment at www.hp.com/hpinfo/globalcitizenship/environment/supplychain/gen specifications.html

- Asbestos
- Certain Azo Colorants
- Certain Brominated Flame Retardants may not be used as flame retardants in plastics
- Cadmium
- Chlorinated Hydrocarbons
- Chlorinated Paraffins
- Formaldehyde
- Halogenated Diphenyl Methanes
- Lead carbonates and sulfates
- Lead and Lead compounds
- Mercuric Oxide Batteries
- Nickel finishes must not be used on the external surface designed to be frequently handled or carried by the user.
- Ozone Depleting Substances
- Polybrominated Biphenyls (PBBs)
- Polybrominated Biphenyl Ethers (PBBEs)
- Polybrominated Biphenyl Oxides (PBBOs)
- Polychlorinated Biphenyl (PCB)
- Polychlorinated Terphenyls (PCT)
- Polyvinyl Chloride (PVC) except for wires and cables, and certain retail packaging has been voluntarily removed from most applications.
- Radioactive Substances
- Tributyl Tin (TBT), Triphenyl Tin (TPT), Tributyl Tin Oxide (TBTO)

#### **Packaging**

HP follows these guidelines to decrease the environmental impact of product packaging:

- Eliminate the use of heavy metals such as lead, chromium, mercury and cadmium in packaging materials.
- Eliminate the use of ozone-depleting substances (ODS) in packaging materials.
- Design packaging materials for ease of disassembly.



#### Technical Specifications

- Maximize the use of post-consumer recycled content materials in packaging materials.
- Use readily recyclable packaging materials such as paper and corrugated materials.
- Reduce size and weight of packages to improve transportation fuel efficiency.
- Plastic packaging materials are marked according to ISO 11469 and DIN 6120 standards.

#### End-of-life Management and Recycling

Hewlett-Packard offers end-of-life HP product return and recycling programs in many geographic areas. To recycle your product, please go to: www.hp.com/recycle or contact your nearest HP sales office. Products returned to HP will be recycled, recovered or disposed of in a responsible manner.

#### Hewlett-Packard Corporate Environmental Information

For more information about HP's commitment to the environment: Global Citizenship Report

www.hp.com/hpinfo/globalcitizenship/gcreport/index.html

Eco-label certifications

www.hp.com/hpinfo/alobalcitizenship/environmentproductdesign/

ecolabels.html

ISO 14001 certificates:

www.hp.com/hpinfo/globalcitizenship/environment/operations/ envmanagement.html

#### **Options**

### number NQ576AA

HP LCD Speaker Bar-Part Powered directly by the monitor or PC, the Speaker Bar seamlessly attaches to the monitor's lower bezel to bring full audio support to the monitor. Features include dual speakers with full sound range and an external jack for headphones. Sold separately. For more information, refer to the HP LCD Speaker Bar QuickSpec.

**HP USB Graphics** Adapter-Part number NL571AA

Enables connection of up to six simultaneous displays to help you boost productivity and multi-task across several open applications. Use one Adapter to bridge between a notebook or desktop PC and second monitor or use multiple Adapters to connect several displays to each other.

**HP Business PC Security** Lock Kit-Part number PV606AA

Attaches to the rear of the PC with a six-foot steel cable that can be used to secure a PC or peripherals such as mice, keyboards, monitors or USB security devices to protect them against unauthorized removal by physically connecting the system to an anchor point.

**HP DreamColor** Advanced Profiling Solution-Part number KZ300AA

LCD monitor option designed for those professional users who require the precision colour accuracy in their work output; quickly and accurately allows the user to calibrate his monitor front of screen setting to prevent any drift of critical monitor colour or whitepoint settings.

HP LCD-Hood Kit-Part number KZ301AA

Monitor option designed for critical use applications where shielding from contrasting open back light sources are required; enables an improved visible monitor resolution by providing a darkened fore space from which to view the monitor's panel.

#### Certification and Compliance

TCO'99, ISO 13406-2 VDT Guidelines Approval, CISPR Requirements, VCCI Approvals, MIC (Korean) Requirements, CSA, Australian ACA Approval, "GS" Mark, TUV Approvals, CE Marking, FCC Approval, Microsoft® Windows® Certification (Microsoft® Windows® 98, Microsoft Windows 2000, Microsoft Windows XP, and Windows Vista® Premium)

#### Compatibility

Compatible with platforms using the VESA standard video modes. Recommended for use with HP products.



#### Technical Specifications

#### Service and Warranty

Three years parts, labour, and on-site service. 24-hour, 90-day, toll-free technical support. Replacement options may include second business day on-site service, or next business day direct replacement, at HP's sole discretion. With direct replacement, HP will ship a replacement display product directly to you. Using the prepaid shipping labels provided, return your failed display to HP in the same packaging as the replacement. Certain restrictions and exclusions apply. For details see your product warranty or contact HP Customer Support.



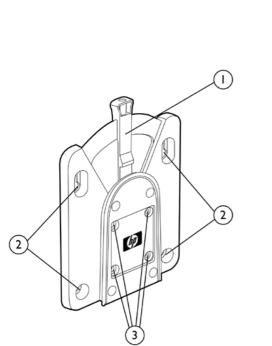
<sup>&</sup>lt;sup>1</sup> All performance specifications represent the typical specifications provided by HP's component manufacturers; actual performance may vary either higher or lower.

<sup>&</sup>lt;sup>2</sup> OSD OverDrive (in the Image Control menu) control set to Enabled.

<sup>&</sup>lt;sup>3</sup> Programming colour space presets requires use of optional calibration accessory and software

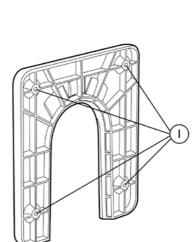
<sup>&</sup>lt;sup>4</sup> HP Care Pack Services extend service contracts beyond the standard warranties. Service starts from date of hardware purchase. To choose the right level of service for your HP product, use the HP Care Pack Services Lookup Tool at www.hp.com/go/lookuptool. Additional HP Care Pack Services information by product is available at www.hp.com/hps/carepack. Service levels and response times for HP Care Packs may vary depending on your geographic location.

Overview - HP LCD Monitor Quick Release





- 2. Four 100 mm VESA mount screw holes
- 3. Mounting holes for attachment to back of monitor stands







2. Locking pin hole on release/locking arm

#### Introduction

The HP Quick Release, which ships standard with the HP DreamColor LP2480zx Professional Display, is an easy to use, 100 mm VESA-compliant, flat panel monitor mounting solution that allows you to quickly and securely attach a flat panel monitor to a variety of stands, brackets, arms or wall mounts. HP Quick Release can also be used for mounting any combination of devices that are compatible with the 100 mm VESA Flat Display Mounting Interface Standard. The failsafe "Sure-Lock" mechanism snaps the monitor (or mounted device) securely in place, and can be further secured with a theft-deterrent security screw.

### Uniquely flexible product configurations

HP Quick Release enables uniquely flexible product configuration alternatives in a variety of settings, such as:

- Storefronts/kiosks: Mount flat panel monitors for easy viewing and add touchscreens for interactivity.
- Trade shows: Securely mount LCD TVs or monitors in common areas and quickly remove them for safekeeping at the end of the day.
- Front office environments: Minimize desk space requirements with wall or swing-arm mounting of monitors in reception areas.
- Training labs: Mount a monitor directly on a 100 mm VESA-compatible PC or an HP Thin Client for all-in-one convenience.
- Medical/institutional settings: Securely mount monitors in nursing stations and public areas.
- Conference rooms: Mount projectors (with 100 mm VESA-compliant pre-drilled holes) on ceilings, and monitors on walls or tables.



#### Technical Specifications - HP LCD Monitor Quick Release

Mechanical 7.8 x 6.25 x 1.5 in Dimensions  $(H \times W \times D)$ Packaged

(19.8 x 15.9 x 3.8 cm)

Unpackaged 6.3 x 5.2 x 0.65 in

(16 x 13.2 x 1.65 cm)

Weight **Packaged** 1.1 lb (0.49 kg)

> Unpackaged 0.82 lb (0.37 kg)

Additional components

Eight 10 mm mounting screws (for attachment to VESA compliant monitor mounts)

• Eight 15.5 mm mounting screws (for attachment to HP Thin Client products)

Four 20 mm mounting screws (for attachment to back of select HP flat panel monitor stands)

• One Quick Release "locking" screw

Colour Notes

#### Carbonite

1. No HP monitors allow positioning of a thin client product between a monitor screen and its stand.

- 2. The Quick Release device is not to be used between a monitor screen and its stand unless provided that way from the factory.
- Under no circumstances is the Quick Release device intended to be used in an orientation where the Release/Lock lever is oriented downward.

Supported weight capacity The HP Quick Release has been designed to support a maximum of up to 24 lbs (10.9 kg) depending upon the mounting configuration used. Please note this is a total weight limit for all devices mounted, i.e. the combined weight of the monitor and a second device such as an HP Thin Client cannot exceed 24 pounds. Because mounting surfaces vary widely and the final mounting method and configuration may vary, mounting fasteners are not supplied (other than the VESA-compliant screws). HP recommends that you consult with a qualified engineering, architectural or construction professional to determine the appropriate type and quantity of mounting fasteners required for your application and to ensure that your mounting solution is properly installed to support applied loads.

© Copyright 2009 Hewlett-Packard Development Company, L.P.

Microsoft, Windows, and Windows Vista are trademarks of the Microsoft group of companies. Adobe and Adobe RGB are trademarks of Adobe Systems Incorporated.

The information contained herein is subject to change without notice. The only warranties for HP products and services are set forth in the express warranty statements accompanying such products and services. Nothing herein should be construed as constituting an additional warranty. HP shall not be liable for technical or editorial errors or omissions contained herein.

